RECEIVED

2:15 pm, Dec 03, 2007

Alameda County Environmental Health

Stockton, CA 95203 Phone 209-466-6927 Fax 209-466-1204 www.cctrailroad.com Richard Grigsbay Manager Operations & Administration Manager Track and Equipment

Alameda Belt Line Railway Company

2201 West Washington Street # 12

David Buccolo General Manager

November 30, 2007

Mr. Jerry Wickham Hazardous Materials Specialist Alameda County Health Agency 1131 Harbor Bay Parkway Alameda, California 94502

Re: Limited Site Investigation Work Plan California Central Traction Company / Oakland Terminal Railway Alameda Belt Line, 1925 Sherman Street, Alameda, CA 94501 SLIC Case RO0002487 and Geotracker Global ID T06019761967

Dear Mr. Wickham:

I declare under penalty of perjury that to the best of my knowledge the information and/or recommendations contained in the attached report is/are true and correct.

If you have any questions or need additional information, please contact me at (209) 466-6927.

Sincerely,

an edd

Dave Buccolo General Manager Central California Traction Company

Attachment

SAFETY PAYS USE IT EVERY DAY



1590 Solano Way #A Concord, CA 94520

925.688.1200 PHONE 925.688.0388 FAX

www.TRCsolutions.com

November 30, 2007

TRC Project No. 151792

Mr. Jerry Wickham Hazardous Materials Specialist Alameda County Health Care Services 1131 Harbor Bay Parkway Alameda, California 94502-6577

RE: Limited Site Investigation Work Plan California Central Traction Company / Oakland Terminal Railway Alameda Belt Line, 1925 Sherman Street, Alameda, CA 94501 SLIC Case RO0002487 and GeoTracker Global ID T06019761967

Dear Mr. Wickham:

On behalf of Alameda Belt Line (ABL), TRC submits this *Limited Site Investigation Work Plan* in response to comments made by the Alameda County Health Care Services (ACHCS) in a letter on May 1, 2007 concerning the Chemical Spill Clean Up Report submitted by CLS Environmental Services, Inc. (CLS) on April 7, 2007, a subsequent letter on September 4, 2007, and Notice of Violation issued by the ACHCS on October 30, 2007. The site is a former rail yard and is currently an open lot with one building (the Yard House) present near the eastern boundary located at 1925 Sherman Street in Alameda, California (Figures 1 and 2).

The ACHCS has requested further investigation of the property to better characterize the extent of soil and groundwater impacts, presumably based on the results of the March 1999 Phase II Environmental Site Assessment (ESA) completed by URS Greiner Woodward-Clyde (URSGWC) and the April 7, 2007 Chemical Spill Cleanup Report submitted by CLS. These historical investigations and data are discussed below:

- (1) During the February 1999 Phase II investigation, analysis of soil samples collected in the vicinity of the former above ground storage tank (AST) and maintenance building contained elevated concentrations of total petroleum hydrocarbons as diesel (TPH-d) (maximum concentration of 38 mg/kg in sample ABL-SB-10-01) and TPH as motor oil (TPH-mo) (maximum concentration of 280 mg/kg in sample ABL-SB-11-01) (Table 2-1, Appendix A). A groundwater grab sample collected from boring B-10 contained an elevated concentration of TPH-d (3.7 milligrams per liter (mg/l), Table 2-2, Appendix A).
- (2) During the October 2006 Chemical Spill Cleanup, approximately 90 tons of soil was excavated in the northeastern portion of the property. A total of five confirmation soil samples were collected from the excavation from the side walls and floor.

Lead was detected above 150 milligrams per kilogram (mg/kg) in two of the soil samples (169 mg/kg in the north wall sample PS-3 and 190 mg/kg in the east wall sample PS-4, Table 1, Appendix A) (CLS 2007).

Therefore, TRC is submitting this Limited Site Investigation Work Plan to further investigate areas of concern referenced in the two above-mentioned reports, specifically to delineate current hydrocarbon and lead impacts at the site at locations where these contaminants were historically detected in site soils and groundwater.

1.0 PROJECT OBJECTIVES AND SCOPE OF WORK

The objectives of this work plan are to:

- (1) Propose the appropriate field activities to delineate the extent of lead in shallow site soils in the vicinity of the October 2006 chemical spill cleanup (excavation) and the coincident sample SS-1 collected during the February 1999 Phase II ESA.
- (2) Propose the appropriate field activities to delineate the extent of hydrocarbons in site soils and shallow groundwater in the vicinity of the maintenance building and the former location of the above ground storage tanks, as identified during the February 1999 Phase II ESA.

The scope of work for this assessment includes the following:

- Advancement of six (6) exploratory borings to assess the lateral distribution of hydrocarbons in soil and groundwater in the vicinity of the former above ground storage tanks and maintenance pits.
- Collection of soil samples from locations in the vicinity of the October 2006 chemical spill cleanup (excavation) and soil and grab groundwater samples from the exploratory borings in the vicinity of the former above ground storage tanks and maintenance pits for analysis at a state-certified laboratory.
- Preparation of a final technical report documenting soil boring and sampling activities, laboratory results, waste characterization, and disposal.

2.0 SITE DESCRIPTION

The subject property is located at 1925 Sherman Street, in an commercial/industrial zoned area of Alameda, California (Figure 1 and 2). The site, currently owned by ABL, is a non-paved, somewhat rectangular 22-acre lot historically operated as a rail yard and maintenance facility by the ABL. The site formerly had a maintenance building that consisted of two concrete maintenance pits and one above ground fuel tank.

The site currently contains the concrete foundations from the maintenance building and the above ground fuel tanks located near the western property boundary, and one remaining building (Yard House), located near the eastern property boundary. The site is bounded to the north by a commercial office complex, to the east by Sherman Street, to the south by residential properties, and to the west by Constitution Way.



2.1 Regional Geologic Setting

The subject property is situated at an elevation of 10 above feet mean sea level (MSL). The office complex to the north of the site was raised by filling when it was developed causing the surface drainage of the site to be directly towards the west. The nearest body of water is the Encinal Basin, located about 800 feet northeast, and is a part of the Oakland Estuary.

2.2 Site Geologic Subsurface Conditions

The subject property is underlain by sandy clay varying from 1 to 6 feet below grade (fbg). Below this is silty sand and sand to the total depth explored of 18 fbg throughout the northern portion of the site. In the southern part of the site there is a clay layer below the silty sand layer beginning between 8 and 11 fbg and continuing to the total depth explored of 12 fbg (URSGWC, 1999). Depth to groundwater was observed between 1 fbg and 3.5 fbg in the temporary casings installed in each of the borings during the February 1999 investigation.

3.0 SITE BACKGROUND

February 23, 1976: The 20,000 gallon AST, pump house and oil unloading fixtures were sold to All Cal Marketing located at 520 Boden Way, Oakland, California. Other documents state that the AST had been empty for two years at the time of sale. All Cal Marketing is identified as a potato processor and presumably purchased the AST for its own use.

September 14, 1979: The railroad maintenance building was destroyed in an arson suspected fire.

January and February 1999: URSGWC completed a Phase I ESA of the site for Sun Country Partners, LLC.

February 16, 1999: URSGWC completed a Phase II Investigation of the site for Sun Country Partners, LLC. A total of 29 soil samples and 12 grab groundwater samples were collected from 12 soil borings and 5 shallow soil sample locations. Lead was reported in at an elevated concentration in one soil sample (SS-1) at a concentration of 380 mg/kg and TPH-d was reported at an elevated concentration in one grab groundwater sample (B-10) at a concentration of 3.7 mg/l (URSGWC 1999).

October 19, 2006: CLS responded to a spill near the northeastern portion of the site. Approximately 100 gallons of waste and hydraulic oil were spilled from two 55-gallon drums that were discarded onsite by an unknown source. CLS excavated approximately 90 tons of soil and collected confirmation soil samples as directed by ACHCS. Lead was detected at slightly elevated concentrations in two of the five soil samples collected at a concentration of 169 mg/kg (PS-3) and 190 mg/kg (PS-4) (CLS 2007).

4.0 SITE ASSESSMENT ACTIVITIES

Based on a review of data collected at the site, TRC proposes to collect four (4) surface soil samples and advance six (6) exploratory borings for the purpose of collecting soil and grab groundwater samples (Figure 3 and 4) to further assess the extent of lead-impacted soils and hydrocarbonimpacted soils and groundwater.



4.1 Pre-Field Activities

Prior to commencing soil boring activities, drilling permits will be acquired from Alameda County Public Works. Underground Service Alert (USA) will be notified at least two days prior to field activities to mark underground utilities at the proposed boring locations and around the property boundaries. In addition, a private utility locator will be contracted to confirm the absence of buried utilities at each proposed boring/well location. Prior to advancing each boring, a pilot hole will be cleared with an air knife to approximately 5 fbg to verify the absence of buried utilities.

A site and job specific health and safety plan that promotes personnel safety and preparedness during the planned activities will be developed prior to mobilization and a copy will be available onsite during the field activities. On the morning of the day that the field activities are to commence, a "tailgate" meeting will be conducted with all exclusion zone workers to discuss the health and safety issues and concerns related to the specific work.

4.2 Soil and Groundwater Sampling

4.2.1 Surface Soil Sampling

Surface soil samples will be collected to determine the extent of lead impacted soil in the vicinity of sample SS-1 (URSGWC, 1999) and the October 2006 chemical spill excavation. The samples will be collected at four locations surrounding the extent of the October 2006 excavation, as shown on Figure 3. The proposed locations may be adjusted based on the location of buried utilities.

Collected soil samples will be analyzed for lead by EPA method 6010, on a standard turnaround time. All laboratory analyses will be performed by a state-certified laboratory. Chain of custody protocol will be followed for all samples selected for analysis, providing a continuous record of sample possession prior to analysis.

4.2.2 Soil Borings

Soil borings will be installed in the vicinity of the maintenance pits and former location of the ASTs to determine the extent of impacted soil that remains in place. In addition, grab groundwater samples will be collected from the borings to determine the if significant hydrocarbons impacts to shallow groundwater are present in those areas.

The borings will be advanced at approximately the four locations shown on Figure 4. The proposed locations may be adjusted based on the location of buried utilities and overhead power lines. During the advancement of the borings, soil samples will be collected continuously to the total depth of each boring. Samples will be collected for soil description in accordance with the Unified Soil Classification System (ASTM D-2487), and field hydrocarbon vapor testing will be carried out using a hand-held photo-ionization detector (PID). A minimum of two soil samples will be collected from each boring and submitted to a laboratory for analysis. Each boring will be completed to a depth sufficient to obtain a representative grab groundwater sample.

Collected soil and grab groundwater samples will be analyzed for TPH-d and TPH-mo by EPA method 8015M, TPH as gasoline (TPH-g), benzene, toluene, ethyl benzene, and total xylenes (BTEX), and fuel oxygenates, including methyl tertiary butyl ether (MTBE) and ethanol by EPA Method 8260B, on a standard turnaround time.



All laboratory analyses will be performed by a state-certified laboratory. Chain of custody protocol will be followed for all samples selected for analysis, providing a continuous record of sample possession prior to analysis.

After sampling is completed, all borings will be sealed with neat cement grout. A tremie pipe will be used to place the grout from the bottom of the boring to grade in one pour.

4.3 Waste Disposal

Soil cuttings and water generated during site assessment activities will be temporarily stored onsite in Department of Transportation (DOT)-approved 55-gallon drums pending disposal to an approved disposal/recycling facility. Waste manifests will be prepared for proper transport and disposal of the waste.

4.4 Site Investigation Report

Upon completion of the site investigation activities, a final report will be prepared which will include boring logs, laboratory analytical results, findings, and conclusions. The report will be submitted to the ACHCS.

5.0 WORK SCHEDULE

Planned activities will be performed according to the following estimated completion schedule:

- Agency approval of work plan.
- Conduct soil investigation within six weeks of receipt of the agency approval.
- Submit technical report within six weeks of obtaining soil analytical results from the laboratory.

6.0 REFERENCES

CLS Environmental Services, Inc., *Report of Emergency Response and Remedial Action*, Oil Spill 1925 Sherman Way, Alameda, CA. April 7, 2007.

URS Greiner Woodward Clyde. *Phase II Environmental Assessment*, 22-Acre Former Alameda Belt Line Rail Yard, Alameda, California. March 9, 1999.

If you have any questions regarding this work plan, please call Keith Woodburne at (925) 688-2488.

Sincerely,

Krishi Kort

Rachelle Dunn Senior Staff Geologist

Keith Woodburne, P.G. Senior Project Manager





ATTACHMENTS:

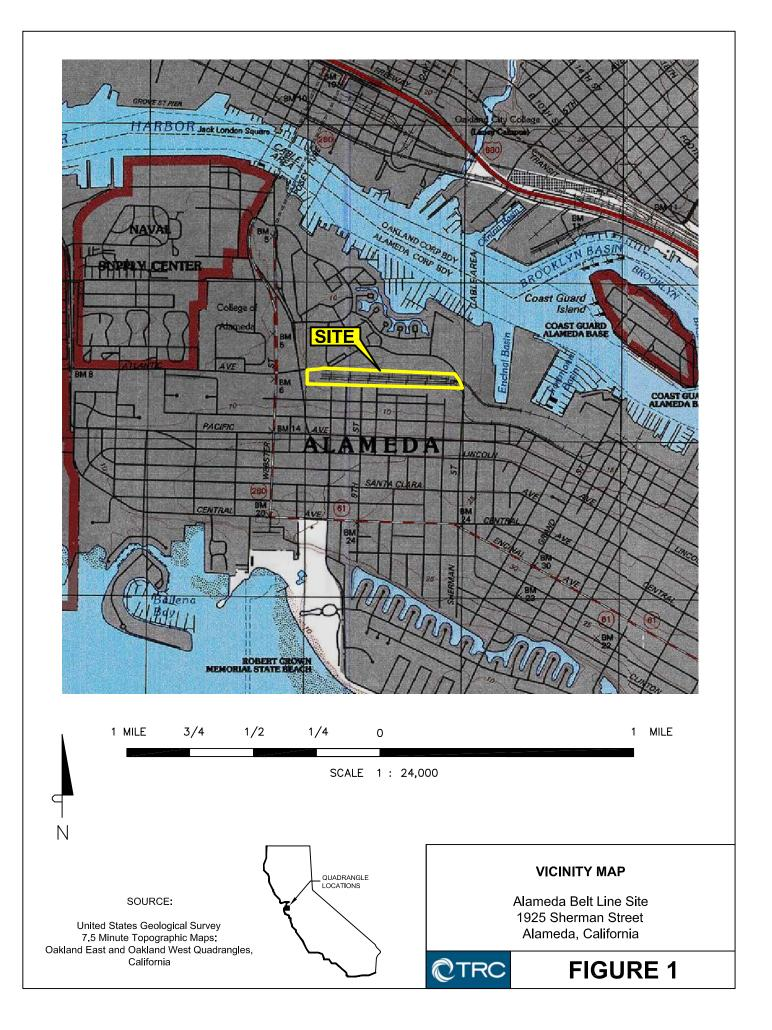
Figure 1:	Vicinity Map Site Plan
Figure 2: Figure 3:	Proposed Soil Sample Locations in the Vicinity of the 2006 Remedial Activities
Figure 4:	Proposed Borings in the Vicinity of the Maintenance Building
11	Historical Tables Health and Safety Plan

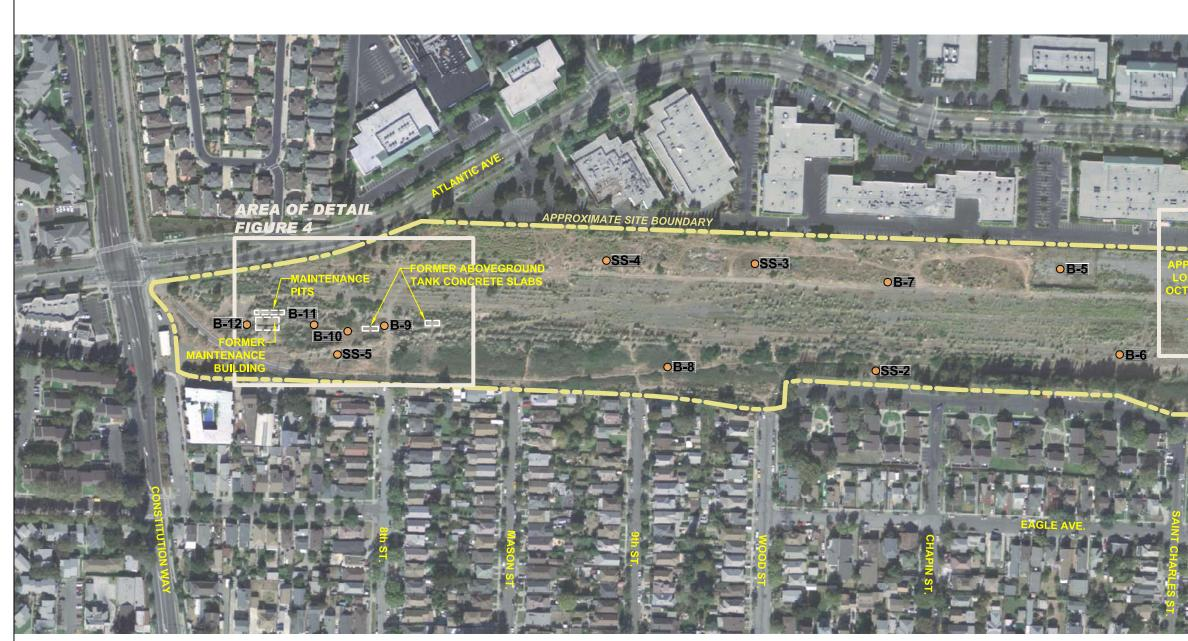
cc: Donna Drogos, Supervising Hazardous Materials Specialist, ACEH Dave Buccolo, General Manager, Central California Traction Company Bill Bitting, ABL Legal Counsel Matt Graham, BNSF Environmental Manager Russell Light, BNSF Legal Counsel Mike Grant, UPRR Environmental Manager Bob Blysma, UPRR Legal Counsel Christine Smith UPRR Legal Counsel Peter Lee BNSF Legal Counsel Alyce Sandbach, Consumer and Environmental Protection Division Dale Lillard, City of Alameda Teresa Highsmith, City Attorney Cherie McCaulou, San Francisco Regional Water Quality Control Board



FIGURES







LEGEND

Approximate soil sample location (URSGWC, 1999)

0





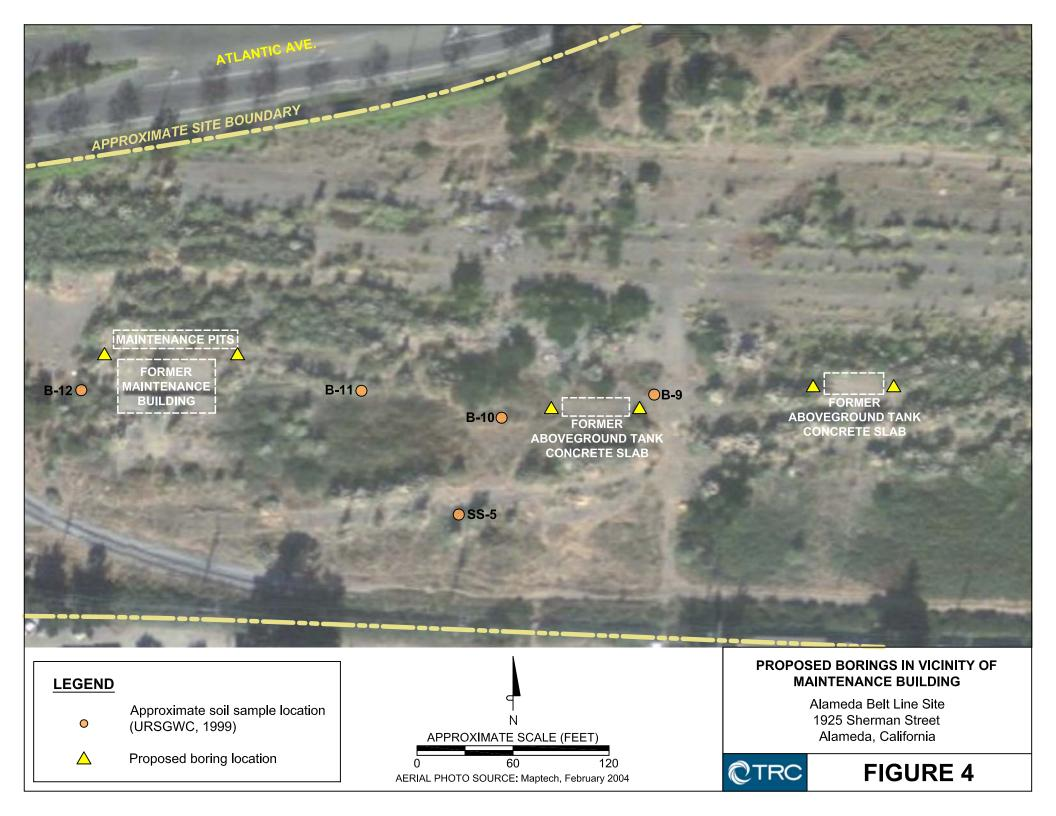
LEGEND	
Approximate soil sample loca (URSGWC, 1999)	N
Proposed soil sample locatio	n 0 60 120 AERIAL PHOTO SOURCE: Maptech, February 2004

PROPOSED SOIL SAMPLE LOCATIONS IN VICINITY OF 2006 REMEDIAL ACTIVITIES

Alameda Belt Line Site 1925 Sherman Street Alameda, California

©TRC





APPENDIX A

HISTORICAL TABLES



Tables from **PHASE II ENVIRONMENTAL SITE ASSESSMENT 22-Acre Former Alameda Belt Line Rail Yard Alameda, California** *by* **URS Greiner Woodward Clyde March 1999**



Г	1			1							-				1.1.1.1.1.1.1	1	1.1.1.1.1.1.1	2 Jok	12.27	S & U	UNC	A All					L			
Sample ID	ABL-DC01 (Soil Cuttings)	ABL-SS-1-0-1	ABL-SS-2-0-1	ABL-SS-3-0-1	ABL-SS-4-0-1	ABL-SS-5-0-1	ABL-SB-1-0-1	ABL-SB-1-2-3	ABL-SB-2-0-1	ABL-SB-2-2-3	ABL-SB-3-0-1	ABL-SB-3-2-3	ABL-SB-4-0-1	ABL-SB-4-2-3	ABL-SB-5-0-1	ABL-SB-5-2-3	ABL-SB-6-0-1	ABL-SB-6-2-3	ABL-SB-7-0-1	ABL-SB-7-2-3	ABL-SB-8-0-1	ABL-SB-8-2-3	ABL-SB-9-0-1	ABL-SB-9-2-3	ABL-SB-10-0-1	ABL-SB-10-2-3	ABL-SB-11-0-1	ABL-SB-11-2-3	ABL-SB-12-0-1	ABL-SB-12-2-3
Sampling Date	2/16/99	2/16/99	2/16/99	2/16/99	2/16/99	2/16/99	2/15/99	2/15/99	2/15/99	2/15/99	2/15/99	2/15/99	2/15/99	2/15/99	2/15/99	2/15/99	2/15/99	2/15/99	2/15/99	2/15/99	2/15/99	2/15/99	2/15/99	2/15/99	2/15/99	2/15/99	2/15/99	2/15/99		2/15/99
Sampling Depth [ft]	-	0-1	0-1	0-1	0-1	0-1	0-1	2-3	0-1	2-3	0-1	2-3	0-1	2-3	0-1	2-3	0-1	2-3	0-1	2-3	0-1	2-3	0-1	2-3	0-1	2-3	0-1	2-3	0-1	2-3
BTEX, MTBE, TPI	Hg, and T	PHd by	EPA Me	thod 802	20A					17.75	T. Aller		和我自己的		0.98	New York		the server	ALC MAL	September 1	Sugar S	EN HOUSE	State Day	12/3/9/5	CICAL DE LA	CALCULAR DE LA	teleforman	Contraction of the	1 0-1	1 2-5
Benzene	< 0.005		-	-	-	-	<0.005	-	<0.005		< 0.005		< 0.005	-	<0.005		< 0.005				< 0.005		< 0.005		< 0.005	-	< 0.005	CONCERT?	<0.005	
Toluene	< 0.005						<0.005		<0.005		< 0.005		< 0.005		< 0.005		< 0.005		< 0.005		< 0.005		< 0.005		< 0.005		< 0.005		<0.005	
Ethlybenzene	< 0.005						< 0.005		<0.005		< 0.005		< 0.005		< 0.005		< 0.005		< 0.005		< 0.005		< 0.005		<0.005		< 0.005		<0.005	
Total Xylenes	< 0.005						< 0.005		< 0.005		< 0.005		< 0.005		<0.005		< 0.005		< 0.005		< 0.005		< 0.005		< 0.005		<0.005		1	
TPH-Diesel	<1.0	3.5	<1.0	11	<1.0	<1.0	39.0 H	1.1 H	6.8 H	5.8 H	7.6 H	6.2 H	<1.0	6.4 H	16.0 H	10.0 H	7.0 H	6.5 H	<1.0	5.0 H	5.1 H	9.8 H	6.1 H	<1.0	38.0 H				<0.005	
TPH-Motor Oil		<50	<50	<50	<50	<50	350.0 H	<50	<50	<50	<50	<50	<50	<50	66.0 H	<50	<50	<50	<50	<50	<50	<50	<50	<50	72.0 H		36.0 H	5.0 H	36.0 H	4.6 H
TPH-Gasoline	<1.0	-		-	-	-	<1.0	-	<1.0		<1.0		<1.0		<1.0	_	<1.0		<1.0	-	<1.0	~50	<1.0		<1.0	<50	280.0 H	<50	180.0 H	<50
VOCs by EPA Meth	hod 8260/	1							C. C	(加水長三)	a task		101270.71	Sacara.	State Section	the films	STATISTICS.	avia test	41.0	THE REAL	1.0	201630, 12 1	1.0	10.77120.0	<1.0	CORTAN ANY	<1.0	El Hachater	<1.0	
None Detected	<5;<50			-	-		<5;<50	-	<5;<50		<5;<50	_	<5;<50		<5;<50		<5;<50	_	<5;<50		<5;<50		<5;<50	<u></u>	<5;<50	27-p-5212	<5;<50	82002#A	15.50	
SVOCs by EPA Me	thod 8270	DA	1.4.5			58 M 4	10 A. 19			all total	all and	Tele-112-22	San Dane	and the second second	all south	100.50	NAL STREET	a Parasti	0,00	5 (14 m - 14	3,301	NY CANE	0,00	ACCESSION OF	0,00	And Parket	<3;<30		<5;<50	
PNAs	-	-	-		-	-	<0.05-<2			-	-	-	-			-												232224		
PCBs by EPA Meth	od 8080A	(detected	d only)	10 E. E. S. A		Sec. Part		1275		Same	Ester.	1953	1.1757	C. A.M.	SPRORE ST	(HENRY		September 1	0.2.286	11111	The states	Me LIN	17-4-7 2 Mar	Con Allera	N Stepan	A HERE	(DE VICE SEA			
AROCLOR 1260	<0.1	0.11	<0.1	<0.1	<0.1	<0.1	<0.66 S		<0.1		<0.1		<0.1		<0.66 S		<0.1	C. Children P. C.	<0.1		<0.1	408.00×21.7	<0.1		<0.1		<0.1		<0.1	
CAM 17 Metals by	EPA Met	hod 3050	A/ 6010/	A/ 7471A	(detecte	d only)			2423	16/ 9 ⁴ .	N. PARTY			199 2019	MIGAN		Not the	-	S. C. States	e netro	AT LOUGH	这些主要 "		STORY GR	~0.1	ALC: NOT	<0.1		<0.1	
Antimony	<2.0	5	<2.0	<2.0	<2.0	<2.0	<2.0	<2.0	<2.0	<2.0	<2.0	<2.0	<2.0	<2.0	<2.0	<2.0	<2.0	<2.0	<2.0	<2.0	<2.0	<2.0	<2.0	<2.0	<2.0	<2.0	<2.0	<2.0	<2.0	-20
Arsenic	1.3	12	6.3	3.4	2.5	3.1	3.1	1.7	<1.0	<1.0	2.7	1.2	3.8	1.8	1.6	2	2.2	<1.0	2.8	1.2	22	3.5	3.4	1.6	4	<1.0	4			<2.0
Barium	22	120	60	160	46	62	57	15	11	11	68	24	40	51	62	32	47	9.1	40	48	28	34	190	11	240	9.6	76	2.2	2.2	2.1
Cadmium	<0.5	3.9	<0.5	0.79	<0.5	<0.5	<0.5	<0.5	<0.5	<0.5	<0.5	<0.5	<0.5	<0.5	<0.5	<0.5	<0.5	<0.5	<0.5	<0.5	<0.5	<0.5	<0.5	<0.5	<0.5	<0.5	1.1	25	39	14
Chromium	17	35	21	18	28	29	29	22	17	16	26	22	28	34	28	30	27	21	21	20	27	30	21	18	47	22	38	<0.5 29	<0.5 27	<0.5
Cobalt	2.5	6.2	4.6	15	5.2	7.1	4.5	2.8	2.5	1.8	6.6	4.4	4.6	6.1	9.2	3.4	4.2	2.2	7.5	5	17	11	9.9	2.4	17	2	9.1			25
Copper	5.5	160	16	15	15	17	12	3.7	3	3.2	52	21	20	9.6	45	14	14	2.6	62	9.3	25	18	14	5	19	2.7		3	4.4	2.4
Lead	2.7	380 *	41	64	11	36	65	2.4	1.6	6.6	50	5.5	88	4.3	50 *	30	29	1.2	24	4.3	7.9	6.8	9.7	6.4	9.6	1.9	81 93 *	10 12	9.5	4.2
Mercury	<0.05	0.26	0.24	0.18	0.21	0.071	<0.05	<0.05	<0.05	<0.05	0.11	<0.05	0.14	< 0.05	0.097	<0.05		<0.05	0.2	<0.05	0.057	<0.05		<0.05	0.052	<0.05	0.058		5.5	3.2
Molybdenum	<1	1.5	<1	<1	<1	<1	<1	<1	<1	<1	<1	<1	<1	<1	<1	<1	<1	<1	<1	<1	<1	<1	<1	<1	<1	<1	<1	0.067	<0.05	<0.05
Nickel	12	47	24	18	32	45	30	24	19	15	32	20	28	41	33	20	29	17	22	32	24	21	42	19	99			<1	<1	<1
Selenium	<2	3.5	<2	<2	<2	2.2	<2	<2	<2	<2	2	<2	2	<2 .	2.7	2.5	<2	<2	<2	<2	24	21	<2	2.1		17	59	26	24	17
Vanadium	13	22	18	85	23	20	22	14	10	9.6	24	19	20	21	33	22	19	13	23	13	26	24	16	12	2.2	<2	2.6	<2	<2	<2
Zinc	11	460	52	72	29	46	210	12	10	12	120	16	70	19	51	26	41	10	30	13	43	34	25	9.7	20	14	28	23	20	18
	1																		50	10	43	34	43	9.1	54	10	230	25	20	13

TABLE 2-1. SUMMARY OF LABORATORY ANALYSIS RESULTS FOR SOIL SAMPLES [mg/kg]

Notes:

Results above detection limit are bolded.

Soil samples are a composite of 1 foot of soil.

H = Hydrocarbon does not match the pattern standard or have a characteristic hydrocarbon pattern.

* Samples analyzed for STLC Lead yielded the following concentrations: ABL-SB-50-1 = < 1 mg/L, ABL-SB-11-0-1 = 2.2 mg/L, ABL-SS-1-0-1 = 33 mg/L. Samples analyzed for DI Water STLC Lead did not detect concentrations of lead above the reporting limit.

TABLE 2-2. SUMMARY OF LABORATORY ANALYSIS RESULTS FOR WATER SAMPLES [mg/L]

				1								0 1	-	2
Sample ID	TB01	DUP-GW-1	ABL-GW-1	ABL-GW-2	ABL-GW-3	ABL-GW-4	ABL-GW-5	ABL-GW-6	ABL-GW-7	ABL-GW-8	ABL-GW-9	ABL-GW-10	ABL-GW-1	ABL-GW-12
Sampling Date	2/15/99	2/15/99	2/15/99	2/15/99	2/15/99	2/15/99	2/15/99	2/15/99	2/15/99	2/15/99	2/15/99	2/15/99	2/15/99	2/15/99
Depth to Water [ft]		2.7	2.7	2.7	2.1	1.5	3.4	3.6	3.1	9.0	1.3	1.3	3.0	3.2
BTEX, TPHg, TPHd, MTBE	by EPA Met	hod 8020A							21 × 242					
Benzene		< 0.0005	< 0.0005	< 0.0005	< 0.0005	< 0.0005	< 0.0005	< 0.0005	< 0.0005	< 0.0005	< 0.0005	< 0.0005	< 0.0005	< 0.0005
Toluene		< 0.0005	< 0.0005	< 0.0005	< 0.0005	< 0.0005	< 0.0005	< 0.0005	< 0.0005	< 0.0005	< 0.0005	< 0.0005	< 0.0005	< 0.0005
Ethlybenzene		< 0.0005	< 0.0005	< 0.0005	< 0.0005	< 0.0005	< 0.0005	< 0.0005	< 0.0005	< 0.0005	< 0.0005	< 0.0005	< 0.0005	< 0.0005
Total Xylenes		< 0.0005	< 0.0005	< 0.0005	< 0.0005	< 0.0005	<0.0005	< 0.0005	<0.0005	0.0024	< 0.0005	< 0.0005	< 0.0005	< 0.0005
TPH-Gasoline		0.052 H	0.079 H	< 0.050	0.160 H	< 0.050	< 0.050	0.110 H	<0.050	0.055 H	0.092 H	0.430 H	<0.050	< 0.050
TPH-Diesel		< 0.050	< 0.050	<0.050	<0.050	< 0.050	0.100 H	0.099 H	< 0.050	< 0.050	*	3.700 H S	< 0.050	< 0.050
MTBE		< 0.005	0.062	< 0.005	<0.005	< 0.005	< 0.005	< 0.005	< 0.005	< 0.005	0.017	< 0.005	< 0.005	< 0.005
VOCs by EPA Method 8260A (detected only)														
Carbon Disulfide	< 0.001	0.0012	< 0.001	< 0.001	< 0.001	< 0.001	0.0024	< 0.001	< 0.001	<0.001	*	< 0.001	< 0.001	< 0.001
1,2-Dichloroethene (cis)	< 0.0005	< 0.0005	< 0.0005	< 0.0005	< 0.0005	< 0.0005	< 0.0005	0.11	<0.0005	<0.0005	*	< 0.0005	< 0.0005	< 0.0005
1,2-Dichloroethene (trans)	< 0.0005	< 0.0005	< 0.0005	< 0.0005	< 0.0005	< 0.0005	< 0.0005	0.0042	<0.0005	< 0.0005	*	< 0.0005	< 0.0005	< 0.0005
Trichloroethene	< 0.0005	< 0.0005	<0.0005	< 0.0005	< 0.0005	< 0.0005	< 0.0005	0.0029	< 0.0005	<0.0005	*	<0.0005	<0.0005	< 0.0005
Total Xylenes	< 0.001	< 0.001	< 0.001	<0.001	< 0.001	< 0.001	<0.001	<0.001	< 0.001	0.0019	*	< 0.001	< 0.001	<0.001
CAM 17 Metals by EPA Meth	hod 3050A/ 6	010A/ 7471A	(detected o	nly)	REAL PROPERTY			AN CAR				Participa -		
Antimony		< 0.005	< 0.005	0.0057	< 0.005	0.0098	< 0.005	0.0059	0.0057	0.0052	*	0.0084	0.0069	< 0.005
Barium		0.026	0.081	0.022	0.055	0.067	0.022	0.1	0.019	0.026	*	0.019	0.058	0.024
Cobalt		< 0.005	< 0.005	< 0.005	< 0.005	< 0.005	<0.005	< 0.005	< 0.005	0.06	*	< 0.005	< 0.005	0.0064
Copper		< 0.005	0.023	0.033	0.043	0.032	0.0023	0.033	0.027	0.063	*	0.045	0.019	0.043
Molybdenum		< 0.005	<0.005	<0.005	<0.005	< 0.005	< 0.005	<0.005	0.0065	< 0.005	*	< 0.005	0.0068	< 0.005
Nickel		0.0083	0.053	0.0075	0.012	0.0069	<0.005	0.015	0.0056	0.27	*	0.018	0.0082	0.012
Selenium		0.043	<0.005	< 0.005	0.0073	< 0.005	0.051	0.0077	< 0.005	0.0059	*	< 0.005	0.013	0.0059
Vanadium	••	0.016	< 0.005	< 0.005	<0.005	< 0.005	0.019	< 0.005	< 0.005	< 0.005	*	< 0.005	< 0.005	< 0.005
Zinc		<0.01	0.011	0.036	0.013	.Ô.018	< 0.01	0.014	0.01	0.24	*	0.022	0.027	0.011

Notes:

Results above detection limit are bolded.

* = Not enough water collected due to silting of borehole.

H = Hydrocarbon does not match the pattern standard or have a characteristic hydrocarbon pattern.

S = Analysis by EPA Method 8015M silica gel cleanup detected a diesel concentration of 2.4 mg/L.

Table from **REPORT OF EMERGENCY RESPONSE AND REMEDIAL ACTION Oil Spill, 1925 Sherman Way, Alameda, CA** by **CLS Environmental Services, Inc. April 7, 2007**



ABL SPILL CLEAN UP REPORT April 7, 2007 Page 2

Soil and Water Sampling

Upon approval from and as directed by the ACDEH, confirmation soil samples were collected from the affected areas post remedial efforts. Sample locations are presented on Figure 3, Appendix A. All samples collected were submitted under chain of custody to Excelchem Analytical Laboratories, a state certified lab located in Roseville, CA. Five soil samples (PS-1 through 5) were retrieved from the remedial area using a manually operated slide hammer and collected in 2-inch x 6-inch brass sleeves. The samples were then labeled with an identification number and client's name, placed a pre-cooled container, and prepared for transport. Based on the determination that the spilled material was in fact comprised of a combination of waste and hydraulic oil, CAL EPA and ACDEH guidelines for sampling at waste oil release sites were used. In accordance with the ACDEH guidelines, each sample submitted was subjected to chemical testing of Total Petroleum Hydrocarbons as gasoline (TPH-G), Benzene, Toluene, Ethyl-benzene, and Xylene (BTEX), Fuel Oxygenates, and Volatile Organic Compounds (VOC) using EPA method 8260, Semi-Volatile Organic Compounds Using EPA method 6010B and 7471A.

Results of Soil Sampling and Testing

As presented in Table 1 below and substantiated by the Certified Laboratory Reports presented as Appendix B, detectable concentrations of petroleum hydrocarbon and/or heavy metals were found in each of the five confirmation samples tested.

Sample ID	Date	Depth (fbg)	Location	TPH-ho	Lead
PS-1	1.19.07	4'	West wall	702	12.1
PS-2	1.19.07	2.5'	South wall	118	13.4
PS-3	1.19.07	3'	North wall	209	169
PS-4	1.19.07	1.5′	East wall	198	190
PS-5	1.19.07	5'	Floor	179	11.0
Reporting Lin	nits		50.0	1.0	

Notes:

- Concentrations are presented as mg/kg or parts per million.
- Due to the copious amount of constituents tested, only the analytes that presented relevant and/or significant concentrations are presented in the table. The Certified Laboratory Reports presented as Appendix B provide a full account of the chemicals tested.

- FBG = Feet below grade

Soil Off-Haul and Disposal

The contaminated soil removed from the spill area was transported under hazardous waste manifests by MP Environmental and disposed of at the Chemical Waste Management disposal facility located in Kettleman City, CA. Copies of the manifests are presented as Appendix C.

Restoration

The excavated area was backfilled with soils stockpiled in other areas of the site and compacted.

APPENDIX B

HEALTH AND SAFETY PLAN





SITE SPECIFIC HEALTH & SAFETY PLAN

CCT Alameda Belt Line 1925 Sherman Street Alameda, California

TABLE OF CONTENTS

<u>SECT</u>	<u>FION</u>	PAGE
1.0	INTRODUCTION	1
	1.1 Key Companies Involved In Project	
	1.2 Scope of Work	
2.0	SITE INFORMATION	
3.0	ROLES & RESPONSIBILITIES	
010	3.1 TRC Project Manager/Supervisor	
	3.2 Site Safety Officers (SSO) – TRC & Contractor Personnel	
	3.3 Assistant Site Safety Officer (Asst SSO) – TRC & Contractor	
	Personnel	3
	3.4 TRC Employees	
	3.5 Contractors & Subcontractors	
	3.6 Visitors / Regulatory Agents	
4.0	COMMUNICATION	
5.0	REVISIONS TO HASP	
6.0	HAZARD ASSESSMENT	
	6.1 Physical Hazards	
	6.2 Chemical Hazards	
	6.3 Biological Hazards	
7.0	GENERAL SAFETY RULES	6
8.0	PERSONAL PROTECTIVE EQUIPMENT	7
9.0	RESPIRATORY PROTECTION	8
	9.1 Air-Purifying Particulate Respirators	8
	9.2 Air-Purifying Gas/Vapor Respirators	
	9.3 Air-Supplied Respirators	
10.0	AIR MONITORING	
11.0	SITE CONTROL	11
	11.1 Decontamination	12
	11.2 Site Security	13
13.0	MEDICAL PROGRAM	
14.0	EMERGENCY RESPONSE PLAN	
	14.1 Evacuation Protocol	14
	14.2 First Aid & CPR	14
	14.3 Emergency Medical Assistance	14
	14.4 Emergency Procedures	
15.0	INCIDENT REPORTING	
16.0	HEALTH AND SAFETY PLAN (HASP) SIGNATURE PAGE	

TABLES

 2 Key Project Personnel and Contact Information 3 Air Monitoring Guidance 	2
	2

ATTACHMENTS

- A SITE PLAN
- B OCCUPATIONAL HEALTH GUIDELINES AND TOXICOLOGICAL INFORMATION
- C EMERGENCY SERVICES
- D LOCAL AREA MAP
- E JOB SAFETY ANALYSES (JSAs)
- F TAILGATE SAFETY MEETING CHECKLIST AND HASP COMPLIANCE AGREEMENT
- G CONTRACTOR SITE HEALTH AND SAFETY PLAN

SITE SPECIFIC HEALTH AND SAFETY PLAN (HASP)

CCT Alameda Belt Line 1925 Sherman Street Alameda, California

1.0 INTRODUCTION

The purpose of this Health and Safety Plan (HASP) is to establish responsibilities, procedures, and contingencies for the protection of TRC employees, contractors, visitors, and the public while performing activities at Central California Traction (CCT) Alameda Belt Line Site. This site-specific HASP is to be implemented in conjunction with TRC's Health and Safety Programs, including the Injury and Illness Prevention Program (IIPP) and Hazard Communication Program.

The use of proper health and safety procedures in accordance with applicable OSHA regulations shall be required during site work. The procedures presented in this HASP are intended to serve as guidelines. They are not a substitute for sound judgment by site personnel.

1.1 Key Companies Involved In Project

CUSTOMER OR CLIENT:	CCT
DESIGN ENGINEER:	TRC
CONTRACTOR:	TRC
SUBCONTRACTORS:	TBD

The Subcontractor's have also prepared HASP's for the drilling. Their HASP supplements TRC's HASP. A copy of their HASP is included in Attachment G. JSAs are included in Attachment E.

1.2 Scope of Work

The proposed work will be performed by TRC and the above listed subcontractor's and will include, but may not be limited to, the following activities:

- Hand clear all boring locations to 5 feet to ensure not to hit underground utilities using an air knife.
- After borings have been hand cleared, drill bore holes using a direct push drill rig.
- Collect soil and groundwater samples
- □ Site clean-up.

2.0 SITE INFORMATION

This HASP considers the physical, chemical, and biological hazards that may be encountered during work activities at the site. Operations associated with this HASP will be conducted in accordance with the scope of work and approved design drawings/specifications.

Summary information for this project is provided in the following table:



Project Name / Project No.: CCT Alameda Belt Line / 151792 Date of HASP Initial Preparation / Revision: November 2007 Page 2

Table 1: Site Information

Anticipated Work Period:	TBD
Site Description (see Attachment A for site map):	Dirt lot
Approximate depth to groundwater:	1-3 feet below grade
Contaminants of Concern (see Attachment B):	Diesel and Lead in soil and groundwater.

3.0 ROLES & RESPONSIBILITIES

Contact information and names of key project personnel are listed below. A description of their responsibilities follows.

Table 2: Key Project Personnel and Contact Information

Role	Name	Contact Information
TRC Personnel		
TRC Project Manager/Supervisor	Keith Woodburne	Office (925) 688-2488 Cell (925) 260-1373
TRC Site Safety Officer (SSO)	Rachelle Dunn	Office (925) 688-2464 Cell (925) 260-6722
TRC Assistant Site Safety Officer (Assistant SSO)	Monika Krupa	Office (925) 688-2482 Cell (925) 250-3638
Subcontractor Personnel		\Box NA
Subcontractor Company Name: TBD		
Site Safety Officer (SSO)	TBD	
Assistant Site Safety Officer (SSO)	TBD	
Subcontractor Company Name:		
Site Safety Officer (SSO)	TBD	
Assistant Site Safety Officer (SSO)	TBD	

<u>TRC Site Safety Officer or Assistant Safety Officer must report all site incidents</u> <u>immediately to the TRC Project Manager</u>

TRC PM/Supervisor must report all incidents INVOLVING PERSONAL INJURY immediately to:

TRC Human Resources Manager	Jenny Rue	(949) 341-7436 – office (949) 337-2625 - cell
-----------------------------	-----------	---



Project Name / Project No.: CCT Alameda Belt Line / 151792 Date of HASP Initial Preparation / Revision: November 2007 Page 3

TRC PM/Supervisor must report all incidents NOT INVOLVING PERSONAL INJURY within 24 hours to:

TRC Health and Safety Director

Sonya Rieken

(925) 688-2472 – office (925) 260-7637 - cell

3.1 TRC Project Manager/Supervisor

- Overall responsibility for development of a complete and accurate HASP. The HASP shall account for all <u>foreseeable</u> hazards.
- **□** Responsible for the management and technical direction of all aspects of the project.
- **□** Ensure the completion of periodic site inspections.
- Conduct incident investigations.
- Delegate responsibility for field implementation of the HASP to TRC Site Safety Officer.

3.2 Site Safety Officers (SSO) – TRC & Contractor Personnel

- **□** Responsible for the daily implementation of the HASP.
- □ Ensures HASP is available onsite and that the plan is understood and signed by all personnel entering the site. (See **Attachment F** "Safety Compliance Agreement").
- □ Conducts (or coordinates the completion of) Tailgate Safety Meetings and ensures documentation of these meeting is available for review.
- Uses JSAs to emphasize hazards and protective measures discussed in the HASP.
- Communicates any revisions to the scope of work or HASP to affected personnel and Project Manager/Supervisor.
- □ Implements emergency response procedures.

3.3 Assistant Site Safety Officer (Asst SSO) – TRC & Contractor Personnel

- □ In the event the SSO is not on site, the Assistant SSO will assume the responsibilities of the SSO.
- □ It is TRC's intent to have a TRC SSO or Assistant SSO available onsite during work activities. On the occasion neither person is physically onsite, they will be available by phone or pager. See "Table 2: Key Project Personnel and Contact Information".

3.4 TRC Employees

- **D** Responsible for understanding and complying with this HASP, including the JSAs.
- □ Are required to participate in Tailgate Safety Meetings prior to commencement of site work.
- □ Must acknowledge an understanding of the HASP by signing the "Safety Compliance Agreement" (See **Attachment F**).

3.5 Contractors & Subcontractors

A copy of the HASP will be made available to each designated Contractor/Subcontractor (from now on to be referred to as "Contractors") Site Health and Safety Officer (SSO) prior to coming to the site. Upon review or briefing of the HASP, each contractor and their personnel working at



Project Name / Project No.: CCT Alameda Belt Line / 151792 Date of HASP Initial Preparation / Revision: November 2007 Page 4

the site will be required to sign the "Safety Compliance Agreement" (See Appendix F) to verify their understanding and willingness to comply with the HASP.

TRC hires Contractors to apply their technical expertise to specific work tasks (i.e. construction, drilling, grading and heavy equipment operation/maintenance). Although TRC has a certain level of knowledge in these areas, the contractor is most knowledgeable of the hazards within their particular area of expertise and is in the best position to implement and monitor an effective H&S program. Contractors are required to follow and operate within their company's health and safety program and policies. TRC will exercise reasonable care to prevent and detect safety violations on the site. However, direct supervision of contractor employee safety is the responsibility of the contractor.

Contractors are to designate a company representative as their own Site Safety Officer and, if applicable, Assistant Safety Officer. This individual shall monitor the contractor's employees and ensure that safe working procedures are being followed. The Site Safety Officer and, if applicable, Assistant Safety Officer shall be identified to the TRC in writing, either by email, letter or by having the individual sign and provide contact information on "Safety Compliance Agreement" (See **Attachment F**).

Contractors are to:

- Provide a copy of their HASP to the TRC SSO or Project Manager/Supervisor before work commences.
- Provide safety equipment and personal protective equipment for their employees.
- Ensure their equipment is in proper working order and their employees are trained and medically fit to complete the work assigned to them.
- Upon request, provide evidence that personnel working at the site have received the necessary training, certifications and, if applicable, medical surveillance.

The Contractor must inform the TRC SSO if the risks associated with a particular task exceed dayto-day safety requirements and necessitate additional safety precautions to protect the employees performing the particular task. In such cases, TRC may dictate that additional safety precautions be implemented. In the event a discrepancy arises between contractor safety procedures and those of TRC, the more stringent is to be implemented.

3.6 Visitors / Regulatory Agents

- Visitors / regulatory agents will be provided an overview of the basic site safety information. A copy of this HASP will be made available for review.
- □ All visitors / regulatory agents are required to sign-in on "Safety Compliance Agreement" (See **Attachment F**) each time they enter the project site.
- □ Visitors / regulatory agents should be escorted by a TRC or designated contractor employee and should not be allowed to move about the site alone.

4.0 COMMUNICATION

Communication is an important aspect of project safety. There are several processes incorporated in this HASP to ensure communication of health and safety hazards.



Project Name / Project No.: CCT Alameda Belt Line / 151792 Date of HASP Initial Preparation / Revision: November 2007 Page 5

- Derived Pre-job project planning meetings to discuss the scope of work and potential hazards
- □ Site walkdowns with the TRC workgroup, subcontractors and the customer/client.
- **Development of site-specific HASP and JSAs.**
- □ Communication and acknowledgement of understanding of HASP & JSAs by signing the "Safety Compliance Agreement" (See **Attachment F**)
- □ Tailgate meetings emphasizing that hazard assessment is a continuous process, and any potentially unsafe actions or condition are to be communicated immediately to the SSO.
- Communicating results of field observations/audits. Visual observations are to be conducted daily by the SSO. Periodic field observations will also be recorded on the TRC Field Observation Form. Results from either observation will be communicated during Tailgate Safety Meetings.

5.0 REVISIONS TO HASP

If a situation arises where the HASP requires revision, the following options are available:

- □ Except in the case of emergency situations, no deviations from the HASP may be implemented without the prior notification and approval of the TRC Site Safety Officer (SSO).
- □ If HASP revisions are minor (i.e. not involving significant changes to the scope of work, associated hazards or PPE requirements), the TRC Site Safety Officer (SSO) can make hand-written revisions to the HASP in the field. HASP Revisions must then be communicated to affected personnel and the Project Manager/Supervisor.
- □ If HASP revisions are substantial (i.e. involving significant changes to the scope of work, associated hazards or PPE requirements), the TRC Site Safety Officer (SSO) must consult with the Project Manager/Supervisor before making revisions. The TRC Site Safety Officer (SSO) can make hand-written revisions to the HASP in the field. HASP Revisions must then be communicated to affected personnel and the Project Manager/Supervisor. It is up to the discretion of the Project Manager/Supervisor whether a revised HASP will be reissued to replace the original HASP on the work site.

6.0 HAZARD ASSESSMENT

Hazard assessment is essential for establishing hazard prevention measures. Below is a list of potential physical, chemical, and biological hazards associated with various TRC project sites. Not all hazards apply to this site-specific HASP. In addition, the list is not all-inclusive and may require additional hazards associated with a particular project/site to be added.

JSAs are included in Attachment E of this HASP.

6.1 Physical Hazards

Excavation & trenching (where personnel will be entering the excavation)
 Heavy equipment (not drilling related)
 Drilling
 Overhead lines
 Underground utilities



Project Name / Project No.: CCT Alameda Belt Line / 151792 Date of HASP Initial Preparation / Revision: November 2007 Page 6

_	
	Energy control – lock out / tag out
	Flammable atmospheres (> 10% LEL)
\boxtimes	Traffic - vehicular and pedestrian
\boxtimes	Trips, slips, & falls
\boxtimes	Head, foot, eye, and back injuries
\boxtimes	Falling objects
	Working from elevated surface (greater than 6 feet); fall protection / fall arrest
	Ladders use
\boxtimes	Sharp objects
	Welding hazards
	Confined spaces
	•

Equipment (JSAs for specific equipment are included in Appendix E):

Electrical equipment
 Hydraulic equipment
 Pnuematic equipment
 Cutting equipment (non-powered)
 Other equipment

6.2 Chemical Hazards

MSDSs can be found in **Attachment B** after the Occupational Health Guidelines and Toxicological Information Table.

🛛 Refined Petroleum products / waste oil
Asbestos
Serpentine Soils
PCÉ, TCE (in groundwater)
Ozone
$\!$
Industrial chemicals - sodium hydroxide, phosphoric acid, flocculant, defoamer
6.3 Biological Hazards

\bigtriangledown	Noise Exposure
\boxtimes	Heat Stress
\boxtimes	Cold Stress
\boxtimes	Weather - heat, cold, rain, fog
	Poisonous Plants
	Animals/Insects

Misc Pathogens

7.0 GENERAL SAFETY RULES

This section presents general safety rules for all persons working at the project site. Failure to follow safety protocols and/or continued negligence of health and safety policies will result in expulsion of a worker or firm from the site and may result in termination of employment.



Project Name / Project No.: CCT Alameda Belt Line / 151792 Date of HASP Initial Preparation / Revision: November 2007 Page 7

- 1. Horseplay, fighting, gambling or the possession of firearms is not permitted.
- 2. Work shall be well planned and supervised to prevent injuries. Supervisors shall assure that employees observe and obey safety rules and regulations.
- 3. An employee reporting for work who, in the opinion of his supervisor, is unable to perform his assigned duties in a safe and reasonable manner shall not be allowed on the job.
- 4. No employee shall be assigned a task without first having been instructed on proper methods, including safety training, of carrying out the task. Any employee who feels they have not received proper instruction shall notify their supervisor prior to carrying out the task.
- 5. Injuries and accidents shall be reported immediately to the immediate supervisor, who will then report it to the SSO.
- 6. There shall be no consumption of food or drink in operational areas of the site. Hands should be thoroughly cleansed prior to eating.
- 7. Smoking is not permitted on the site.
- 8. When personnel are conducting hazardous operations, there shall be at least one other person (buddy system) on duty in the immediate area as a backup in case of emergency.
- 9. Wear required personal protective equipment (PPE) in the workplace when appropriate and/or when specified in the site specific health & safety plan. Loose clothing and jewelry should not be worn when operating machinery.
- 10. Do not operate any machinery if you are not authorized or qualified to do so. If unsure how to operate a machine or perform any assigned task, ask the Project Manager/Supervisor before proceeding.
- 11. Do not operate motorized equipment until proper training and certification has been provided (e.g. forklifts, etc.)
- 12. No one shall knowingly be permitted or required to work while the employee's ability or alertness is so impaired by fatigue, illness or other causes that it might unnecessarily expose the employee or others to injury.
- 13. Alcohol and drugs are strictly prohibited on any TRC premises, customer property, and/or in Company vehicles. Employees shall not report to work under the influence of drugs or alcohol. Employees are prohibited from possessing, using, manufacturing, distributing, dispensing, selling or purchasing illegal drugs or other controlled substances (as defined under federal and state law).

8.0 PERSONAL PROTECTIVE EQUIPMENT

TRC and contractor personnel are required to wear PPE appropriate for the task and potential physical, chemical, and biological exposures. Selection of PPE is based on hazard assessment (i.e. JSAs) and air monitoring.

PPE required by all personnel at all times on the site:

Hard Hat		
Safety Shoes/Boots		
Safety Vest		
Eye Protection -	glasses 🗌 goggles	face shield



Project Name / Project No.: CCT Alameda Belt Line / 151792 Date of HASP Initial Preparation / Revision: November 2007 Page 8

Hand Protection - leather nitrile other
Hearing Protection
Respiratory Protection - APR Particulate APR Chemical cartridge other
Protective Clothing - Tyvex Nomex Coveralls other Level D
PPE which should be available at all times on the site:
Hard Hat
Safety Shoes/Boots
Safety Vest
\boxtimes Eye Protection - \boxtimes glasses \square goggles \square face shield
🖾 Hand Protection - 🖾 leather 🖾 nitrile 🗌 other

	I fuffu I I	otection	Ľ
\boxtimes	Hearing	Protectior	l

Respiratory Protection - APR Particulate APR VOC cartridge other _____

9.0 RESPIRATORY PROTECTION

For operations that require the use of a respirator, the TRC and Contractor SSOs must verify that field personnel are medically approved to use respiratory equipment, fit tested, and trained in the proper use of respirators. Only respirators that are NIOSH/MSHA approved are to be used.

Respiratory protection is mandatory if workers are required to complete tasks within a hazardous atmosphere. According to OSHA, a hazardous atmosphere is defined as:

- □ Flammable gas, vapor, or mist in excess of 10% of LEL.
- □ Atmospheric oxygen is below 19.5% or above 23.5%.
- □ When concentration of a known contaminant is greater than the permissible exposure limit (PEL).
- □ Airborne combustible dust exceeds its LEL (approximated when dust obscures vision at a distance of 5 feet or less).

If conditions warrant, air monitoring may be required to verify the presence or absence of a hazardous atmosphere. Air monitoring is to be conducted whenever a situation or condition arises that could reasonably result in a hazardous atmosphere.

9.1 Air-Purifying Particulate Respirators

Employees involved in construction and earthmoving operations that result in nuisance dust and particulates may use air-purifying respirators. These are commonly referred to as "dust masks" and do not require fit testing. Particulate respirators can to be used in situations where <u>nuisance</u> dust and particulates are the <u>only</u> contaminants posing an inhalation hazard. Particulate respirators are not to be used in oxygen deficient atmosphere or if hazardous levels of gas/vapor contaminants are also present.

A high efficiency particulate air (HEPA), P100 respirator should be used in place of commercially available "dust masks".

9.2 Air-Purifying Gas/Vapor Respirators



Project Name / Project No.: CCT Alameda Belt Line / 151792 Date of HASP Initial Preparation / Revision: November 2007 Page 9

TRC employees and Contractors are required to wear half-face, air-purifying respirators with the appropriate chemical cartridge under the following circumstances:

- □ When concentration of a known contaminant continuously exceeds permissible exposure limit (PEL) time-weighted average or the threshold limit value(TLV) time-weighted average.
- □ When volatile organic compound (VOC) vapors in the work area continuously exceed the threshold limit value- time-weighted average (TLV-TWA) for gasoline (300 parts per million [ppm]).
- □ When, at any time, VOC vapors in the work area exceed the threshold limit value short-term exposure limit (TLV-STEL) for gasoline (500 ppm).

See **ATTACHMENT B** for additional information and regulatory exposure limits for chemicals of concern at this site.

Air purifying respirators (APRs) with chemical cartridges can be used under the following conditions:

- □ If the oxygen concentration is between 19.5% and 23.5%.
- □ If chemical contaminants have been identified.
- □ The toxic concentrations are known and the respirator cartridges are effective in removing the contaminants.
- **□** The respirator and cartridges are NIOSH/MSHA approved.
- □ The contaminants have noticeable warning qualities such as odor and visibility characteristics including color.

In the event workers are required to wear air purifying respirators (APRs) with chemical cartridges, the following requirements must be met:

- **D** The TRC or Contractor SSO must verify that workers are:
 - Medically approved (within one year) to use respiratory protection.
 - Fit-tested for the specific respirator to be used.
 - Trained in the proper use and limitations of the respirator to be used.
- **Contractors must provide proof of the above to the TRC SSO, upon request.**
- □ If an employee or contractor has not cleared by the SSO to use a respirator, they will not be assigned tasks that may potentially expose them to contaminants.
- Personnel with interfering facial hair are not permitted to wear respirators and shall not be permitted in areas where respiratory protection is required.

9.3 Air-Supplied Respirators

Air-supplied respirators, such as SCBA or airline, full-face respiratory protection, are not anticipated to be required at the site. This level of respiratory protection is utilized in oxygen deficient atmospheres or atmospheres considered to be at or above immediately dangerous to life and health (IDLH) levels. These conditions will only occur in rare, if any, circumstances such as confined space entry or emergency situations. The use of air-supplied respiratory protection is not permitted without approval and guidance from the Project Manager.

10.0 AIR MONITORING



Project Name / Project No.: CCT Alameda Belt Line / 151792 Date of HASP Initial Preparation / Revision: November 2007 Page 10

Air monitoring is required to verify the presence or absence of a hazardous gas/vapor atmosphere whenever a situation or condition arises that could reasonably result in a hazardous atmosphere.

Based on OSHA's definition of a hazardous atmosphere, there are 4 different hazards that require monitoring. The table below describes the type of hazard, what air monitoring equipment to use and what levels constitute a hazard. The information provided in the table does not take into consideration all the possible variations of hazardous atmosphere; however it will provide guidance when determining the presence of a hazardous atmosphere. Any questions or concerns should be directed to the SSO before work begins.

	Appropriate Air		
Hazard	Monitoring	Hazardous	Comments
	Equipment	Levels	
Flammability	Combustible gas indicators (CGI) are direct-reading instruments; measures	>25% of the LEL during cold work >10% of the LEL during hot work	Since many flammable vapors are heavier than air, be sure to take readings at ground level. Work be suspended if CGI readings exceed 10% of LEL.
Oxygen deficiency or abundance	% LEL and oxygen. Same as above or an Oxygen Meter	<19.5% and >23.5%	Concentrations >23.5% may present an increased flammability hazard.
Exceeding the permissible exposure limit (PEL)	Photoionization detector (PID) can detect organic and inorganic vapors/gases	Varies depending on chemical. See Attachment B for hazardous levels of common chemicals	It is impossible to differentiate the different chemicals using a PID meter. However, the PID will indicate whether chemicals are present and at what levels. Measurements taken within worker's breathing zone will be used to determine respiratory protection requirements.

Table 3: Air Monitoring Guidance

Airborne combustible dust is not anticipated at the work site.

When conducting, air monitoring the following actions should be considered:

- **D** Be familiar with the proper use and limitations of the air monitoring equipment to be used.
- Ensure air-monitoring equipment (TRC's or otherwise) is in working order and has been properly calibrated. The TRC SSO is to document verification of calibration (i.e. in a field log book).
- **Clearly document the results of air monitoring, including:**
 - Equipment name / type and calibration data
 - Date, time and site location of air monitoring (use a site map to clarify the locations of readings.
 - Indication of what is being measured (LEL, oxygen, or ppm)
 - Results of the air monitoring
- □ Measurements for volatile organics should be taken at low point where vapors could accumulate.
- □ Measurements taken to determine the need for respiratory protection should be take within the worker's "breathing zone", keeping in mind the worker's closest proximity to the hazard source.
- □ An individual should never enter a confined area or excavation in order to conduct initial air monitoring. Instead, actions should be taken to lower the air monitoring equipment into the



Project Name / Project No.: CCT Alameda Belt Line / 151792 Date of HASP Initial Preparation / Revision: November 2007 Page 11

area to indicate the presence (or absence) of a hazardous atmosphere. Most air monitoring equipment has audible alarms.

□ In the event that CGI readings on the site exceed 10 percent of the LEL, work will be suspended until the source can be eliminated or controlled.

11.0 SITE CONTROL

The primary objective of site control is to minimize the exposure to potentially hazardous substances and/or situations. Supervision and controlling access to the work site is necessary to protect site personnel, visitors and the public.

For this site, the following areas will be designated as hot, warm and cold zones:

Hot Zones: An exclusion zone around each boring location whose edge is at least 10 feet away from the rig
 Warm Zone: ⊠ NA
 Cold Zone: All other site locations

For the purposes of this HASP, site control will be discussed under two circumstances: (1) work involving physical hazards and (2) work involving chemical hazards.

In either case, site control areas are to be clearly identified and communicated by the SSO. The hot zone must be clearly identified and should be isolated with cones, barricades, or high visibility caution tape. In addition, sufficient area also must be available to conduct operations while providing a protective buffer for persons and property outside the controlled areas.

Work involving Physical Hazards

<u>Work does *not* involve direct contact with hazardous substances.</u> However, if the scope of work primarily involves physical hazards (i.e. vehicular traffic, heavy equipment operation, etc.), the establishment of a warm zone is not necessary. Instead, a hot zone must be established to surround all the physical hazards. The hot zone area shall provide enough room and buffer to protect both workers and the public. A cold zone is established outside the hot zone to allow "support" activities to be conducted in a safe location.

Work involving Chemical Hazards

The concept of site control and the establishment of hot/warm/cold work zones are intended for work involving the exposure (or potential exposure) to hazardous chemical concentrations. Under these circumstances, the purpose of work zones is two-fold: 1) minimize the exposure to potentially hazardous substances and 2) minimize the spread of hazardous substances outside the immediate work area through decontamination procedures.

A brief overview of site control work zones is provided below:

<u>Hot Zone</u>

u Where personnel may be subject to chemical or physical hazards.

u Where known or suspected contamination exists and may also be where equipment



Site Specific Health & Safety Plan (HASP) Project Name / Project No.: CCT Alameda Belt Line / 151792 Date of HASP Initial Preparation / Revision: November 2007 Page 12

operation and/or environmental sampling will take place.

- □ To be clearly identified and should be isolated with cones, barricades, or high visibility caution tape.
- Large enough to provide sufficient room and buffer to protect both workers and the public.

Warm Zone

- □ Located between the hot and cold zones; beginning at the edge of the hot zone and extends to the cold zone.
- Utilized as a control point or corridor for persons entering or exiting the hot zone.
- □ Where personnel and equipment are decontaminated.

<u>Cold Zone</u>

- **Located outside the hot zone where administrative and other support functions are located.**
- □ Where adverse exposure to contaminants and physical hazards are unlikely.

11.1 Decontamination

The purpose of decontamination is to: (1) remove chemical containments from personnel and/or equipment and (2) significantly reduce the spread of chemical contaminants beyond the hot/warm zone.

Decontamination is intended to occur within the warm zone. Depending on the project, there may be a need to decontaminate both personnel and equipment. <u>The decontamination process should be</u> <u>appropriate to the chemical hazards present</u>. For example refined petroleum contaminated soil on work boots/shoes may only require physical removal of the soil with a sturdy brush. However, decontamination of equipment (i.e. drilling augers) may require additional steps to ensure contaminants are not spread beyond the hot/warm zones. Heavy equipment (i.e. excavators, trucks used for waste transportation, etc.) may require a combination of steps, including the placement of gravel at the entrance/exit of the site.

Personnel Decontamination Procedures:

Remove contaminated items (i.e. gloves) in an "inside out" manner. Contaminated garments are to be placed in designated plastic bags or drums prior to disposal or transfer offsite.

Equipment Decontamination Procedures:

The augurs and tools will be decontaminated prior to starting work and before each new boring is commenced using a stem cleaner. Prior to use, the sampler and sampling tubes are brushscrubbed in a Liquinox and potable water solution and rinsed twice in clean potable water. Sampling equipment and tubes are also decontaminated before each sample is collected to avoid cross-contamination between borings. Decontamination water will be transferred from the driller's decontamination trailer to a drum via five gallon buckets, properly labeled, and stored onsite, in appropriate storage area, pending disposal to an approved disposal/recycling facility.



Project Name / Project No.: CCT Alameda Belt Line / 151792 Date of HASP Initial Preparation / Revision: November 2007 Page 13

11.2 Site Security

Appropriate security measures will be established in coordination with the site owner/operator and communicated to site personnel. The objective of these measures is to (1) protect the public from potential exposure to physical/chemical hazards; (2) avoid public interference with personnel and safe work practices; and (3) prevent theft or vandalism of equipment at the site.

Site specific security measures include:

- Set up exclusion zone using barricades, delineators, cones, or high visibility caution tape
- □ Locking any unattended vehicles and/or equipment

12.0 PERSONNEL TRAINING

TRC and contractor personnel are required to acknowledge their understanding and willingness to comply with this HASP before admission to the site by signing the "Safety Compliance Agreement" (See **Attachment F**).

Site specific training requirements are indicated below:

- Personnel shall meet the training requirements specified in the OSHA Hazardous Waste Operations and Emergency Response (HAZWOPER) Standard [29 CFR 1910.120(e) and CCR Title 8 Section 5192(e)].
- Kinder Morgan Contractor Safety Video
- ConocoPhillips (specify type of training)
- ExxonMobil (specify type of training)
- Refinery Training
- **Railroad** Training:

UPPR Contractor Orientation

BNSF Contractor Orientation

Cal Train Contractor Orientation

"FRA Roadway Worker" Training (works within 25' of track)

Other Training Requirements

13.0 MEDICAL PROGRAM

TRC has established a medical surveillance program to assess, monitor, and help protect the health of employees, in particular, employees who may be exposed to potentially hazardous substances during site work. Personnel undergo medical examinations as follows:

□ **Initial:** Pre-employment / prior to any assignment involving work in a hazardous or potentially hazardous environment. The initial examination is used to establish a baseline picture of health against which future changes can be measured, and to identify any underlying illnesses or conditions that might be aggravated by chemical exposures or job activities. This exam also certifies whether an employee is medically fit to wear a respirator.



Site Specific Health & Safety Plan (HASP) Project Name / Project No.: CCT Alameda Belt Line / 151792

Date of HASP Initial Preparation / Revision: November 2007 Page 14

- □ **Periodic:** At least once every 12 to 24 months (depending on the employees involvement in field activities) to measure changes in health status. This exam certifies whether an employee is still medically fit to wear a respirator.
- □ **Upon notification:** As soon as possible upon notification by an employee that they have developed signs or symptoms indicating possible overexposure to hazardous substances, or in response to an injury or exposure during an emergency situation.
- **Exit**: At termination of employment.

14.0 EMERGENCY RESPONSE PLAN

The TRC SSO (depending on which is present) will have controlling authority during an emergency. In the SSO's absence, the Alternate SSO will be in charge.

14.1 Evacuation Protocol

Evacuation protocol, routes and assembly areas from the site will be established by the SSO, and communicated to Field Personnel during the Tailgate Safety Meeting(s) prior to initiating work. In the event of an evacuation, personnel will meet at a pre-established assembly areas and the TRC SSO conduct a "head count" to see that everyone is accounted for. Contractor SSO is responsible for being able to provide an accurate head-count of contractor personnel.

Primary assembly area – Yard house near Sherman Street.

<u>Secondary assembly area</u> – Concrete pad near Constitution Way.

14.2 First Aid & CPR

TRC employees and contractors with current First Aid and CPR certification and who are willing to provide First Aid and CPR will be asked to identify themselves at Tailgate Safety Meetings. Their names will be documented on the Tailgate Meeting Checklist (**Attachment F**).

14.3 Emergency Medical Assistance

A list of emergency medical assistance sources has been established as part of this HASP. ATTACHMENT C lists the names, locations, and telephone numbers of emergency response organizations in the vicinity of the project site, and a map to the nearest hospital(s) with an <u>emergency room</u>.

A vehicle shall be available onsite during work activities to transport injured personnel to the identified emergency medical facilities, if necessary. Company vehicles are to be equipped with a fire extinguisher and first aid kit.

14.4 Emergency Procedures

In the event of an accident, injury or other emergency, remember to:

□ Stop work and REMAIN CALM.



Site Specific Health & Safety Plan (HASP)

Project Name / Project No.: CCT Alameda Belt Line / 151792 Date of HASP Initial Preparation / Revision: November 2007 Page 15

- **•** Move personnel to a safe location (evacuation plan).
- **Call 911 or notify other emergency facilities, as necessary.**
- □ Address medical emergencies and apply first aid, if necessary.
 - Move injured or exposed person(s) from immediate area only if it is safe to do so.
 - If serious injury or life-threatening condition exists, call 911. Clearly describe the location, injury and conditions to the dispatcher. Designate a person to direct emergency equipment to the injured person.

Contain physical hazards.

• Act only if hazard is minimal and you are trained to deal with the situation. Otherwise evacuate and wait for emergency services to arrive.

D Notify SSO and initiate incident reporting procedures.

- See page 2 of this HASP for contact information. In the event the SSO is not available, the order of notification should be 1) Assistant SSO, 2) TRC Project Manager and 3) HR Manager (if incident involves injury) or EHS Supervisor (if incident does not involves injury).
- TRC SSO is to notify TRC Project Manager/Supervisor as soon as reasonably possible.
- Do not resume work until the SSO has determined it is safe to do so.

15.0 INCIDENT REPORTING

In case of an accident, TRC personnel are to immediately report the incident to their Project Manager/Supervisor and follow the TRC incident reporting procedures detailed in the TRC IIPP. TRC's incident reporting forms are available through the Project Manager/Supervisor and include:

- **D** TRC Incident Report
- Driver's Report of Accident
- **TRC** Potential / Near Miss Reporting Form
- **D** TRC Employees Report of Incident
- **TRC Witness Report of Incident**
- Corrective Action Form

All incidents and near misses are investigated in accordance with TRC's IIPP. The TRC Incident Report Form is to be completed and submitted to the TRC EHS Supervisor within 24 hours following any incident.

Contractor personnel are to report incidents to their SSO who is then required to report the incident to the TRC SSO, TRC Alternate SSO or TRC Project Manager immediately.

Some important information to include when reporting an incident is:

- 1. A description of the event (including date and time)
- 2. Details regarding personal injury and property damage, if any.



Site Specific Health & Safety Plan (HASP) Project Name / Project No.: CCT Alameda Belt Line / 151792 Date of HASP Initial Preparation / Revision: November 2007 Page 16

- Whether emergency services were notified (i.e., medical facilities, fire department, police 3. department) and the basis for that decision. Including time and names of persons/agencies notified, and their response.
- Clarify the need for and type of TRC support. 4.
- Immediate corrective action(s) taken. 5.



Site Specific Health & Safety Plan (HASP) Project Name / Project No.: CCT Alameda Belt Line / 151792 Date of HASP Initial Preparation / Revision: November 2007 Page 17

16.0 HEALTH AND SAFETY PLAN (HASP) SIGNATURE PAGE

Job Safety Analysis Author	Date:	HASP Author	Date:
Rachelle Dunn		Rachelle Dunn	

Review/Approvals:

Site Safety Officer Facility/Field Supervisor Rachelle Dunn	Date:	Project Manager/Supervisor* Keith Woodburne	Date:
Local Safety Coordinator* 🛛 NA	Date	EHS Supervisor/Safety Professional (CIH, CSP, other)* ⊠ NA	Date


Additional Information or Instructions:

* Note: For most projects, the Project Manager/Supervisor will review, approve and sign the HASP. In the event the operations are beyond the normal scope of work, additional review is available upon the request from the PM/Supervisor. The Local Safety Coordinator is the first recourse for reviewing <u>HASPs not involving high-risk operations</u>. It is recommended that for <u>HASPs involving high-risk operations</u> (i.e. hazardous exposures to chemicals, large scale or deep excavations, confined space entry, etc.), the EHS Supervisor and/or a Safety Professional [Certified Industrial Hygienist (CIH), Certified Safety Professional (CSP) or other professionally qualified person] be consulted for review of the HASP to ensure proper protective measures are being implemented.



ATTACHMENT A

SITE PLAN



LEGEND

Approximate soil sample location (URSGWC, 1999)

0



ATTACHMENT B

OCCUPATIONAL HEALTH GUIDELINES AND TOXICOLOGICAL INFORMATION

Attachment B

OCCUPATIONAL HEALTH GUIDELINES AND TOXICOLOGICAL INFORMATION

Gasoline Constituents

Contaminant	ACGIH TLV-TWA (ppm)	NIOSH REL (ppm)	OSHA PEL (ppm)	STEL (ppm)	IDLH (ppm)	Routes of Exposure	Known or Suspected Carcinogen	Symptoms
Diesel (as Stoddard solvent)	for Diesel fuel/ Kerosene 14.4 (skin only)	Approx. 60-98	500	250-500 (NIOSH ceiling)	Approx. 3000- 5600	Inhalation, Ingestion, Contact	No	Irritation to eyes, skin, mucous membrane; dermatitis, headache, fatigue, blurred vision, dizziness, slurred speech, confusion, convulsions, aspiration, weakness, restlessness, incoordination
Gasoline	300	n/a	n/a	500 (ACGIH)	n/a	Inhalation, Absorption, Ingestion, Contact	Yes	Irritation to eyes, skin, mucous membrane; dermatitis, headache, fatigue, blurred vision, dizziness, slurred speech, confusion, convulsions, aspiration
Benzene	0.5	0.1	1	1 (NIOSH)	500	Inhalation, Absorption, Ingestion, Contact	Yes	Irritation to eyes, skin, nose, resp system, giddiness, headache, nausea, staggered gait, fatigue, anorexia, weakness/exhaustion, dermatitis
Toluene	50	100	200	150 (NIOSH)	500	Inhalation, Absorption, Ingestion, Contact	No	Irritation to eyes, nose; fatigue, weakness, confusion, euphoria, dizziness, headache, dilated pupils, tears, nervousness, muscle fatigue, insomnia, dermatitis
Ethylbenzene	100	100	100	125 (NIOSH& ACGIH)	800	Inhalation, Ingestion, Contact	No	Irritation to eyes, skin, mucous membranes; headache, dermatitis, narcosis, coma
Xylenes (o,m,p)	100	100	100	150 (NIOSH & ACGIH)	900	Inhalation, Absorption, Ingestion, Contact	No	Irritation to eyes, skin, nose, throat; dizziness, excitement, drowsiness, incoordination, staggering gait, nausea, vomiting, abdominal pain, dermatitis
Methyl tert butyl ether (MTBE)	40	n/a	n/a	n/a	n/a	n/a	n/a	n/a

DEFINITIONS

ACGIH TLV-TWA	American Conference of Governmental Industrial Hygienists, Threshold
	Limit Value-Time Weighted Average
NIOSH REL	National Institute of Occupational Safety & Health, Recommended Exposure
	Limit
STEL	Short Term Exposure Limit (Gasoline STEL is by ACGIH; BTEX STELs are
	by NIOSH)
OSHA PEL	Occupational Safety and Health Administration, Permissible Exposure Limit
IDLH	Immediately Dangerous to Life and Health
ppm	parts per million
ĈNS	Central Nervous System
n/a	not available (i.e., no value has been established)

Threshold Limit Value: Threshold limit values (TLVs) refer to airborne concentrations of substances and represent conditions under which it is believed nearly all workers may be repeatedly exposed, day after day, without adverse health effects.

Threshold Limit Value - **Time Weighted Average:** The time weighted average (TWA) is a concentration for a normal 8-hour workday and a 40-hour workweek, to which nearly all workers may be repeatedly exposed, day after day, without adverse effect. TLV-TWAs are established by the ACGIH.

Recommended Exposure Limit: Unless otherwise noted, the recommended exposure limit (REL) is a TWA concentration for up to a 10-hour workday during a 40-hour workweek. RELs are established by NIOSH to reduce or eliminate adverse occupational health effects.

Short Term Exposure Limit: A short term exposure limit (STEL) is defined as a 15-minute TWA exposure that should not be exceeded at any time during a workday. When compared to the REL (or TLV-TWA for ACGIH standards), the STEL allows the worker to be exposed to a higher concentration, BUT for a shorter period of time. Exposures above the REL up to the STEL should not be longer than 15 minutes and should not occur more than four times per day.

Permissible Exposure Limit: Permissible exposure limits (PELs) are TWA concentrations that must not be exceeded during any 8-hour work shift of a 40-hour workweek. PELs are established by OSHA (29 CFR 1910.1000).

Immediately Dangerous to Life and Health: Immediately dangerous to life and health (IDLH) values are established as concentrations from which a worker can escape within 30 minutes without suffering loss of life, irreversible health effects, or other deleterious effects that could prevent him/her from escaping the hazardous environment. The purpose of establishing an IDLH exposure concentration is to ensure that workers can escape from a given contaminated environment in the event of failure of respiratory protection equipment.

ATTACHMENT C

EMERGENCY SERVICES PHONE NUMBERS AND DIRECTIONS

EMERGENCY SERVICES

FACILITY / LOCATION	TELEPHONE
Emergency Situation	
<u>Hospital (with 24-Hour Emergency Services)</u> : Alameda Hospital 2070 Clinton Ave Alameda, CA	1-510-522-3700
Directions: 1. Start at 1925 SHERMAN ST, ALAMEDA going toward EAGLE AVE - go 0.5 mi	
2. Turn OLEFT on ENCINAL AVE(CA-61) - go 0.6 mi	
3. Turn RIGHT on CHESTNUT ST - go 0.2 mi	
4. Turn OLEFT on CLINTON AVE - go 0.1 mi	
5. Arrive at 2070 CLINTON AVE, ALAMEDA, on the RIGHT Distance: 1.4 milesTime: 5 mins (approx.)	
Poison Control Center: Emergency 24-Hour Hotline California Poison Control System - San Francisco Division at San Francisco General Hospital University of California San Francisco Box 1369 San Francisco, California 94143-1369	(800) 876-4766 (415) 502-6000
Office of Emergency Services: Hazardous Materials Spill Notification	.(800) 852-7550
TRC 24 HOUR Notification Number	

Bay Area Emergency Phone Numbers

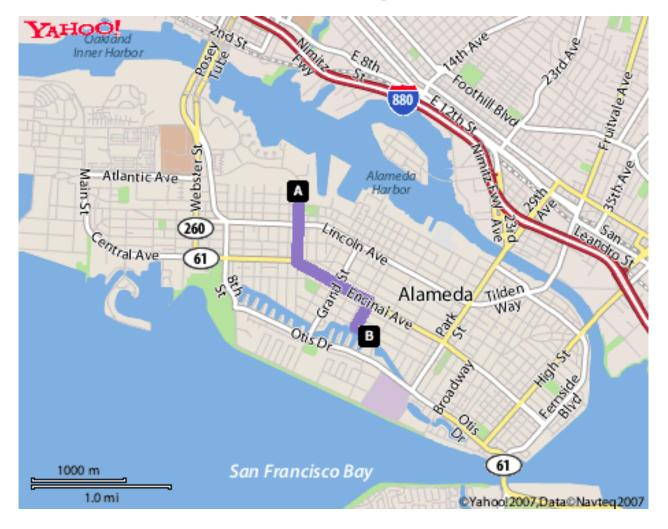
Alameda (510) 337-2100 Alameda Co. (510) 667-7721 Castro Valley • San Lorenzo Antioch (925) 757-1313 Bakersfield (661) 861-2521 Belmont (650) 592-2222 Benicia (707) 745-2424 Berkeley (510) 642-3333 Burlingame (650) 368-1421 Colvis (559) 348-1515 Contra Costa Co. (925) 933-1313 • Pittsburg • Concord • San Ramon Contra Costa Co. (510) 223-4422 • Richmond San Pablo • Cupertino (408) 2993144 Daly City (650) 992-2313 Danville (925) 373-5400 Dublin (925) 447-4257 Fairfield (707) 428-7300 Foster City (650) 368-1421 Fremont (510) 793-3434 Fresno (559) 294-2009 Gilroy (408) 546-0400 Hayward (510) 732-2626 Hollister (831) 636-4325 Livermore (925) 447-4257 Marin Co. (415) 472-0911 Menlo Park (650) 321-2231 Milbrae (650) 697-1212 Milpitas (408) 998-7212 Modesto (209) 552-2474

Morgan Hill (408) 299-3144 Mountain View (650) 903-6395 Napa (707) 253-0911 Newark (510) 793-3737 Oakland (510) 444-1616 Pacifica (650) 355-4151 Palo Alto (650) 321-2231 Pleasanton (925) 838-6691 Redwood City (650) 368-1421 Sacramento (916) 228-3000 San Carlos (650) 802-4255 San Francisco (415) 861-8020 San Jose (408) 277-8991 San Leandro (510) 618-3790 San Mateo (650) 368-1421 Santa Clara (408) 299-3144 Santa Cruz (831) 471-1170 Santa Rosa (707) 576-1365 South San Francisco (650) 873-3333 Stanislaus Co. (209) 552-3911 • Modesto • Ceres • Turlock • Oakdale Stockton (209) 464-4646 Sunnyvale (408) 736-6244 Tracy (209) 831-4553 Union City (510) 471-1441 Vacaville (707) 449-5452 Vallejo (707) 552-3285 Visalia (559) 734-8116

New numbers added after 11/12/2007

ATTACHMENT D

LOCAL AREA MAP with routes to hospital



ATTACHMENT E

JOB SAFETY ANALYSES



COMPANY/ PROJECT NAME or ID/ LOCATION (City, State) CCT Alameda Belt Line, Alameda, California			nia	DATE PREPARED FOR HSP: 11/19/07 NEW REVISED from S: Drive			
JSA WORK ACTIVITY (Description): Hole Clearance				List of Contractor(s) and key work activity: TBD			
SITE SPECIFIC JSA	AUTHOR	POSITION TITLE	/	DEPT	5	SIGNATU	URE
Rachelle Dunn		Senior Stat	ff	Concord			
"TRC APPROVED	" JSA DEVELOPME	Geologist NT TEAM		POSITION / TIT	T.E.	API	PROVAL DATE
Adrienne Collins	001102102001112		Concor	d Safety Coordina			
Sonya Rieken				ipervisor			10/06/05
		-	- 1		Dn-site (indicate "A"	-	
R HARD HAT R REFLECTIVE VEST R/A GLOVES Specify: R HEARING PROTECTION ⊠ leather ⊠ Nitrile R SAFETY SHOES: Protective Telestry □ Other - - R SAFETY GLASSES GOGGLES - FACE SHIELD - Tyvek Suit Other (specify): -		ROTECTION DES: <u>Protective To</u> SS / LANYARD Coveralls Nomex		Cartridge: 🗌 V Full face ARP; specif	Respirator (APR) ask:	M95	Additional PPE:
Always perform a s			task, p	rocedures, and	skill sets to be u	used.	_
¹ JOB TASKS	² POTENTIAL				ROLS (beyond we		
1. Set up Job Site	a. Physical Injury from being struck by moving vehicles or equipment.		a. Ci t	one in a high-use t reate an exclusion he hole clearance		eet beyo g, barric	ades, delineators,
2. Hole Clearance	a. Damage to underground utilities/piping b. Contact with chemical contamination c. Run-off and Soil Cross- Contamination		b. W I c. C	 a. Contact TRC PM if utility/piping is encountered. b. Wear nitrile gloves when handling water or soil. Wear required PPE, including safety glasses, while on job site. c. Cover all spoils stockpiles with plastic-sheeting and berm in accordance with local and state regulations. 			soil. Wear required site. ing and berm in
3. Use of Air/Water Knifes	a. Physical injury from high- pressure air/water spray		pı a. A	 a. Never place fingers or other body parts in front of high- pressure end of air knife/water knife nozzle. a. Always follow safe working procedures outlined in equipment handbook. 			
Field Changes: 4.	hanges: a. b. c. d.		a. b. c. d.				

GENERAL SAFETY HAZARDS	LOCATION(S) WHERE HAZARD IS TO BE EXPECTED	³ HAZARD CONTROLS (beyond wearing "Required" PPE)
5. Slips, trips, and falls	a. In exclusion zone	a. Clean as you work. Put equipment away when done using it. Blot up puddles of standing water and sweep work area.a. Cover or use appropriate warning to protect all unattended open holes.

¹ List all activities/steps which present a significant hazard, preferably in sequence. <u>FOCUS ON POTENTIALLY HAZARDOUS ACTIVITIES</u>; not the trivial ones. Apply common, yet knowleable & informed, sense to identify what could reasonably be expected to cause danger.

³ Describe actions, procedures or limits necessary to eliminate or minimize the hazards. Be clear, concise and specific. Use objective, observable and quantified terms. Avoid subjective general statements such as, "be careful" or "use as appropriate".

² <u>CONCENTRATE ON SIGNIFICANT HAZARDS</u>. What can go wrong? How can someone get hurt? Can someone be struck by or strike an object?; caught on, in or between objects?; fall to ground or lower level?; experience excessive strain or stress? Be exposed to inhalation or skin hazards. Specify the hazards; be descriptive.



	/PANY/ PROJECT NAME or ID CCT Alameda Belt Li	/ LOCATION (City, State)	DATE PREPARED FOR HSP: 11/19/07	□ NEW☑ REVISED from S: Drive
JSA	WORK ACTIVITY (Description)		List of Contractor(s) and key work activity: TBD	I
6.	Cut/Pinched fingers or toes	a. Throughout work area; particularly when moving materials and during hole clearance	a. Wear leather gloves when lifting :	sharp or heavy equipment.
7.	Strained muscles.	a. Throughout work area; particularly when moving materials and during hole clearance	a. Use proper lifting techniques; get help when moving heavy objects (>70 lbs).	
8.	Unauthorized Personnel in exclusion zone	a. In exclusion zone	a. Use visitor check-in log; do not al zone without proper PPE and trai (HAZWOPER).	
9.	Flying debris	a. In exclusion zone	a. Wear ANSI-approved safety glasses working around operating equipment.	
10.	Loud Noise	a. In exclusion zone	a. Wear ANSI-approved hearing pro equipment.	otection around operating
11.	Explosion/Fire	a. In exclusion zone	 a. No smoking or open flame. Periodial concentrations with PID/LEL and move personnel and equipming hydrocarbon concentrations are similar. a. Place 2-20lb ABC Fire extinguishing SSO. a. Follow TRC's Cell Phone Use Guidance Structure Struc	Meter. Shut down job ent upwind if > 300 ppm or > 10% of ers in location specified

Field Notes:

LIMITATION: As part of TRC's EHS Policy, a JSA is provided by TRC for its employees. The purpose of a JSA is <u>NOT</u> to identify all hazards associated with a task, but to identify key potential hazards to get TRC and other onsite personnel thinking about other potential safety hazards and mitigating actions for unsafe conditions and behavior during various works. TRC recognizes that JSA's may not cover every conceivable step or hazard that emerges during a job, so we've provided a "Field Change" section below to amend a JSA if required. The JSA does not supersede or replace any local, state or federal permit, regulation, statute or other entities policies and procedures but is simply a tool for enhancing the execution of safe work at a jobsite under TRC's supervision. Similarly, all subcontractors are required to provide their own JSA(s) for their specialty prior to performing any work for TRC or its customers in accordance with TRC's EHS Policy; however, any unsafe condition or hazard not covered in any JSA is ultimately the direct responsibility of the person or entity performing the work.

³ Describe actions, procedures or limits necessary to eliminate or minimize the hazards. Be clear, concise and specific. Use objective, observable and quantified terms. Avoid subjective general statements such as, "be careful" or "use as appropriate".

¹ List all activities/steps which present a significant hazard, preferably in sequence. <u>FOCUS ON POTENTIALLY HAZARDOUS ACTIVITIES</u>; not the trivial ones. Apply common, yet knowleable & informed, sense to identify what could reasonably be expected to cause danger.

² <u>CONCENTRATE ON SIGNIFICANT HAZARDS</u>. What can go wrong? How can someone get hurt? Can someone be struck by or strike an object?; caught on, in or between objects?; fall to ground or lower level?; experience excessive strain or stress? Be exposed to inhalation or skin hazards. Specify the hazards; be descriptive.



COMPANY/ PROJECT NAME or ID/ LOCATION (City, State) CCT Alameda Belt Line, Alameda, California				DATE PREPARED FOR HSP: □ NEW 11/19/07 ☑ REVISED from S: Drive			
JSA WORK ACTIVITY (Description): Drilling				List of Contractor(s) and key work activity: TBD			
SITE SPECIFIC JSA	AUTHOR	POSITION / TITLE		DEPT		SIGNATU	JRE
Rachelle Dunn		Senior Staf Geologist	f	Concord			
"TRC APPROVED	" JSA DEVELOPME			POSITION / TIT	rle	API	PROVAL DATE
Adrienne Collins			Concor	d Safety Coordina	ator		
Sonya Rieken			EHS A	dvisor			
	Required PPE	(indicate with "R	") vs. Mu	ust Have Available (On-site (indicate "A	A")	
R HARD HAT R REFLECTIVE VEST R A. GLOVES Specify: A HEARING PROTECTION ⊠ leather ⊠ Nitrile R SAFETY SHOES: Protective Till □ Other		ROTECTION DES: <u>Protective Toe</u> SS / LANYARD Coveralls Nomex):		Cartridge: 🗌 \ Full face ARP; specif _ Air Supplied Respira	Respirator (APR) ask: PM100 VOC	PM95 _Air-line	Additional PPE:
Always perform a				ting work; 2) wl rocedures, and			id 3) throughout
¹ JOB TASKS	² POTENTIAL			³ HAZARD CONT			
1. Set up Job Site	a. Physical Injur struck by movi equipment.		a. Cr th co sp a. A un a. V	one in a high-use f reate an exclusion ne boring location ones and/or cautio pecifications. lways wear safety tilizing flag men w ehicles shall use r	traffic area. 2 zone at least 10- 3 use snow fencin on tape in accord vest, establish e where appropriat everse beepers o	-feet beyc ng, barric lance witl ye contac e. r flagmer	ades, delineators, h project t with operators 1.
2. Drilling	 a. Contact with subsurface water, gas, electrical, and/or fiber optic lines in the vicinity of drilling locations. b. Broken wire cable or detached drill stem c. Distracted driller a. b. c. 		, a.] d b.] c. 4	 a. Clear holes to 5 feet below grade with manual tools, prior to using drill rig. a. If unknown lines or obstructions are encountered, stop drilling and notify PM. Do not undermine any utilities. b. Do not stand directly in front of the drill rig while machinery is operating. Stand off to the side by driller's platform or opposite side of drill rig. c. Always communicate with the driller before approaching the operating drill stem. a. 			
Field Changes: 3.				operating drill ste	<u>m.</u>		

	GENERAL SAFETY HAZARDS	LOCATION(S) WHERE HAZARD IS TO BE EXPECTED	³ HAZARD CONTROLS (beyond wearing "Required" PPE)
5.	Slips, trips, and falls	a. In exclusion zone	 a. Clean as you work. Put equipment away when done using it. Blot up puddles of standing water and sweep work area. a. Cover or use appropriate warning to protect all unattended open holes.
6.	Cut/Pinched fingers or toes	a. Throughout work area; particularly when moving materials.	a. Wear leather gloves when lifting sharp or heavy equipment.

¹ List all activities/steps which present a significant hazard, preferably in sequence. <u>FOCUS ON POTENTIALLY HAZARDOUS ACTIVITIES</u>; not the trivial ones. Apply common, yet knowledgeable & informed, sense to identify what could reasonably be expected to cause danger.

² <u>CONCENTRATE ON SIGNIFICANT HAZARDS</u>. What can go wrong? How can someone get hurt? Can someone be struck by or strike an object? caught on, in or between objects?; fall to ground or lower level?; experience excessive strain or stress? Be exposed to inhalation or skin hazards. Specify the hazards; be descriptive.

³ Describe actions, procedures or limits necessary to eliminate or minimize the hazards. Be clear, concise and specific. Use objective, observable and quantified terms. Avoid subjective general statements such as, "be careful" or "use as appropriate".



7.	Strained muscles.	a. Throughout work area; particularly when moving augers	a. Use proper lifting techniques; get help when moving heavy objects (>70 lbs).
8.	Unauthorized Personnel in exclusion zone	a. In exclusion zone	a. Use visitor check-in log; do not allow anyone in exclusion zone without proper PPE and training documentation. (HAZWOPER).
9.	Flying debris	a. In exclusion zone	a. Wear ANSI-approved safety glasses working around operating equipment.
10.	Loud Noise	a. In exclusion zone	a. Wear ANSI-approved hearing protection around operating equipment.
11.	Explosion/Fire	a. In exclusion zone	 a. No smoking or open flame. Periodically monitor ambient air concentrations with PID/LEL Meter. Shut down job and move personnel and equipment upwind if hydrocarbon concentrations are > 300 ppm or >10% of LEL. a. Place 2-20lb ABC Fire extinguishers in location specified by SSO. a. Follow TRC's Cell Phone Use Guidelines.
12.	Exposure to hydrocarbon impacted soil or groundwater	a. In exclusion zone	a. Wear nitrile gloves during handling of soil or groundwater.
13.	Soil and groundwater cross-contamination	a. In exclusion zone	a. Identify and delineate soil stockpile area or storage area of drummed soil cuttings/decontamination water.

Field Notes:

LIMITATION: As part of TRC's EHS Policy, a JSA is provided by TRC for its employees. The purpose of a JSA is <u>NOT</u> to identify all hazards associated with a task, but to identify key potential hazards to get TRC and other onsite personnel thinking about other potential safety hazards and mitigating actions for unsafe conditions and behavior during various works. TRC recognizes that JSA's may not cover every conceivable step or hazard that emerges during a job, so we've provided a "Field Change" section below to amend a JSA if required. The JSA does not supersede or replace any local, state or federal permit, regulation, statute or other entities policies and procedures but is simply a tool for enhancing the execution of safe work at a jobsite under TRC's supervision. Similarly, all subcontractors are required to provide their own JSA(s) for their specialty prior to performing any work for TRC or its customers in accordance with TRC's EHS Policy; however, any unsafe condition or hazard not covered in any JSA is ultimately the direct responsibility of the person or entity performing the work.

¹ List all activities/steps which present a significant hazard, preferably in sequence. <u>FOCUS ON POTENTIALLY HAZARDOUS ACTIVITIES</u>; not the trivial ones. Apply common, yet knowledgeable & informed, sense to identify what could reasonably be expected to cause danger.

² <u>CONCENTRATE ON SIGNIFICANT HAZARDS</u>. What can go wrong? How can someone get hurt? Can someone be struck by or strike an object? caught on, in or between objects?; fall to ground or lower level?; experience excessive strain or stress? Be exposed to inhalation or skin hazards. Specify the hazards; be descriptive.

^a Describe actions, procedures or limits necessary to eliminate or minimize the hazards. Be clear, concise and specific. Use objective, observable and quantified terms. Avoid subjective general statements such as, "be careful" or "use as appropriate".

ATTACHMENT F

TAILGATE SAFETY MEETING CHECKLIST

AND

HASP COMPLIANCE AGREEMENT

TAILGATE SAFETY MEETING CHECKLIST

Date / Time of Tailgate Meeting: ____

- □ **Vehicle Inspection:** Driver will perform Driver's Daily Vehicle Inspection Checklist before leaving the yard or if changing drivers during the day.
- □ **Personnel training/qualifications:** Check cards for OSHA HAZWOPER 40-hour certification/8-hour-refresher training (or any other specialized training to perform the task if appropriate). TRC personnel have been trained on the Company's Drug and Alcohol Policy and will inform all site personnel.
- □ **Supplies:** Indicate location of first aid kit, fire extinguisher, clean water supply (drinking, eye wash), and Site Health and Safety Plan (HASP).
- Emergency services: Discuss location of nearest telephone and directions to hospital. Map, directions, phone numbers are provided in the HASP (Attachment C). The TRC Emergency Twenty-four Hour Number is 1-800-274-0972.
- □ **Site background:** Discuss types, locations, and concentrations of chemicals found onsite, presence of free product, depth to groundwater, etc.
- □ **Offsite Permits/Access Permits:** Discuss any permitting requirements for the site.

Work activities: Discuss scope of work for the day and activities to be performed.

- □ **Potential hazards: Review JSAs.** Discuss physical, chemical and biological hazards Discuss the prohibiting of any eating, drinking, and/or smoking in the work zone.
- □ **Personal protective equipment (PPE):** Discuss required level of protection; review additional PPE requirements in JSAs, as needed.

\boxtimes Hard Hat \boxtimes S	Safety Shoes/Boots	Safety Vest	Hearing Protection
------------------------------------	--------------------	-------------	--------------------

 \boxtimes Eye Protection - \boxtimes glasses \square goggles \square face shield

 \boxtimes Hand Protection - \boxtimes leather \boxtimes nitrile \square other _____

Respirator	v Protection -	APR Particulate	APR Chemical cartridge	\square	other

Protective Clothing - Tyvex Nomex Coveralls other Level D

- **Utilities:** Utilities have been cleared/marked by appropriate divisions.
- □ **Traffic control** (vehicular and pedestrian): Work area is properly delineated and cordoned off from traffic. Technician will put a traffic cone at all four corners of his parked vehicle. Upon completion of work, walk around vehicle to pick up cones and check all four sides and underneath vehicle for obstacles prior to moving truck.
- □ **Dispenser Emergency Shut-off Switch:** Location has been identified/communicated with field personnel.
- **Dealer Notification:** Notify dealer/owner of site work activities to be performed.

HASP COMPLIANCE AGREEMENT

By signing below, I have completed the Tailgate Safety Meeting Checklist, reviewed this Site Health and Safety Plan and the Job Safety Analysis (JSA) and understand their contents. I hereby agree to comply with all safety requirements outlined herein:

TRC	
Signature:	Site Safety Officer (SSO)
Print Name:	Date:
Signature:	, Asst. Site Safety Officer (Asst. SSO)
Print Name:	
Contractor:	
Signature:	, Site Safety Officer (SSO)
Print Name:	Date:
Signature:SSO)	, Asst. Site Safety Officer (Asst.
Print Name:	Date:
Contractor:	
Signature: Print Name:	
Signature:	, Asst. Site Safety Officer (Asst.
SSO)	Deter
Print Name:	Date:
TRC Employees / Contractor Personnel / Visitors	
Signature:	Date:
Print Name:	Company:

HASP COMPLIANCE AGREEMENT (cont.)

By signing below, I have completed the Tailgate Safety Meeting Checklist, reviewed this Site Health and Safety Plan and the Job Safety Analysis (JSA) and understand their contents. I hereby agree to comply with all safety requirements outlined herein:

TRC Employees / Contractor Personnel / Visitors (cont.)		
Signature:	Date:	
Print Name:		
Signature:	Date:	
Print Name:	Company:	
Signature:	Date:	
Print Name:	Company:	
Signature:	Date:	
Print Name:	Company:	
Signature:	Date:	
Print Name:	Company:	
Signature:	Date:	
Print Name:	Company:	
Signature:	Date:	
Print Name:	Company:	
Signature:	Date:	
Print Name:	Company:	
Signature:	_Date:	
Print Name:	Company:	