

THE CONSULTING GROUP 394 CECILIA WAY, TIBURON, CA 94920 TELE: 415.381.2560 / FAX: 415.381.1741 EMAIL: tcg@tcg-international.com

RECEIVED

By lopprojectop at 10:11 am, Mar 24, 2006

2 February 2006

Mr. Amir Gholami ACPHA-EHS 1131 Harbor Way Parkway, Ste. 250 Alameda, CA 94502-6577 Project No.: 055101 Via Email/mail: <u>amir.gholami@acgov.org</u> Via Email/Mail: <u>ridgerat10@aol.com</u>

Re: Technical Report for Drive-Sampling¹ & Analysis at 50 Hegenberger Loop, Oakland, California.

INTRODUCTION

This document describes the tasks that were undertaken at the above-referenced site (Figures 1 and 2) for:

- Drive-sampling of three holes to a depth of 16 feet below grade (fbg);
- Soil sampling and analysis and, if present, grab water sampling and analysis;
- Analysis of selected soil samples and water samples, if collected; and
- Technical reporting that discusses:
 - a. tasks that were performed, and
 - b. makes observations and recommendations, as necessary.

For this next stage of work, three drive-sample holes, arranged in the footprint of the former Underground Storage Tank (UST), and just down-gradient of that tank location (Figures 3 and 4), were installed and sampled for analysis.

SITE BACKGROUND

The former USTs (tank #1 and tank #2) were removed in the fall of 1995 by DC Engineering. Below is an excerpt from their report:

"On, or about, October 15, 1995 Cottle Engineering was hired to perform the removal of two 2,000 gallon single walled steel underground gasoline storage tanks at W.E. Lyons Construction Co., 50 Hegenberger Loop, Oakland, California, 94621.

¹ Drive-sampling is a term used by TCG and others to describe a subsurface investigation of soil, and/or water using a rig that advances the drill rod, stem, and sampling tube by a driving action through the soil instead of drilling the soil out. It is used to investigate shallower depths that do not require the construction of monitor wells. It creates far less cuttings that need to be handled and disposed of.

 $iMac\text{-}HD: Users: Shared: TCG: A\text{-}PROJECTS: W.E.\ Lyons: 055101: Report: 055101(TR). doc$



TCG appreciates this opportunity to be of service to you and looks forward to working with you on this project. Please feel free to contact us at **415.381.2560** regarding any questions you may have concerning this proposal.

Sincerely, The Consulting Group

Manune C. Lauger

Jeanine C. Lovejoy Principal – Owner



Sherwood Lovejoy, Jr. Principal Environmental Assessor



C. Hugh Thompson Principal Engineer



On, or about, October 18, 1995, Cottle Engineering applied for an underground tank removal permit from the Alameda County Health Department, Hazardous Materials Division. And after receiving the County permit, applied to the City of Oakland Fire Department for a tank removal permit on November 2,1995. After issuance of the tank removal permits, we scheduled the tank removal with the inspectors for November 14, 1995 and began removal of the concrete over the tanks on the morning of November 13, 1995.

The excavation was barricaded to prevent entry by unauthorized personnel during the performance of the work. During excavation of the tanks, the excavated soil appeared to be clean and free from petroleum contamination, and was stockpiled on site for future use as backfill for the tank pit with the exception of a small amount of soil which displayed an odor of gasoline and was segregated from the other, clean spoil.

At approximately 11:15 a.m., November 14,1995 the tanks were prepared for removal by the introduction of dry ice at a ratio of 2.5 pounds per 100 gallons of tank volume. Approximately two hours after the introduction of dry ice, the tank's atmospheres were tested for %LEL and %Oxygen, in the presence of the inspectors.

At approximately 1:15 p.m., these readings had reached levels that were unacceptable to the inspectors, and additional dry ice was added to each tank. After the tanks reached acceptable readings of %LEL and %Oxygen the tanks were removed from their excavations and the outer walls inspected for signs of corrosion and/or leakage. Upon visual inspection, the tanks appeared to be in good condition with no visible signs of corrosion or perforations of the tank walls. However, tank no. 2 displayed signs of overfilling indicated by gasoline on the outer tank wall, which caused the tar wrap to disintegrate.

Immediately following visual inspection of the tanks, they were loaded on a truck operated by H & HEnvironmental Services and transported to their licensed disposal facility in San Francisco, California for further processing and destruction.

Immediately following the removal of the tank from the excavation, one soil sample was taken from each end of the tank excavations in an area just below the end of each tank at a depth of approximately 9-10 feet below ground surface. A four point composite sample was also taken from the spoil pile generated during excavation of the tank. The samples were properly collected, packaged, and transported to McCampbell Analytical in Pacheco, California for analyses. The samples were analyzed for Total petroleum Hydrocarbons as Gasoline (TPHg); and Benzene, Toluene, Xylenes, and Ethylbenzene (BTXE). The analytical reports indicated that in the two samples taken from the tank excavation no. 1 and from the spoil pile, the above named constituents were not detected. The sample WI-1 from the small contaminated spoil pile indicated gasoline at 2,800 parts per million (ppm); sample WL-5 indicated 7.1ppm of gasoline; and sample WL-4 indicated 2,000ppm of gasoline.

Based upon the findings of the analytical testing, we recommend aeration of the small contaminated spoil pile and excavation of additional soil from the no. 2 tank pit in the area where sample no. WL-4 was taken and aeration of that spoil as well. Confirmatory sampling from the bottom of the tank pit as well as from the aerated soil will be necessary to determine the effectiveness of the additional excavation and the aeration process.

Once it is confirmed that all contaminated materials have been aerated from the soil to levels of 10ppm or below, the aerated soil can be used for backfill material at the site and a site closure can be requested from the local oversite agency."



The excavation for UST #2 was closed approximately 100 days after UST removal, after the soil was aerated for 90 days. However, resampling was not performed as planned. According to Mr. Gary Lyons, this soil (~5 yards) was placed in the upper 4 feet of the excavation, at least 6 feet above groundwater.

In April 1996, the Alameda County Health Care Services – Environmental Health Services (EHS) wrote a letter to request that the small amount of contaminated soil from tank #1 be aerated and confirmation sampled prior to re-use as backfill material. They further requested that UST #2 tankpit be over-excavated and resampled for chemical analysis, including groundwater, if encountered. The letter is excerpted below:

"I last spoke with you on November 30, 1995 after the removal of the two underground tanks at the above site. After review of the analytical data from the removals a number of items were discussed and agreed upon. Among these were:

Most of the stockpiled soils from Tank 1 and Tank2 were not contaminated and could be reused to backfill the pit from Tank #1. Also, there was only minor petroleum contamination observed in soil samples from Tank pit 1 and no further work would be required in this area

A small amount of stockpiled soil from Tank 1 was contaminated with gasoline and would need to be aerated and resampled prior to reuse.

The north end of Tank 2 detected elevated levels of gasoline and BTEX (benzene, toluene, ethylbenzene, xylenes) which should be overexcavated and resampled. Also, based on the shallow groundwater at this site, should groundwater be encountered during overexcavation and water sample should be taken for chemical analysis.

Based on our conversation, I anticipated that this work was being scheduled. To date, our office has not received a work plan nor have we been informed of any further action at this site. Therefore, you are requested to send a work plan to address the above items (#2&3). Please submit your work plan to our office within 30 days or by May 28,1996.

This is a formal request for technical reports pursuant to the California Water Code and the Health and Safety Code. Failure to submit the requested reports may subject W. E. Lyons Construction to appropriate civil liability."

In August 2002, DC Engineering wrote a letter in response to a letter from EHS. An excerpt of the letter follows:

"My company was hired by Mr. Lyons to perform the tank removal at his site on Hegenberger Loop in Oakland in October of 1995. I was onsite during most of the construction tasks and remember some of the work we performed. We still have the project file and have forwarded copies to Me. Lyons at his request.

Mr. Lyons contacted me recently with regards to a letter he received from you concerning the clean up of this site and forwarded the letter to me. Subsequently I spoke to you on the phone and found the final sample results in the files. Please see the attached copy for your records. I extracted the water sample from the tank excavation on September 5,1996 at the request of Me. Lyons in an effort to complete the project. The water was not present during the original tank removal project and the origin of the water



could be from multiple reasons. (Rain, Tidal Action, Perched, etc.) As you can see, there was very low levels of gasoline present in the water.

Mr. Lyons did not use our company to perform the clean up of any contaminated soil or water and believe he performed those tasks with the help of someone else as he mentioned he had close ties with another environmental firm that would help him during the original removal project. However, we did place the soil in the back of this property for treatment prior to leaving the site. Cottle Engineering was hired to perform the removal and disposal of the tanks only and the later water sampling was performed additional to the original contract."

In December 2002, the EHS wrote a letter about closing the site. An excerpt of this letter follows:

"Alameda (County Environmental Health, Local Oversight Program (LOP), has begun our review of the referenced site for formal closure recommendation. Our recent concern regarding the analysis of MTBE was satisfied with the additional analytical results submitted,² however, it appears that there is still an outstanding issue. A pile(s) was generated during the tank removal (WL1) and during the over-excavation of tankpit pit #2, whose disposition is still unaccounted. You were given the option to dispose of this soil or resample after aeration for possible reuse. Which option did you choose? Please submit a copy of either the soil disposal receipt or a copy of the analysis of soil after re-sampling?"

In April 2005, the EHS wrote another letter about review of the site. The excerpted information is below:

"Alameda County Environmental Heallh has reviewed the files regarding the above referenced site. However, we need additional information from you in order to complete our evaluation. We request that you address the following technical comments and submit the technical report requested below.

TECHNICAL COMMENTS

- 1. **MTBE in soil and groundwater-** Please collect a soil and groundwater sample and analyze for MTBE. The sample must be taken downgradient and in the proximity of the former USTs. You may establish groundwater gradient by studying of the available neighboring sites.
- 2. *Site Map- Please provide a scaled site map with all samples and their historical and currant concentrations of the constituents.*
- 3. Summary Tables- Please provide separate cumulative data tables that include soil and groundwater analytical results for all compounds that were analyzed at this site. For clarity please tabulate your cumulative soil and groundwater data per monitoring point then sorted by date. Include these tables in the report requested below.
- 4. *Benzene concentration- Please collect and analyze an additional soil/groundwater sample In WL4 area where Benzene has been detected at up to 8.5 PPM in soil.*"

² In this letter, the concern about MTBE was alleviated with the submittal of additional lab results.



Gary Lyons contracted The Consulting Group (TCG) to address this letter and to expedite the closure of the site.

SITE GEOLOGY AND HYDROGEOLOGY

The site is located in the San Francisco Bay region approximately 0.5 miles east of the San Francisco Bay. The site sits at approximately 7 feet-above mean sea level (ft-amsl). The land slopes to the west towards the San Francisco Bay.

The site is located on Quaternary Alluvium. The upper 5 to 15 ft generally consist of unconsolidated gravel, sand, silt, and clay. Shallow groundwater in the area is brackish and cannot be used for drinking water. The direction of the shallow groundwater flow is usually to the west towards the San Francisco Bay.³

SCOPE-OF-WORK

The objective of this work was to obtain data upon which site closure will be completed. The data from the three drive samples will be used in conjunction with previous data and other information available from the site. Typically, those data can include:

- a) Source definition
- b) Quantity of materials released
- c) Initial soil and ground water levels of concern
- d) Mitigation actions taken, including natural attenuation
- e) Soil level now compared to initial levels obtained from excavation bottoms and stockpiled soil
- f) Field steps taken to isolate higher level soil from acceptable level soil
- g) Projected future releases or lack thereof
- h) Assessment and declaration of acceptable risk basis for approval

The drive-sampling and analysis were performed in accordance with the attached (Attachment 1) standard operating procedures (SOPs), the American Society of Testing Materials (ASTM), practice standards #E1903 and E2018, State of California Requirements, Alameda County Public Works Agency (ACPWA), and the Alameda County Health Care Agency, Environmental Health Services (EHS) guidelines. Continuous coring, that is afforded by drive-sampling will allow for

 $^{^{3}}$ There are no registered wells within 2 blocks of the site, including the one on-site well. Since there are no registered wells in the area, we are unable to determine or verify groundwater flow direction in the area. The regional flow is to the north-northwest on this side of route 880 according to the ACPWA. We will use their determination along with the fact that the holes will be either in the former tankpit footprint (2) or just downgradient (1) of it.

iMac-HD:Users:Shared:TCG:A-PROJECTS:W.E. Lyons:055101:Report:055101(TR).doc



the viewing of the entire hole prior to choosing the sample locations. The rationale for choosing a sample depth was

- The presence of contamination as determined by the field geologist,
- Change in lithology as determined by the field geologist,
- Discoloration with no odor as determined by the field geologist,
- Amount of moisture, using dry, moist, and wet relative interpretations.

The rationale for the following investigation may be summarized as a study to obtain the minimum amount of information that must be gathered to offer observations and recommendations pertaining to the protection of health and environmental impairments due to soil or groundwater pollution involving fuels.

Workplan and Permit Preparation

A Workplan was prepared and submitted to EHS for review, comment, and approval. The Workplan was also sent to the ACPWA for their files.

As part of the permit application process⁴, TCG (Attachment 2) completed:

- an ACPWA Site Hazard Information Form
- an ACPWA soil boring permit application, and
- paid \$200 for the approved Boring permit.

The data quality objectives for this study supported the determination of lateral and vertical extent of migration of chemicals of concern. These data were not intended to serve alone as the clearance data that would defend a no further action recommendation. Specific objectives of these data include US EPA, State of California, or local requirements for:

- a. Standard sampling protocol
- b. Standard analytical methods
- c. Standard data reporting

Concrete Core-holes

Each drive-sampling location (Figures 2 and 3) required the installation of core-holes. The concrete core-holes were cut by Precision, of Richmond, California, under TCG supervision and guidance.

⁴ The permit application is referred to as a "Boring Permit Application" even though it is for the "Drive-Sampling" technology also.

iMac-HD:Users:Shared:TCG:A-PROJECTS:W.E. Lyons:055101:Report:055101(TR).doc



Drive-Sampling

The drive-sample holes were installed by Precision, of Richmond, California, under TCG supervision and guidance. TCG chose the locations and number of drive-sampling holes based on location of the area of concern, discussions with EHS, topography in the immediate vicinity and estimated groundwater flow direction.

LITHOLOGY

There was concrete at the top of all three holes that was 4 inches thick. Below this was a baserock layer that was about six inches in thickness. Below this to about 10 fbg was sandy silt that was dark grey to black and was dry to moist. A moderate (B-1 and B-3) to slight odor (B-2) was encountered below 3 fbg. In boring B-3, the color changed to a greenish grey at about 2 fbg and stayed that way until 10 fbg. At about 10 fbg, the soil changed to silty clay that was dark grey to black in color and was wet. First water was seen at between 9.75 fbg (B-2 and B-3) and 10.5 fbg (B-1). This silty clay extended down to 15 fbg in all holes. Slight odors (B-2 and B-3) to moderate (B-1) were evident down to 15 fbg. At 15 fbg, the soil changed in color (tan to light brown and lithology to sandy silt. No odors were evident in any of the three holes below 15 fbg. All three holes were terminated at 16 fbg to avoid the potential for cross contaminating a deeper layer.

CHEMICAL ANALYSIS SAMPLING

Once the core-holes were in place, Precision continuous-cored (4-ft butyrate liner runs) down to 16 fbg in the three holes.⁵ Soil samples were selected and collected for analysis after reviewing the entire core. The criterion for analyzing a sample was stated above. The soil samples and grab groundwater samples were analyzed for:

- Total petroleum hydrocarbons, as gasoline (TPH-gro),
- Benzene, toluene, ethyl-benzene, and total xylenes (BTEX), and
- Methyl tert-butyl ether (MTBE).

The samples were collected in butyrate sample tubing; the tube was cut so 6 inches of soil made a sample. The sample tube was sealed with Teflon®-lined plastic caps, labeled, and placed on ice until delivery to the state-certified laboratory.

After the soil samples were collected, the open holes were allowed to recharge so that a grab groundwater sample from each hole could be collected. For the grab groundwater samples, the sampling jars were two amber liters (extractables) and three 40-ml VOA vials (volatiles). Once collected from a disposable bailer in the appropriate jars, the grab groundwater samples were

⁵ This depth was chosen due to an impervious layer (clays) found at this depth and the decision not to potentially cross-contaminate water-bearing zones.

iMac-HD:Users:Shared:TCG:A-PROJECTS:W.E. Lyons:055101:Report:055101(TR).doc



sealed, labeled, and placed on ice until delivery to the state-certified laboratory. The soil and grab groundwater samples were delivered to the laboratory under strict chain-of-custody (COC) procedures. Groundwater was found in each hole at approximately 10 fbg.

Cuttings from the drive-sampling were handled as prescribed in SOP 2b (attached).

The drive-sample holes were grouted after the collection of the grab groundwater samples according to requirements and SOP 2b attached.

Chemical Analysis

The soil and grab groundwater samples were delivered to STL San Francisco (STL) of Pleasanton, California, a state-certified laboratory, under strict COC procedures. Ten soil samples were selected for analysis for TPH-gro, BTEX, and methyl tert-butyl ether (MTBE). TPH-gro, BTEX and MTBE were analyzed by EPA Method 8260. The analytical methods employed for soil were the same as those for the grab groundwater samples.

Soil Sample Analysis

Drive-Sample Hole B-1

Petroleum product analysis indicated that:

- Gasoline ranged from ND its RL of 1 mg/kg to 1.3 mg/kg (5 fbg),
- MTBE ranged from ND its RL of 0.005 mg/kg to 0.0081 mg/kg (13 fbg),
- Benzene was not found above its RL of 0.005 mg/kg,
- Toluene was not found above its RL of 0.005 mg/kg,
- Ethyl benzene was not found above its RL of 0.005 mg/kg, and
- Total xylenes ranged from ND its RL of 0.01 mg/kg to 0.017 mg/kg (5 fbg).

Drive-Sample Hole B-2

Petroleum product analysis indicated that:

- Gasoline ranged from ND its RL of 1 mg/kg to 2.6 mg/kg (12 fbg),
- MTBE was not found above its RL of 0.005 mg/kg,
- Benzene was not found above its RL of 0.005 mg/kg,
- Toluene was not found above its RL of 0.005 mg/kg,
- Ethyl benzene was not found above its RL of 0.005 mg/kg, and
- Total xylenes were not found above its RL of 0.01 mg/kg.



Drive-Sample Hole B-3

Petroleum product analysis⁶ indicated that:

- Gasoline ranged from 2.9 mg/kg (13 fbg) to 690 mg/kg (7.5 fbg, but the RL was raised to 180 mg/kg in the sample @ 7.5 fbg,
- MTBE was not found above its RL of 0.005 mg/kg, but the RL was raised to 0.890 mg/kg in the sample @ 7.5 fbg where the result was ND,
- Benzene was not found above its RL of 0.005 mg/kg, but the RL was raised to 0.890 mg/kg in the sample @ 7.5 fbg where the result was ND,
- Toluene was not found above its RL of 0.005 mg/kg, but the RL was raised to 0.890mg/kg in the sample @ 7.5 fbg where the result was ND,
- Ethyl benzene ranged from ND at its RL of 0.005 mg/kg to 8.3 mg/kg (7.5 fbg), and
- Total xylenes ranged from ND at its RL of 0.005 mg/kg to 0.0024 mg/kg (3.5 fbg).

Grab Groundwater Sample Analysis

Drive-Sample Hole B-1 Groundwater

Petroleum product analysis indicated that:

- Gasoline was detected at 95 ug/l at an RL of 50 ug/l,
- MTBE was detected at 2.7 ug/l at an RL of 0.5 ug/l,
- Benzene was not found above its RL of 0.5 ug/l,
- Toluene was not found above its RL of 0.5 ug/l,
- Ethyl benzene was not found above its RL of 0.5 ug/l, and
- Total xylenes were detected at 1.1 ug/l at an RL of 1 ug/l.

Drive-Sample Hole B-2 Groundwater

Petroleum product analysis indicated that:

- Gasoline was detected at 53 ug/l at an RL of 50 ug/l,
- MTBE was detected at 2.3 ug/l at an RL of 0.5 ug/l,
- Benzene was not found above its RL of 0.5 ug/l,
- Toluene was not found above its RL of 0.5 ug/l,
- Ethyl benzene was not found above its RL of 0.5 ug/l, and
- Total xylenes were not found above its RL of 1 ug/l.

⁶ The standard method detection limit is 5 ug/kg for this compound. Some laboratories are able to report lower reporting limits. Unless the reporting limit is significant, we will be reporting detection limits that are above the laboratory data (statically insignificant) and are consistent (do not vary by sample) in our reports and we will attach the laboratory sheets for reference.

iMac-HD:Users:Shared:TCG:A-PROJECTS:W.E. Lyons:055101:Report:055101(TR).doc



Drive-Sample Hole B-3 Groundwater

Petroleum product analysis indicated that:

- Gasoline was detected at 350 ug/l at an RL of 50 ug/l,
- MTBE was not found above its RL of 0.5 ug/l,
- Benzene was detected at 1.4 ug/l at an RL of 0.5 ug/l,
- Toluene was not found above its RL of 0.5 ug/l,
- Ethyl benzene was detected at 3.4 ug/l at an RL of 0.5 ug/l, and
- Total xylenes were detected at 1 ug/l at an RL of 1 ug/l.

Observations

SOIL ISSUES

The Environmental Screening Level (ESL) [Res, DW, <3 mbgs⁷] for TPH-gro is 100 mg/kg. The ESL [Res, DW, <3 mbgs] for Ethylbenzene is 3.3 mg/kg, the ESL [Res, DW, <3 mbgs] for total Xylenes is 1.5 mg/kg, and the ESL [Res, DW, <3 mbgs] for MTBE is 0.023 mg/kg.

- 1. TPH-gro ranged from ND to 690 mg/kg:
 - TPH-gro was detected in all drive-sample holes,
 - TPH-gro in B-1 and B-2 are below the Environmental Screening Level (ESL) of 100 mg/kg
 - TPH-gro in B-3 is below the ESL, except at 7.5 fbg.
- 2. Benzene and Toluene were not detected in any of the samples analyzed.
- 3. Ethyl-Benzene, total Xylenes, and MTBE were detected in soil samples:
 - Ethylbenzene was found in B-3 @ 7.5 fbg (8.3), 10 fbg (0.0038), and 13 fbg (0.014),
 - Xylenes were detected in B-1 @ 5 fbg (0.017) and B-3 @ 3.5 fbg (0.024), and
 - MTBE was detected in B-1 @ 13 fbg (0.0081).

Except for the sample at 7.5 fbg in B-3, all results for TPH-gro are below the ESL. For Ethylbenzene the 7.5 fbg sample is above the ESL, while the 10 fbg and 13 fbg are below in B-3. For Xylenes, both detectable samples are below the ESL. For MTBE, the detectable sample is below the ESL.

 $^{^{7}}$ mbgs = meters below grade surface. This is from the RWQCB – Region 2 (San Francisco), July 2003.



GROUNDWATER ISSUES

The ESL for TPH-g [GW \rightarrow DW] is 100 ug/l. The ESL for Benzene is 1 ug/l, while the ESL for Ethyl-Benzene is 30 ug/l, the ESL for total Xylenes is 13 ug/l, and the ESL for MTBE is 5 ug/l.

- 1. TPH-g was detected in all three-grab groundwater samples at 95 ug/l (B-1), 53 ug/l (B-2), and 350 ug/l (B-3).
- 2. Benzene was detected in one of the three-grab groundwater samples (B-3) at 7.5 ug/l.
- 3. Toluene was not detected in any of the three grab groundwater samples.
- 4. Ethyl-Benzene was detected in one of the three-grab groundwater sample (B-3) at 3.4 ug/l.
- 5. Total Xylenes were detected in two of the three-grab groundwater samples at 1.1 ug/l (B-1) and 1 ug/l (B-3).
- 6. MTBE was detected in two of the three-grab groundwater samples at 2.7 ug/l (B-1) and 2.3 ug/l (B-2).

The result for B-3 is above the ESL for TPH-g. B-1 and B-2 results are below the ESL for TPHgro. The result for Benzene in B-3 is above the ESL. The result for Ethyl-Benzene in B-3 is below the ESL. The results for total Xylenes in B-1 and B-3 are below the ESL, while MTBE in B-1 and B-2 are below the ESL.

RECOMMENDATIONS

Only the 7.5-fbg-soil sample from B-3 contains concentrations for TPH-gro and Benzene that exceed ESLs. All other compounds tested are below their ESLs for both soil and groundwater. With this in mind, the site should be closed due to:

- 1. Source has been removed,
- 2. Natural-degradation of these compounds has been shown to work at sites in the Bay Area and has been recommended for sites of low-risk⁸,
- 3. The area has been covered with a barrier (concrete) thereby retarding the percolation of surface water from rainfall, and
- 4. When you consider the use of this water as a drinking water, it is restricted by sanitary and treatment requirements.

Therefore, the application of beneficial uses or non-degradation to groundwater in this area would seem to be too restrictive, and has been stated so by others in Senate Bill 1764 Advisory Committee Recommendations Report.⁹

⁸ LLNL Reports, 1995.

⁹ Section 8 – Beneficial Use Designations and Water Quality Objectives, pp 12.

iMac-HD:Users:Shared:TCG:A-PROJECTS:W.E. Lyons:055101:Report:055101(TR).doc



REFERENCES

- California Code of Regulations; Title 8; Department of Industrial Relations California Occupational Safety and Health Regulations (Title 8).
- California Code of Regulations; Title 22: Social Security; Division 4: Environmental Health and Division 4.5: Chapter 11: Identification of Hazardous Waste; article 3: Characterization of Hazardous Waste (Title 22).
- Code of Federal Regulations; Title 29; part 1910: Occupational Safety and Health Standards (29 CFR).
- Code of Federal Regulations; Title 40; part 261; subpart B Criteria for identifying the Characteristics of Hazardous Waste and for Listing Hazardous Waste, and subpart C Characteristics of Hazardous Waste (40 CFR).
- Designated Level Methodology for Waste Classification and Cleanup Level Determination; California Regional Water Quality Control Board; Central Valley Region (Marshack Document).
- Dragun & Chiasson, 1991, Elements in North American Soils.
- Lawrence Livermore National Laboratory, 1995, Recommendations To improve the Cleanup Process for California's Leaking Underground Fuels Tanks (LUFTs), LLNL, 16 October, 1995.
- _____, 1995, California Leaking Underground Fuel Tank (LUFT) Historical Case Analyses LLNL, 16 November 1995.
- Scott, 1995, Background Metal Concentrations in Soil in Northern Santa Clara County, California.
- Senate Bill 1764 Advisory Committee Recommendations Report Regarding California's Underground Storage Tank Program, 31 May 1996.
- State Water Resources Control Board, 1995, Letter regarding Lawrence Livermore National Laboratory (LLNL) Report on Leaking Underground Storage Tank (UST) Cleanup, 8 December 1995.
- The Consulting Group, 2002, *Table: Background Levels for Metals*, State of California, September 2002.



_____, 2005, *Workplan for Drive-Sampling & Analysis* at 50 Hegenberger Loop, Oakland, California, 10 August 2005.

CERTIFICATION AND LIMITATION

This report has been prepared by the staff of The Consulting Group (TCG) under the supervision of our registered engineer whose stamp and signature appear below.

This report has been prepared by TCG for the exclusive use of TCG and W. E. Lyons (client) and not for use by any other party. Any use by a third party of any of the information contained in this report shall be at their own risk and shall constitute a release and an agreement to defend and indemnify TCG from and against any and all liability in connection therewith whether arising out of TCG's negligence or otherwise.

All interpretations, conclusions, and recommendations are based solely on information gathered during this investigative stage and on no other unspecified information. This report is prepared as a tool for the client to use in determining the condition of the site. This report makes no certification, either implied or otherwise, that the site is free from contamination; it simply reports the findings of the study. Soil sampling (contrary to water sampling), if performed, is so sample specific that if contaminants are not found in a sample it does not universally suggest that there are none of these contaminants present at the site.

The results and findings contained in this report are based on certain information from sources outside the control of TCG. While exercising all reasonable diligence in the acceptance and use of information provided, TCG does not warrant or guarantee the accuracy thereof. The report was developed specifically for this project (50 Hegenberger Loop, Oakland, California) and should not be used for any other site.

Copyright law covers this report. Any reproduction, either in total or in part, without the permission of TCG is prohibited.



Tables:	1 – Petroleum Hydrocarbon Analytical Results – Soil 2 - Petroleum Hydrocarbon Analytical Results – Water
Figures:	 Site Location Map Site Layout Map w/Proposed Drive-Sampling Locations Boring Locations w/Cross-section Line Idealized Cross-Section A - A' Lithology Cross-Section A - A' Color Guide & Analyzed Sample Locations Cross-Section A - A' Color Guide & Volatile Hydrocarbons Results (mg/kg) Idealized Cross-Section A - A' Lithology & Grab Groundwater Sample Results (ug/l)
Attachment	 Selected Standard Operating Procedures Boring Permit

2 – Boring Permit3 – Laboratory Results and COC Forms



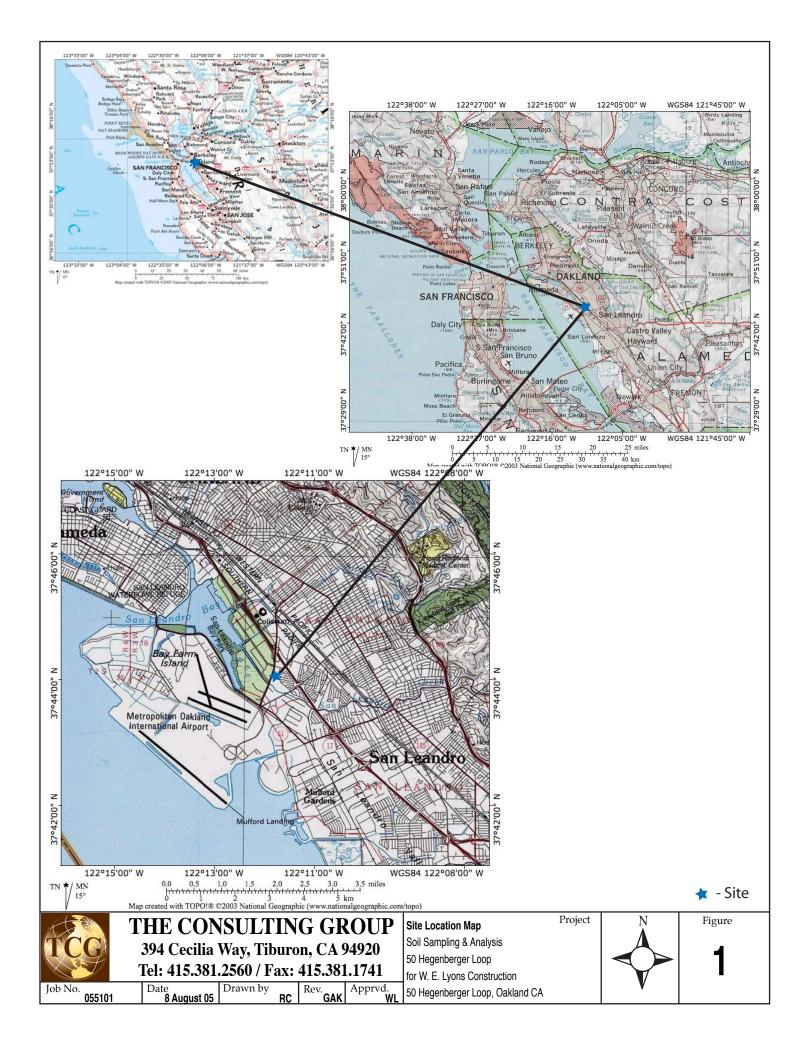
TABLES

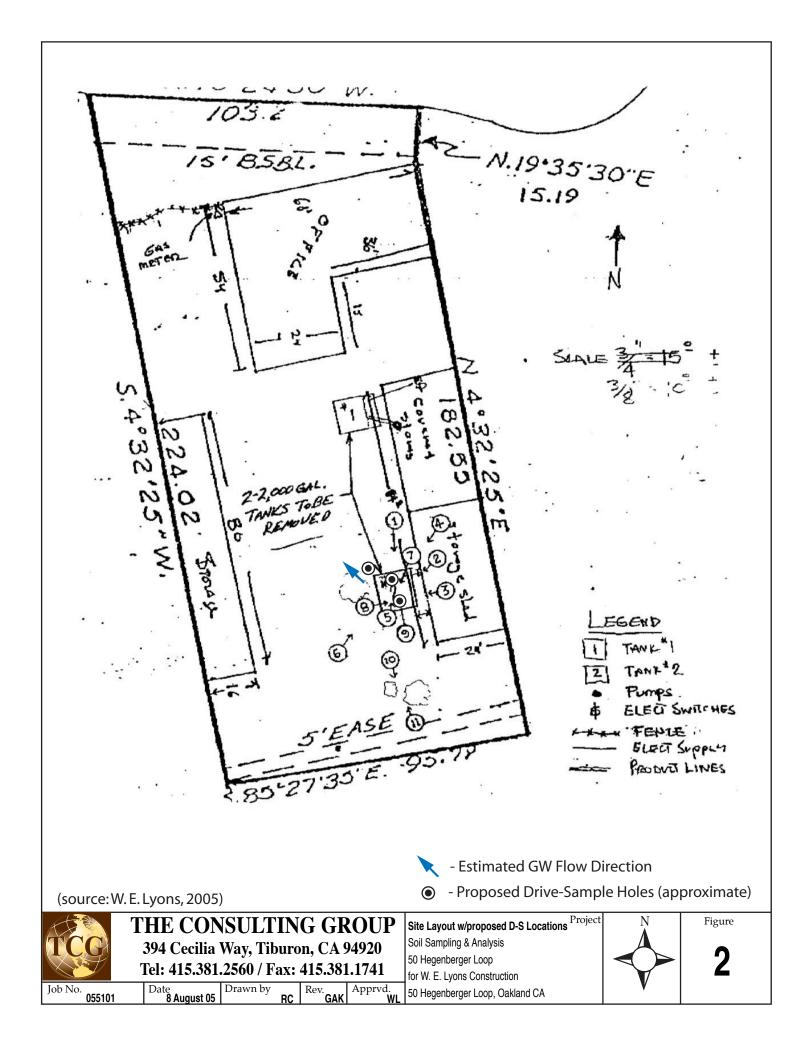
TABLE 1 - PETROLEUM HYDROCARBONS ANALYTICAL RESULTS Site Closure Process Progran - Soil Sampling and Analysis W. E. Lyons, 50 Hegenberger Loop, Oakland, CA TCG Project #055101										
Sample #	B-1-5	B-1-13	B-1-15.5	B-2-2.5	B-2-8.5	B-2-12	B-3-3.5	B-3-7.5	B-3-10	B-3-13
Date	6-Dec-2005	6-Dec-2005	6-Dec-2005	6-Dec-2005	6-Dec-2005	6-Dec-2005	6-Dec-2005	6-Dec-2005	6-Dec-2005	6-Dec-2005
Depth (ft)	5.00	13.00	15.60	2.50	8.50	12.00	3.50	7.50	10.00	13.00
Matrix	Soil	Soil	Soil	Soil	Soil	Soil	Soil	Soil	Soil	Soil
Petroleum Hydrocarbons (mg/kg)										
TPH-g 1.3 ND(0.94) ND(1) ND(0.85) 1.2 2.6 5.3 690 3.1 2.9 Aromatics (mg/kg)										
Benzene	ND(0.0046)		ND(0.005)	ND(0.0043)	ND(0.0043)	ND(0.0045)		(/	(/	ND(0.0043)
Toluene			ND(0.005)	ND(0.0043)	ND(0.0043)	ND(0.0045)		(2.2.2.)	1	ND(0.0043)
Ethyl-benzene		· · · · · · · · · · · · · · · · · · ·	ND(0.005)	ND(0.0043)	ND(0.0043)	ND(0.0045)	ND(0.0044)	8.3		0.014
Total Xylenes		· · · · · · · · · · · · · · · · · · ·	ND(0.01)	ND(0.0085)	ND(0.0086)	ND(0.0091)		1 -1	(/	ND(0.0087)
Methyl tert-Butyl Ether (MTBE)	ND(0.0046)	0.0081	ND(0.005)	ND(0.0043)	ND(0.0043)	ND(0.0045)	ND(0.0044)	ND(0.890)	ND(0.0047)	ND(0.0043)
Notes: B-1-5 = sample desgignation ND = not detected (repoting limit) Results in milligrams per kilogram (mg/kg) Bold = results to be resolved										

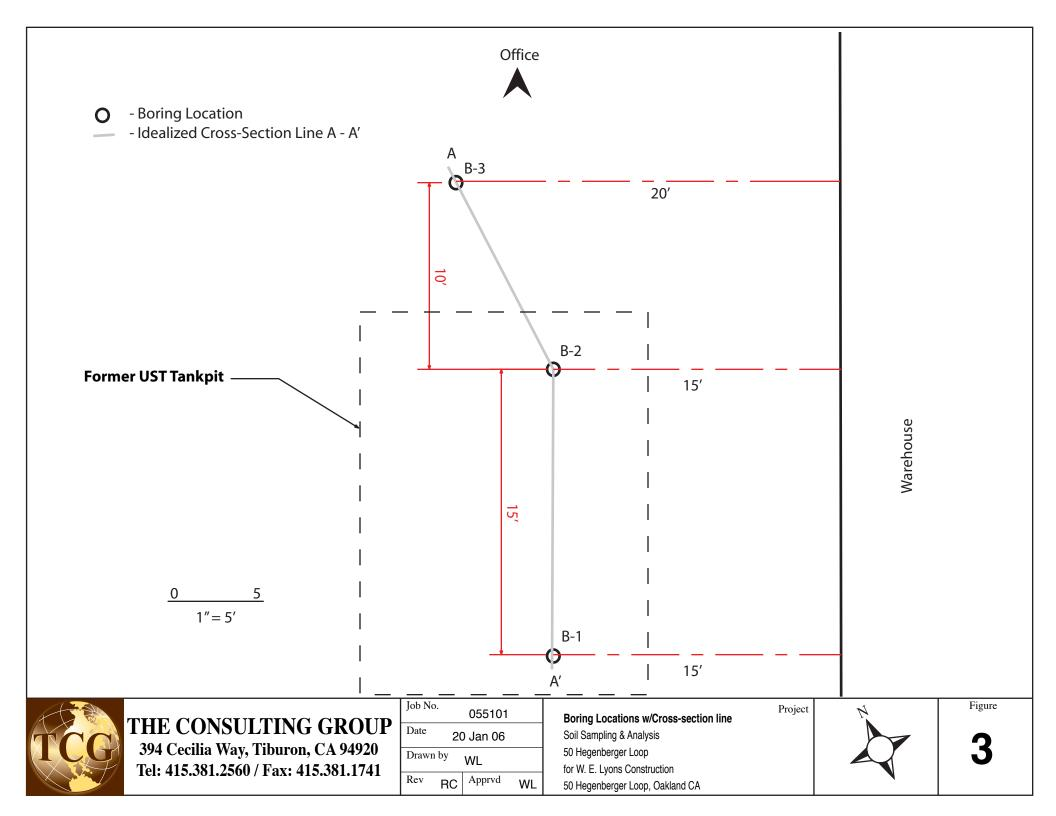
	Site Closure Process Progran - Grab (W. E. Lyons, 50 Hegenb	ARBONS ANALYTICAL RESULTS Groundwater Sampling and Analysis erger Loop, Oakland, CA ect #055101	
Sample #	B1-W	B2-W	B3-W
Date		6-Dec-2005	6-Dec-2005
Matrix	Water	Water	Water
Constituent		Petroleum Hydrocarbons (ug/l)	
TPH-g	95	5	3 350
		Aromatics (ug/l)	
Benzene	ND(0.5)	ND(0.5)	1.4
Toluene	ND(0.5)	ND(0.5)	ND(0.5)
Ethyl-benzene	ND(0.5)	ND(0.5)	3.4
Total Xylenes		ND(1)	1
Methyl tert-Butyl Ether (MTBE)	2.7	2.:	3 ND(0.5)
Notes:	B1-W = sample desgignation ND = not detected (repoting limit) Results in micrograms per liter (ug/l) Bold = results to be resolved		

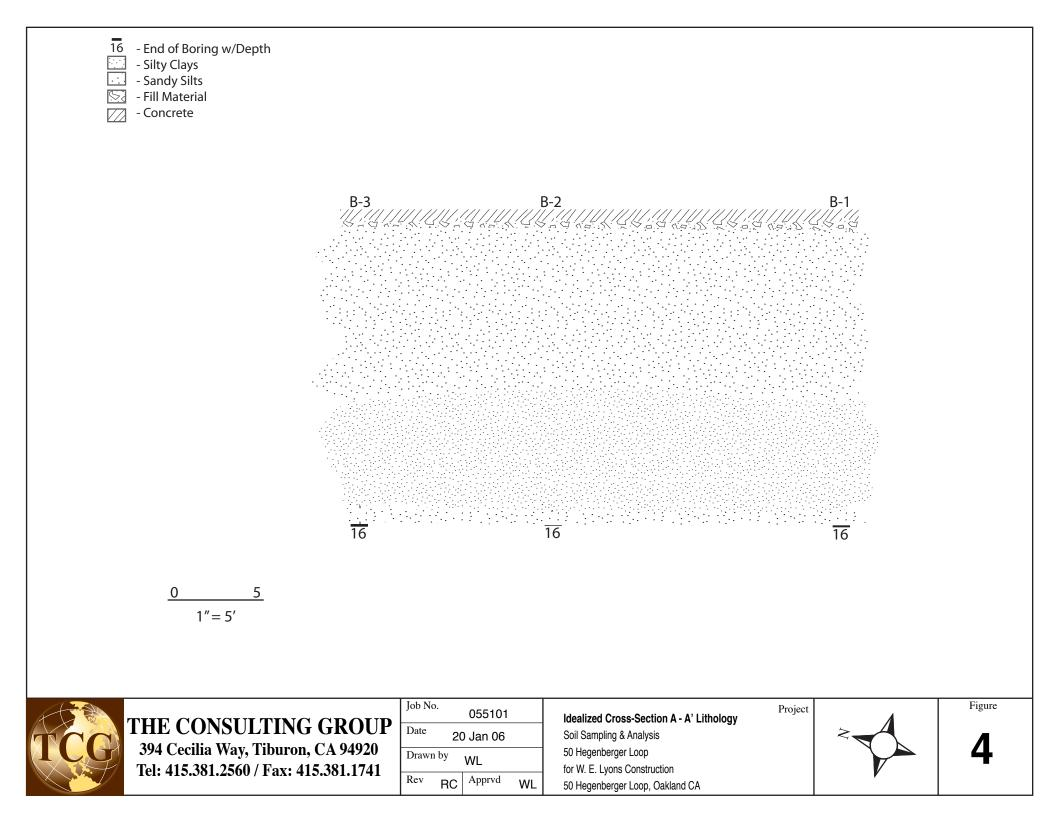


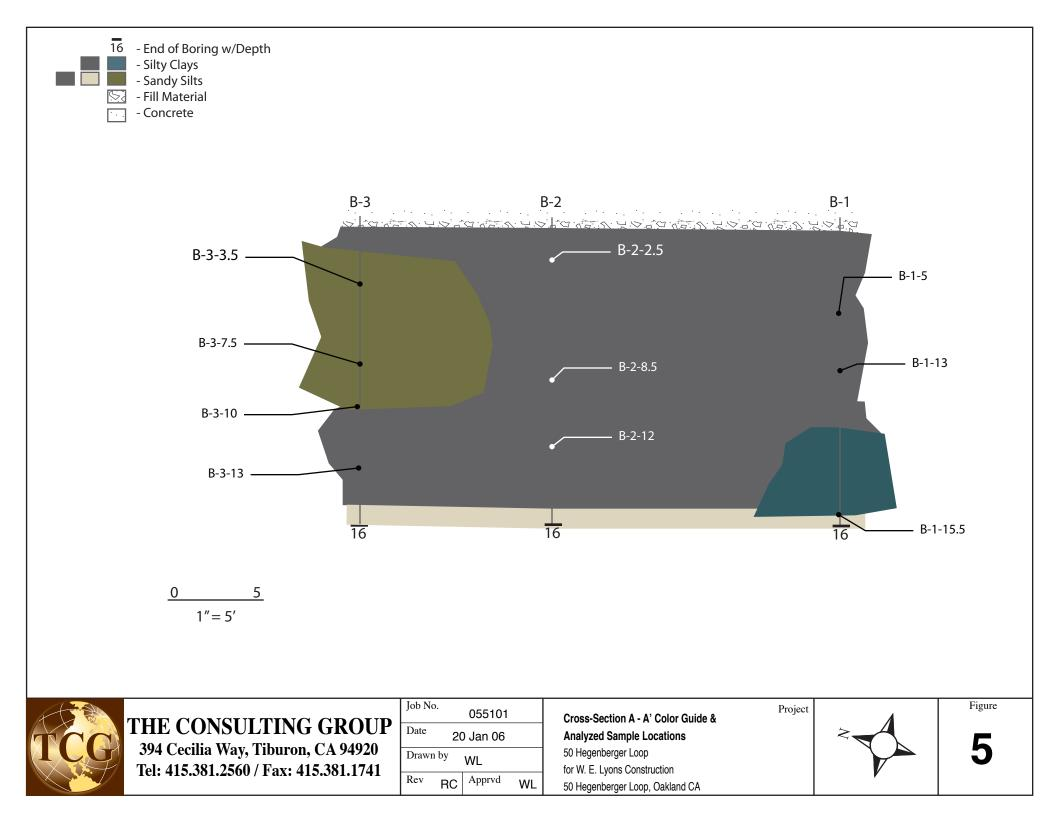
FIGURES

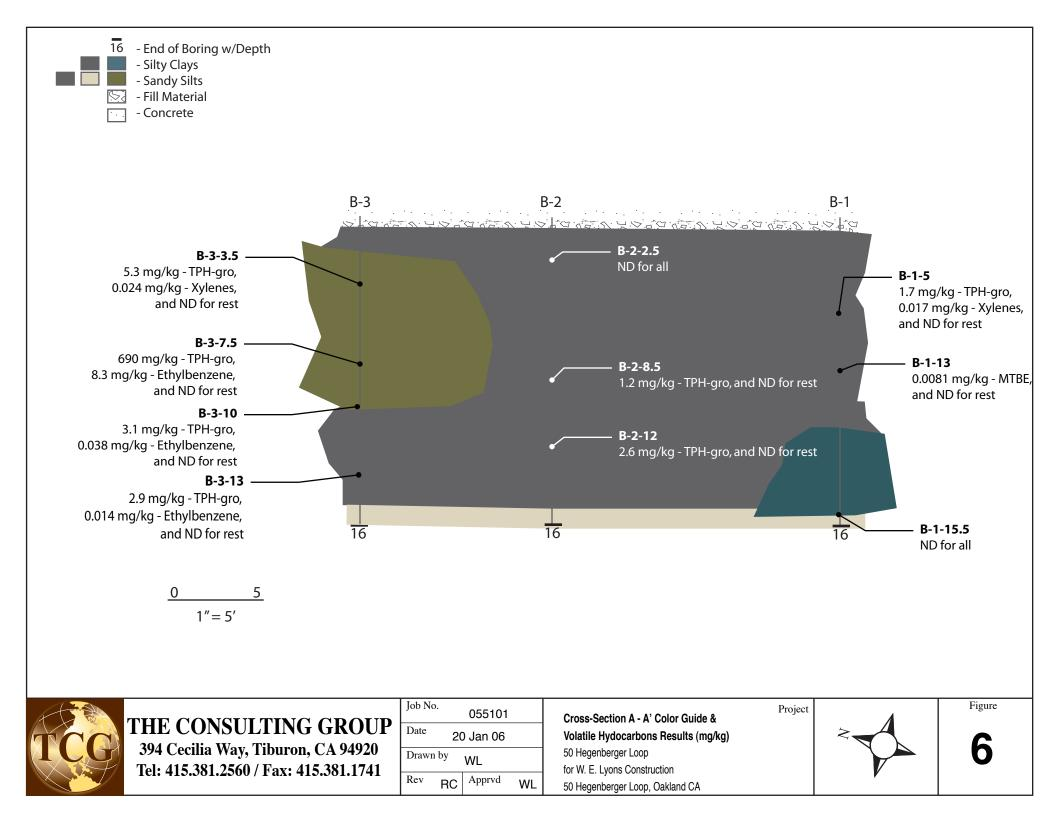


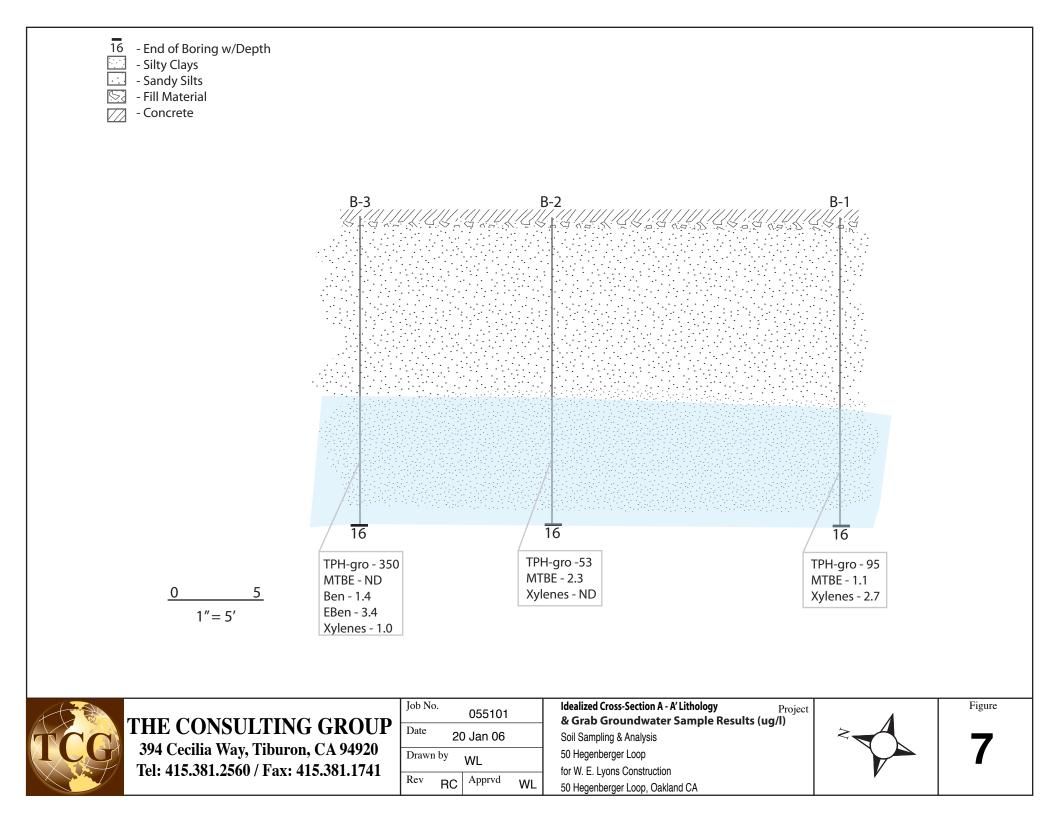














ATTACHMENT 1



SOP 2b – SOIL & GRAB GROUNDWATER SAMPLING WITH GEOPROBE®

Soil samples for chemical analysis are collected in thin-walled Butyrate tubes. The tubes are 4 feet long by 2-inch diameter. The 4-foot core is reviewed and the location of a soil sample is selected by visual observation and photo-ionization detection (PID).

One soil sample collected at each sampling interval is analyzed in the field using a photo ionization detector (PID), a flame ionization detector (FID), or an explosion meter. The purpose of this field analysis is to qualitatively determine the presence or absence of hydrocarbons or halocarbons and to help establish which soil samples will be analyzed at the laboratory. The soil sample is sealed in a zip-lock plastic bag and placed in the sun to enhance volatilization of any hydrocarbons in the sample. The data is recorded on drill logs at the depth corresponding to the sampling point.

Other soil samples are collected to document the lithology and stratigraphy and estimate the relative permeability of the subsurface materials. All drive-sampling equipment are steam-cleaned before use at each site and between holes on-site to minimize the potential for cross-contamination.

The sampling equipment consists of Teflon® or steam-cleaned PVC bailer. Forty-milliliter (ml) glass volatile-organic-analysis (VOA) vials, with Teflon septa, are used as sample containers for volatile organic compound (VOC) analysis. For other analyses, the appropriate EPA-approved sampling containers are used.

The groundwater sample is decanted into each preserved VOA vial in such a manner that there is a meniscus at the top of the vial. The cap is quickly placed over the top of the vial and securely tightened. The VOA vial is then inverted and tapped to see if air bubbles are present. If none are present, the sample is labeled and refrigerated for delivery under chain-of-custody to the laboratory. Label information should include a sample identification number, job identification number, date, time, type of analysis requested, and the sampler's name.

A trip blank is prepared at the laboratory and placed in the transport cooler. It remains with the cooler and is placed on hold pending any anomalous results. A field blank is prepared in the field when sampling equipment is not dedicated. The field blank is prepared after a pump or bailer used in a well is steam-cleaned, before use in a second well, and is analyzed along with the other samples. The field blank demonstrates the quality of in-field cleaning procedures to prevent cross-contamination.

To minimize the potential for cross-contamination between wells, all the well purging and water sampling equipment that is not dedicated to a well is triple-rinsed between each well. As a second precautionary measure, samples are collected in order of least to highest concentrations as established by previous analyses.



All the soil is put in DOT-approved drums (drilling cuttings) for storage pending analytical results. Once results are available, soil disposal is determined. The soil is disposed of at the appropriate landfill(s) or re-used according to State, regional and/or local requirements.

Drive-sample holes that will not be completed as monitoring wells are destroyed, following the guidelines of the State of California Department of Water Resources Bulletin 74-90, and any local guidelines or regulations.



SOP-8 - LIQUID LEVEL GAUGING USING WATER LEVEL METER OR INTERFACE PROBE

The complete list of field equipment for liquid level gauging is assembled in the Technical office prior to departure to the field. This includes the probe(s), light filter(s), and product bailer(s) to be used for liquid levels (tested in test well before departure). The field kit also includes cleaning supplies (buckets, TSP, spray bottles, and deionized water) to clean the equipment between gauging wells.

When using the water level probe to gauge liquid levels, the probe tip is lowered into the well until the unit sounds. The top-of-casing (TOC) point is determined. This point is marked with a dot or a groove, is an obvious high point on the casing, or is the north side of the casing. The place on the probe-cord that corresponds with this TOC point is marked and an engineer's tape is used to measure the distance between the probe end and marking on the cord. This measurement is then recorded on the liquid level data sheet as depth to water (DTW).

When using the interface probe to gauge liquid levels, clamping it to the metal stovepipe or another metal object nearby first grounds the probe. When no ground is available, reproducible measurements can be obtained by clipping the ground lead to the handle of the interface probe case. After grounding the probe, the top of the well casing is fitted with a light filter to insure that sunlight does not interfere with the operation of the probe's optical mechanisms. The probe tip is then lowered into the well and submerged in the groundwater. An oscillating (beeping) tone indicates that the probe is in water. The probe is slowly raised until either the oscillating tone ceases or becomes a solid tone. In either case, this is the depth-to-groundwater (DTW) measurement. The solid tone indicates that floating hydrocarbons are present on top of the groundwater. To determine the thickness of the floating hydrocarbons, the probe is slowly raised until the solid tone ceases. This is the depth-to-floating hydrocarbon (DTFH) measurement. The process of lowering and raising the probe must be repeated several times to insure accurate measurements. DTW and DTFH measurements are recorded in hundredths of feet on the liquid level data sheet. When floating hydrocarbons are found in a well, a bottom-loading product bailer must be lowered partially through the water/liquid hydrocarbon interface to confirm the thickness of floating hydrocarbons on the water surface. This measurement is recorded on the data sheet as liquid hydrocarbon thickness (PT).

In order to avoid cross contamination of wells during the liquid level gauging process, wells are gauged in a clean to dirty order (where this information is available). In addition, any gauging equipment is cleaned with TSP and water and thoroughly rinsed with deionized water before daily use, before gauging another well on a site, and at the completion of daily use.



SOP-10 - SAMPLE LABELING & CHAIN-OF-CUSTODY

To ensure correct analysis and integrity of any sample, correct sample labeling and the accompaniment of a chain-of-custody (COC) form with all samples from the field to the designated analytic laboratory is mandatory. The label of a sample must include, at a minimum, the following items:

- Sample identification number
- Location of sample collection
- Date and time of sample collection
- Name of sampler
- Analysis required

Once this data has been put on the sample container, it must be transferred to the COC. A COC accompanies every shipment of samples and establishes the documentation necessary to trace sample possession, as well as evidence of collection, shipment, laboratory receipt, analysis requested and laboratory custody until the time of disposal. The COC form must include, at a minimum, the following items:

- Sample identification number
- Location of sample collection
- Date and time of sample collection
- Analysis required
- Sample type
- Sample container type
- Preservative used, if any
- Names of all samplers
- Signatures of personnel relinquishing and receiving samples
- Laboratory name and address
- Laboratory sample number and log number (recorded by laboratory personnel)
- Company contact name and project number
- Sample condition and temperature (recorded by laboratory personnel)

Sample transfer and shipment is always accompanied by a COC. The initial preparation of the COC occurs in the office and completed in the field by the personnel collecting the samples. Each sample is assigned a unique identification number that represents the specific sampling location. The identification numbers are entered on the COC accompanied by the requested analysis, preservative used, if any, type of sample collected, and type of sample container. Any special instructions are included here.

If the field personnel deliver the samples to the laboratory, they will at that time sign the COC form and relinquish the samples. At this point, the Quality Control Coordinator, or the representative for the laboratory, will check to make sure all samples are present and note the



condition and integrity of each sample. After all samples have been documented as received by the laboratory personnel, they will sign the COC form and issue the delivering personnel a copy. The laboratory with the analytic data report should also return a copy of the signed COC form.

If the samples are delivered by courier, or other commercial carrier, the container of samples shall be sealed, and a custody tape will be applied to the container to seal it and to signal any tampering with the container. The courier will sign the COC taking ownership of the samples that the samplers have relinquished by also signing the COC. The receipt form the courier will be attached to the COC copy retained by the relinquishing personnel and serve as an extension of the COC.

Any changes to a COC must be initialed and copies of the revised COC must be distributed to all appropriate personnel.



ATTACHMENT 2

 $iMac\text{-}HD: Users: Shared: TCG: A\text{-}PROJECTS: W.E.\ Lyons: 055101: Report: 055101(TR). doc$

Alameda County Public Works Agency - Water Resources Well Permit

399 Elmhurst Street Hayward, CA 94544-1395 Telephone: (510)670-6633 Fax:(510)782-1939						
Application Approved Permits Issued:	l on: 12/01/2005 By jamesy W2005-1149	Receipt Number: WR2005-2221 Permits Valid from 12/06/2005 to 12/06/2005				
Application Id: Site Location:	1133287258054 50 Hegenberger Loop, Oakland, CA 94621 12/06/2005	City of Project Site:Oakland				
Project Start Date:		Completion Date:12/06/2005				
Applicant:	The Consulting Group - Sherwood Lovejoy Jr.	Phone: 650-714-4200				
Property Owner:	394 Cecilia Wy, Tiburon, CA 94920 W. E. Lyons	Phone: 510-568-4827				
Client:	50 Hegenberger Lp., Oakland, CA 94612 ** same as Property Owner **					
	Paid By	Total Due: \$200.00 Total Amount Paid: \$200.00 Y: CHECK PAID IN FULL				

Works Requesting Permits:

Borehole(s) for Investigation-Contamination Study - 3 Boreholes Driller: Precision Sampling - Lic #: 636387 - Method: other

Specifications

Permit Number	Issued Dt	Expire Dt	# Boreholes	Hole Diam	Max Depth
W2005-	12/01/2005	03/06/2006		2.00 in.	25.00 ft
1149					

Specific Work Permit Conditions

1. Backfill bore hole by tremie with cement grout or cement grout/sand mixture. Upper two-three feet replaced in kind or with compacted cuttings. All cuttings remaining or unused shall be containerized and hauled off site.

2. Boreholes shall not be left open for a period of more than 24 hours. All boreholes left open more than 24 hours will need approval from Alameda County Public Works Agency, Water Resources Section. All boreholes shall be backfilled according to permit destruction requirements and all concrete material and asphalt material shall be to Caltrans Spec or County/City Codes. No borehole(s) shall be left in a manner to act as a conduit at any time.

3. Permittee shall assume entire responsibility for all activities and uses under this permit and shall indemnify, defend and save the Alameda County Public Works Agency, its officers, agents, and employees free and harmless from any and all expense, cost, liability in connection with or resulting from the exercise of this Permit including, but not limited to, properly damage, personal injury and wrongful death.

4. Applicant shall contact James Yoo for an inspection time at 510-670-6633 at least five (5) working days prior to starting, once the permit has been approved. Confirm the scheduled date(s) at least 24 hours prior to drilling.

5. Copy of approved drilling permit must be on site at all times. Failure to present or show proof of the approved permit application on site shall result in a fine of \$500.00.

6. Permit is valid only for the purpose specified herein. No changes in construction procedures, as described on this permit application. Boreholes shall not be converted to monitoring wells, without a permit application process.

Work Total: \$200.00



ATTACHMENT 3

 $iMac\text{-}HD: Users: Shared: TCG: A\text{-}PROJECTS: W.E.\ Lyons: 055101: Report: 055101(TR). doc$

ANALYTICAL REPORT

Job Number: 720-869-1

Job Description: WE LYONS

For:

TCG (The Consulting Group) 394 Cecilia Way Tiburon, CA 94920-2105

Attention: Mr. Woody Lovejoy

Servider Sidhe

Surinder Sidhu Project Manager I ssidhu@stl-inc.com 12/23/2005

METHOD SUMMARY

Client: TCG (The Consulting Group)

on	Lab Location	Method	Preparation Method
Solid			
ganic Compounds by GC/MS	STL-SF	SW846 8260	ЭВ
Purge and Trap for Solids	STL-SF		SW846 5030B
Purge-and-Trap for Aqueous Samples/High	STL-SF		SW846 5030B
Water			
ganic Compounds by GC/MS	STL-SF	SW846 8260	ЭВ
Purge-and-Trap	STL-SF		SW846 5030B
nated Organics using GC/FID -Modified (Diesel anics)	STL-SF	SW846 8015	5B
Separatory Funnel Liquid-Liquid Extraction	STL-SF		SW846 3510C
Silica Gel Cleanup	STL-SF		SW846 3630C
	Solid ganic Compounds by GC/MS Purge and Trap for Solids Purge-and-Trap for Aqueous Samples/High Water ganic Compounds by GC/MS Purge-and-Trap nated Organics using GC/FID -Modified (Diesel anics) Separatory Funnel Liquid-Liquid Extraction	Solid ganic Compounds by GC/MS STL-SF Purge and Trap for Solids STL-SF Purge-and-Trap for Aqueous Samples/High STL-SF Water Stl-SF ganic Compounds by GC/MS STL-SF purge-and-Trap STL-SF purge-and-Trap STL-SF nated Organics using GC/FID -Modified (Diesel STL-SF STL-SF anics) Separatory Funnel Liquid-Liquid Extraction STL-SF	Solid ganic Compounds by GC/MS STL-SF SW846 8260 Purge and Trap for Solids STL-SF SW846 8260 Purge-and-Trap for Aqueous Samples/High STL-SF STL-SF Water STL-SF SW846 8260 ganic Compounds by GC/MS STL-SF SW846 8260 Purge-and-Trap STL-SF SW846 8019 mated Organics using GC/FID -Modified (Diesel STL-SF SW846 8019 anics) Separatory Funnel Liquid-Liquid Extraction STL-SF SW846 8019

LAB REFERENCES:

STL-SF = STL-San Francisco

METHOD REFERENCES:

SW846 - "Test Methods For Evaluating Solid Waste, Physical/Chemical Methods", Third Edition, November 1986 And Its Updates.

SAMPLE SUMMARY

Lab Sample ID	Client Sample ID	Client Matrix	Date/Time Sampled	Date/Time Received
720-869-1	B-1-5	Solid	12/06/2005 0000	12/07/2005 1900
720-869-2	B-1-13	Solid	12/06/2005 0000	12/07/2005 1900
720-869-3	B-1-15.5	Solid	12/06/2005 0000	12/07/2005 1900
720-869-4	B-2-2.5	Solid	12/06/2005 0000	12/07/2005 1900
720-869-5	B-2-8.5	Solid	12/06/2005 0000	12/07/2005 1900
720-869-6	B-2-12	Solid	12/06/2005 0000	12/07/2005 1900
720-869-7	B-3-3.5	Solid	12/06/2005 0000	12/07/2005 1900
720-869-8	B-3-7.5	Solid	12/06/2005 0000	12/07/2005 1900
720-869-9	B-3-10	Solid	12/06/2005 0000	12/07/2005 1900
720-869-10	B-3-13	Solid	12/06/2005 0000	12/07/2005 1900
720-869-11	B1-W	Water	12/06/2005 0000	12/07/2005 1900
720-869-12	B2-W	Water	12/06/2005 0000	12/07/2005 1900
720-869-13	B3-W	Water	12/06/2005 0000	12/07/2005 1900

Job Number: 720-869-1

Client Sample ID:	B-1-5			
Lab Sample ID:	720-869-1			Date Sampled: 12/06/2005 0000
Client Matrix:	Solid			Date Received: 12/07/2005 1900
	8260E	Volatile Orga	anic Compounds by	GC/MS
Method: Preparation: Dilution: Date Analyzed: Date Prepared:	8260B 5030B 1.0 12/13/2005 2301 12/13/2005 2301	Analysi	s Batch: 720-3029	Instrument ID: Saturn 2100 Lab File ID: d:\data\200512\121305\720- Initial Weight/Volume: 5.39 g Final Weight/Volume: 10 mL
Analyte	DryWt	Corrected: N	Result (ug/Kg)	Qualifier RL
Benzene			ND	4.6
Ethylbenzene			ND	4.6
Toluene			ND	4.6
MTBE			ND	4.6
Xylenes, Total			17	9.3
Gasoline Range O	rganics (GRO)-C5-C12	2	1300	930
Surrogate			%Rec	Acceptance Limits
Toluene-d8			95	70 - 130
1,2-Dichloroethane	e-d4		99	60 - 140

Client: TCG (The Consulting Group)

Job Number: 720-869-1

Client Sample ID	: B-1-13			
Lab Sample ID:	720-869-2			Date Sampled: 12/06/2005 0000
Client Matrix:	Solid			Date Received: 12/07/2005 1900
	8260	B Volatile Orga	anic Compounds by	GC/MS
Method: Preparation: Dilution: Date Analyzed: Date Prepared:	8260B 5030B 1.0 12/13/2005 2328 12/13/2005 2328	Analysi	s Batch: 720-3029	Instrument ID: Saturn 2100 Lab File ID: d:\data\200512\121305\720- Initial Weight/Volume: 5.34 g Final Weight/Volume: 10 mL
Analyte	DryW	t Corrected: N	Result (ug/Kg)	Qualifier RL
Benzene			ND	4.7
Ethylbenzene			ND	4.7
Toluene			ND	4.7
MTBE			8.1	4.7
Xylenes, Total			ND	9.4
Gasoline Range O	rganics (GRO)-C5-C1	2	ND	940
Surrogate			%Rec	Acceptance Limits
Toluene-d8			96	70 - 130
1,2-Dichloroethan	e-d4		97	60 - 140

Client: TCG (The Consulting Group)

Job Number: 720-869-1

Client Sample ID:	B-1-15.5			
Lab Sample ID: Client Matrix:	720-869-3 Solid			Date Sampled:12/06/20050000Date Received:12/07/20051900
	8260E	Volatile Orga	nic Compounds by	GC/MS
Method: Preparation: Dilution: Date Analyzed: Date Prepared:	8260B 5030B 1.0 12/13/2005 0915 12/13/2005 0915	Analysi	s Batch: 720-3029	Instrument ID: Saturn 2100 Lab File ID: d:\data\200512\121305\` Initial Weight/Volume: 5.02 g Final Weight/Volume: 10 mL
Analyte	DryWt	Corrected: N	Result (ug/Kg)	Qualifier RL
Benzene			ND	5.0
Ethylbenzene			ND	5.0
Toluene			ND	5.0
MTBE			ND	5.0
Xylenes, Total			ND	10
Gasoline Range O	rganics (GRO)-C5-C12	2	ND	1000
Surrogate			%Rec	Acceptance Limits
Toluene-d8			94	70 - 130

Job Number: 720-869-1

Client Sample ID:	B-2-2.5			
Lab Sample ID:	720-869-4			Date Sampled: 12/06/2005 0000
Client Matrix:	Solid			Date Received: 12/07/2005 1900
	8260)B Volatile Orga	anic Compounds by	GC/MS
Method:	8260B	Analysi	s Batch: 720-3029	Instrument ID: Saturn 2100
Preparation:	5030B			Lab File ID: d:\data\200512\121305\720-
Dilution:	1.0			Initial Weight/Volume: 5.85 g
Date Analyzed:	12/13/2005 2354			Final Weight/Volume: 10 mL
Date Prepared:	12/13/2005 2354			
Analyte	Dpd	Vt Corrected: N	Result (ug/Kg)	Qualifier RL
Benzene	Diyv	VI Conecieu. N	ND	4.3
Ethylbenzene			ND	4.3
Toluene			ND	4.3
MTBE			ND	4.3
Xylenes, Total			ND	8.5
	rganics (GRO)-C5-C	12	ND	850
			%Rec	Acceptance Limits
Surrogate				
Surrogate Toluene-d8			80	70 - 130

Client: TCG (The Consulting Group)

Method:

Dilution:

Analyte

Benzene

Toluene

MTBE

Job Number: 720-869-1 **Client Sample ID:** B-2-8.5 Lab Sample ID: 720-869-5 Date Sampled: 12/06/2005 0000 Client Matrix: Solid Date Received: 12/07/2005 1900 8260B Volatile Organic Compounds by GC/MS Analysis Batch: 720-3029 8260B Instrument ID: Saturn 2100 5030B d:\data\200512\121305\720-Preparation: Lab File ID: 1.0 Initial Weight/Volume: 5.80 g Date Analyzed: 12/14/2005 0020 Final Weight/Volume: 10 mL Date Prepared: 12/14/2005 0020 DryWt Corrected: N Result (ug/Kg) Qualifier RL 4.3 ND Ethylbenzene ND 4.3 ND 4.3 ND 4.3 Xylenes, Total ND 8.6 860

Gasoline Range Organics (GRO)-C5-C12 1200 %Rec Surrogate Acceptance Limits Toluene-d8 83 70 - 130 1,2-Dichloroethane-d4 60 - 140 91

Job Number: 720-869-1

Client: TCG (The Consulting Group)

1.0

Client Sample ID:

Lab Sample ID:

Client Matrix:

Method:

Dilution:

Preparation:

Date Analyzed:

Date Prepared:

B-2-12 Date Sampled: 12/06/2005 0000 720-869-6 Solid Date Received: 12/07/2005 1900 8260B Volatile Organic Compounds by GC/MS 8260B Analysis Batch: 720-3029 Instrument ID: Saturn 2100 5030B Lab File ID: d:\data\200512\121305\720-Initial Weight/Volume: 5.50 g 12/14/2005 0046 Final Weight/Volume: 10 mL 12/14/2005 0046

Analyte D	ryWt Corrected: N	Result (ug/Kg)	Qualifier	RL
Benzene		ND		4.5
Ethylbenzene		ND		4.5
Toluene		ND		4.5
MTBE		ND		4.5
Xylenes, Total		ND		9.1
Gasoline Range Organics (GRO)-C5	-C12	2600		910
Surrogate		%Rec		Acceptance Limits
Toluene-d8		90		70 - 130
1,2-Dichloroethane-d4		88		60 - 140

Client: TCG (The Consulting Group)

Job Number: 720-869-1

Client Sample ID:	B-3-3.5					
Lab Sample ID: Client Matrix:	720-869-7 Solid				Date Sampled: Date Received:	12/06/2005 0000 12/07/2005 1900
	8260)B Volatile Orga	anic Compounds by	GC/MS		
Method: Preparation: Dilution: Date Analyzed: Date Prepared:	8260B 5030B 1.0 12/14/2005 0112 12/14/2005 0112	Analysi	s Batch: 720-3029			-
Analyte	DryV	Vt Corrected: N	Result (ug/Kg)	Qualifie	er	RL
Benzene			ND			4.4
Ethylbenzene			ND			4.4
Toluene			ND			4.4
MTBE			ND			4.4
Xylenes, Total			24			8.9
Gasoline Range Or	rganics (GRO)-C5-C	12	5300			890
Surrogate			%Rec		Accept	ance Limits
Toluene-d8			87		70 - 1	30
1,2-Dichloroethane	e-d4		90		60 - 1	40

Client: TCG (The Consulting Group)

Job Number: 720-869-1

Client Sample ID): B-3-7.5		
Lab Sample ID:	720-869-8		Date Sampled: 12/06/2005 0000
Client Matrix:	Solid		Date Received: 12/07/2005 1900
	8260B V	olatile Organic Compounds by G	GC/MS
Method:	8260B	Analysis Batch: 720-3275	Instrument ID: Varian 3900E
Preparation:	5030B-Medium	Prep Batch: 720-3458	Lab File ID: c:\varianws\data\200512\12
Dilution:	200		Initial Weight/Volume: 5.59 g
Date Analyzed:	12/17/2005 1622		Final Weight/Volume: 10 mL
Date Prepared:	12/15/2005 1739		
Analyte	DrvWt C	orrected: N Result (ug/Kg)	Qualifier RL
Benzene	,	ND	890
Ethylbenzene		8300	890
Toluene		ND	890
MTBE		ND	890
Xylenes, Total		ND	1800
Gasoline Range C	Organics (GRO)-C5-C12	690000	180000
Surrogate		%Rec	Acceptance Limits
Toluene-d8		99	70 - 130
1,2-Dichloroethar	no. d4	100	60 - 140

Job Number: 720-869-1

Client Sample ID:	B-3-10			
Lab Sample ID:	720-869-9			Date Sampled: 12/06/2005 0000
Client Matrix:	Solid			Date Received: 12/07/2005 1900
	8260E	Volatile Organ	ic Compounds by	GC/MS
Method:	8260B	Analysis	Batch: 720-3029	Instrument ID: Saturn 2100
Preparation:	5030B			Lab File ID: d:\data\200512\121305\720-
Dilution:	1.0			Initial Weight/Volume: 5.32 g
Date Analyzed:	12/14/2005 0139			Final Weight/Volume: 10 mL
Date Prepared:	12/14/2005 0139			
Analyte	DryWt	Corrected: N	Result (ug/Kg)	Qualifier RL
Benzene			ND	4.7
Ethylbenzene			38	4.7
Toluene			ND	4.7
MTBE			ND	4.7
Xylenes, Total			ND	9.4
Gasoline Range O	rganics (GRO)-C5-C12	2	3100	940
			%Rec	Acceptance Limits
Surrogate			/01/00	
Surrogate Toluene-d8			96	70 - 130

Client: TCG (The Consulting Group)

Job Number: 720-869-1

Client Sample ID	: B-3-13			
Lab Sample ID: Client Matrix:	720-869-10 Solid			Date Sampled:12/06/20050000Date Received:12/07/20051900
	8260B	Volatile Orga	nic Compounds by	GC/MS
Method: Preparation: Dilution: Date Analyzed: Date Prepared:	8260B 5030B 1.0 12/14/2005 0205 12/14/2005 0205	Analysi	s Batch: 720-3029	Instrument ID: Saturn 2100 Lab File ID: d:\data\200512\121305\720 Initial Weight/Volume: 5.75 g Final Weight/Volume: 10 mL
Analyte	DryWt	Corrected: N	Result (ug/Kg)	Qualifier RL
Benzene			ND	4.3
Ethylbenzene			14	4.3
Toluene			ND	4.3
MTBE			ND	4.3
Xylenes, Total			ND	8.7
Gasoline Range O	rganics (GRO)-C5-C12		2900	870
Surrogate			%Rec	Acceptance Limits
Toluene-d8			88	70 - 130
1,2-Dichloroethan			85	60 - 140

Job Number: 720-869-1

Client Sample ID	: B1-W		
Lab Sample ID:	720-869-11		Date Sampled: 12/06/2005 0000
Client Matrix:	Water		Date Received: 12/07/2005 1900
	8260B Vo	platile Organic Compounds by	GC/MS
Method:	8260B	Analysis Batch: 720-3202	Instrument ID: Varian 3900C
Preparation:	5030B		Lab File ID:c:\saturnws\data\200512\12
Dilution:	1.0		Initial Weight/Volume:
Date Analyzed:	12/15/2005 1116		Final Weight/Volume: 10 mL
Date Prepared:	12/15/2005 1116		
Analyte		Result (ug/L)	Qualifier RL
Benzene		ND	0.50
Ethylbenzene		ND	0.50
Toluene		ND	0.50
MTBE		2.7	0.50
Xylenes, Total		1.1	1.0
Gasoline Range O	organics (GRO)-C5-C12	95	50
Surrogate		%Rec	Acceptance Limits
Toluene-d8		105	77 - 121
1,2-Dichloroethan	e-d4	111	73 - 130

Job Number: 720-869-1

Client Sample ID	: B2-W		
Lab Sample ID:	720-869-12		Date Sampled: 12/06/2005 0000
Client Matrix:	Water		Date Received: 12/07/2005 1900
	8260B Vo	latile Organic Compounds by	GC/MS
Method: Preparation: Dilution: Date Analyzed: Date Prepared:	8260B 5030B 1.0 12/15/2005 1144 12/15/2005 1144	Analysis Batch: 720-3202	Instrument ID: Varian 3900C Lab File ID: c:\saturnws\data\200512\12 Initial Weight/Volume: Final Weight/Volume: 10 mL
Analyte		Result (ug/L)	Qualifier RL
Benzene		ND	0.50
Ethylbenzene		ND	0.50
Toluene		ND	0.50
MTBE		2.3	0.50
Xylenes, Total		ND	1.0
Gasoline Range C	Organics (GRO)-C5-C12	53	50
Surrogate		%Rec	Acceptance Limits
Toluene-d8		104	77 - 121
1,2-Dichloroethan	e-d4	118	73 - 130

Job Number: 720-869-1

Client Sample ID	: B3-W		
Lab Sample ID:	720-869-13		Date Sampled: 12/06/2005 0000
Client Matrix:	Water		Date Received: 12/07/2005 1900
	8260B Vo	platile Organic Compounds by	GC/MS
Method: Preparation: Dilution: Date Analyzed: Date Prepared:	8260B 5030B 1.0 12/15/2005 1212 12/15/2005 1212	Analysis Batch: 720-3202	Instrument ID: Varian 3900C Lab File ID: c:\saturnws\data\200512\12 Initial Weight/Volume: Final Weight/Volume: 10 mL
Analyte		Result (ug/L)	Qualifier RL
Benzene		1.4	0.50
Ethylbenzene		3.4	0.50
Toluene		ND	0.50
MTBE		ND	0.50
Xylenes, Total		1.0	1.0
Gasoline Range C	Organics (GRO)-C5-C12	350	50
Surrogate		%Rec	Acceptance Limits
Toluene-d8		106	77 - 121
1,2-Dichloroethan	ie-d4	113	73 - 130

DATA REPORTING QUALIFIERS

Lab Section

Qualifier

Description

Job Number: 720-869-1

Client: TCG (The Consulting Group)

QC Association Summary

Lab Sample ID	Client Sample ID	Client Matrix	Method	Prep Batch
GC/MS VOA				
Analysis Batch:720-3	3029			
LCS 720-3029/15	Lab Control Spike	Solid	8260B	
LCSD 720-3029/14	Lab Control Spike Duplicate	Solid	8260B	
MB 720-3029/16	Method Blank	Solid	8260B	
720-869-1	B-1-5	Solid	8260B	
720-869-2	B-1-13	Solid	8260B	
720-869-3	B-1-15.5	Solid	8260B	
720-869-3MS	Matrix Spike	Solid	8260B	
720-869-3MSD	Matrix Spike Duplicate	Solid	8260B	
720-869-4	B-2-2.5	Solid	8260B	
720-869-5	B-2-8.5	Solid	8260B	
720-869-6	B-2-12	Solid	8260B	
720-869-7	B-3-3.5	Solid	8260B	
720-869-9	B-3-10	Solid	8260B	
720-869-10	B-3-13	Solid	8260B	
Analysis Batch:720-3	3202			
LCS 720-3202/2	Lab Control Spike	Water	8260B	
LCSD 720-3202/1	Lab Control Spike Duplicate	Water	8260B	
MB 720-3202/3	Method Blank	Water	8260B	
720-869-11	B1-W	Water	8260B	
720-869-12	B2-W	Water	8260B	
720-869-13	B3-W	Water	8260B	
Prep Batch: 720-345	8			
LCS 720-3458/1-A	Lab Control Spike	Solid	5030B	
LCSD 720-3458/2-A	Lab Control Spike Duplicate	Solid	5030B	
MB 720-3458/3-A	Method Blank	Solid	5030B	
720-869-8	B-3-7.5	Solid	5030B	
Analysis Batch:720-3	3275			
LCS 720-3458/1-A	Lab Control Spike	Solid	8260B	720-3458
LCSD 720-3458/2-A	Lab Control Spike Duplicate	Solid	8260B	720-3458
MB 720-3458/3-A	Method Blank	Solid	8260B	720-3458
720-869-8	B-3-7.5	Solid	8260B	720-3458

Client: TCG (The Consulting Group)

Job Number: 720-869-1

QC Association Summary

Lab Sample ID	Client Sample ID	Client Matrix	Method	Prep Batch
GC Semi VOA				
Prep Batch: 720-3035				
LCS 720-3035/2-B	Lab Control Spike	Water	3510C	
LCSD 720-3035/3-B	Lab Control Spike Duplicate	Water	3510C	
MB 720-3035/1-B	Method Blank	Water	3510C	
720-869-11	B1-W	Water	3510C	
720-869-12	B2-W	Water	3510C	
720-869-13	B3-W	Water	3510C	
Analysis Batch:720-3	081			
LCS 720-3035/2-B	Lab Control Spike	Water	8015B	720-3035
LCSD 720-3035/3-B	Lab Control Spike Duplicate	Water	8015B	720-3035
MB 720-3035/1-B	Method Blank	Water	8015B	720-3035
720-869-11	B1-W	Water	8015B	720-3035
720-869-12	B2-W	Water	8015B	720-3035
720-869-13	B3-W	Water	8015B	720-3035

Calculations are performed before rounding to avoid round-off errors in calculated results.

Page 23 of 32

Client: TCG (The Consulting Group)

Method Blank - Batch: 720-3029

Lab Sample ID: MB 720-3029/16

1.0

Date Analyzed: 12/13/2005 2018 Date Prepared: 12/13/2005 2018

Client Matrix: Solid

Dilution:

Method: 826	0B
Preparation:	5030B

Instrument ID: Saturn 2100 Lab File ID: d:\data\200512\121305\mb-Initial Weight/Volume: 5.34 g Final Weight/Volume: 10 mL

Analyte	Result	Qual	RL
Benzene	ND		4.7
Ethylbenzene	ND		4.7
Toluene	ND		4.7
MTBE	ND		4.7
Xylenes, Total	ND		9.4
Gasoline Range Organics (GRO)-C5-C12	ND		940
Surrogate	% Rec	Ace	ceptance Limits
Toluene-d8	92		70 - 130
1,2-Dichloroethane-d4	83		60 - 140

Analysis Batch: 720-3029

Prep Batch: N/A

Units: ug/Kg

Quality Control Results

Job Number: 720-869-1

Quality Control Results

Client: TCG (The Consulting Group)

Job Number: 720-869-1

Laboratory Co Laboratory Co		ry Report - Batch: 720-3029	Method: 8260B Preparation: 5030B
Client Matrix: Dilution:	ID: LCS 720-3029/15 Solid 1.0 12/13/2005 1926 12/13/2005 1926	Analysis Batch: 720-3029 Prep Batch: N/A Units: ug/Kg	Instrument ID: Saturn 2100 Lab File ID: d:\data\200512\121305\ls-s Initial Weight/Volume: 5.23 g Final Weight/Volume: 10 mL
LCSD Lab Sample Client Matrix: Dilution: Date Analyzed: Date Prepared:	e ID: LCSD 720-3029/14 Solid 1.0 12/13/2005 1952 12/13/2005 1952	Analysis Batch: 720-3029 Prep Batch: N/A Units:ug/Kg	Instrument ID: Saturn 2100 Lab File ID: d:\data\200512\121305\ld-so Initial Weight/Volume: 5.39 g Final Weight/Volume: 10 mL
		% Rec.	

Analyte	LCS	LCSD	Limit	RPD	RPD Limit LCS Qual LCSD Qual
Benzene	93	93	69 - 129	3	20
Toluene	95	95	70 - 130	2	20
МТВЕ	106	93	65 - 165	16	20
Surrogate		LCS % Rec	LCSD %	Rec	Acceptance Limits
Toluene-d8		92	97		70 - 130
1,2-Dichloroethane-d4		88	79		60 - 140

Calculations are performed before rounding to avoid round-off errors in calculated results.

Calculations are performed before rounding to avoid round-off errors in calculated results.

Client: TCG (The Consulting Group)

Matrix Spike/ Matrix Spike Duplicate Recovery Report - Batch: 720-3029

Quality Control Results

Job Number: 720-869-1

Method: 8260B Preparation: 5030B

MS Lab Sample ID: Client Matrix: Dilution: Date Analyzed: Date Prepared:	720-869-3 Solid 1.0 12/13/2005 0941 12/13/2005 0941	Analysis Batch: 720-3029 Prep Batch: N/A	Instrument ID: Saturn 2100 Lab File ID: d:\data\200512\121305\72 Initial Weight/Volume: 5.05 g Final Weight/Volume: 10 mL
MSD Lab Sample ID Client Matrix: Dilution: Date Analyzed: Date Prepared:	: 720-869-3 Solid 1.0 12/13/2005 1008 12/13/2005 1008	Analysis Batch: 720-3029 Prep Batch: N/A	Instrument ID: Saturn 2100 Lab File ID: d:\data\200512\121305\720 Initial Weight/Volume: 5.75 g Final Weight/Volume: 10 mL

	<u>%</u>	Rec.				
Analyte	MS	MSD	Limit	RPD	RPD Limit	MS Qual MSD Qual
Benzene	82	81	69 - 129	14	20	
Toluene	84	84	70 - 130	13	20	
MTBE	80	88	65 - 165	4	20	
Surrogate		MS % Rec	MSD %	% Rec	Acce	eptance Limits
Toluene-d8		95	91		70	0 - 130
1,2-Dichloroethane-d4		77	77		60	0 - 140

Page 25 of 32

Calculations are performed before rounding to avoid round-off errors in calculated results.

Client: TCG (The Consulting Group)

Method Blank - Batch: 720-3202

Lab Sample ID:	MB 720-3202/3	Analysis Batch: 720-3202
Client Matrix:	Water	Prep Batch: N/A
Dilution:	1.0	Units: ug/L
Date Analyzed:	12/15/2005 1006	
Date Prepared:	12/15/2005 1006	

Quality Control Results

Job Number: 720-869-1

Method: 8260B Preparation: 5030B

Instrument ID: Varian 3900C Lab File ID: c:\saturnws\data\200512\12 Initial Weight/Volume: Final Weight/Volume: 10 mL

Analyte	Result	Qual	RL
Benzene	ND		0.50
Ethylbenzene	ND		0.50
Toluene	ND		0.50
MTBE	ND		0.50
Xylenes, Total	ND		1.0
Gasoline Range Organics (GRO)-C5-C12	ND		50
Surrogate	% Rec	Acceptance Limit	S
Toluene-d8	107	77 - 121	
1,2-Dichloroethane-d4	111	73 - 130	

Page 26 of 32

Client: TCG (The Consulting Group)

Quality Control Results

Job Number: 720-869-1

Laboratory Con Laboratory Con	ntrol/ ntrol Duplicate Recove	ry Report - Batch:	720-3202	Method: 8260B Preparation: 5030B
LCS Lab Sample Client Matrix: Dilution: Date Analyzed: Date Prepared:	ID: LCS 720-3202/2 Water 1.0 12/15/2005 0911 12/15/2005 0911	Analysis Batch: 7 Prep Batch: N/A Units: ug/L	720-3202	Instrument ID: Varian 3900C Lab File ID: c:\saturnws\data\200512\12 Initial Weight/Volume: Final Weight/Volume: 10 mL
LCSD Lab Sample Client Matrix: Dilution: Date Analyzed: Date Prepared:	e ID: LCSD 720-3202/1 Water 1.0 12/15/2005 0938 12/15/2005 0938	Analysis Batch: 7 Prep Batch: N/A Units:ug/L	720-3202	Instrument ID: Varian 3900C Lab File ID: c:\saturnws\data\200512\121 Initial Weight/Volume: Final Weight/Volume: 10 mL
		<u>% Rec.</u>	1.1.2.11	

Analyte	LCS	LCSD	Limit	RPD	RPD Limit LCS Qual LCSD Qual	I
Benzene	108	113	69 - 129	4	25	-
Toluene	103	112	70 - 130	8	25	
МТВЕ	104	108	65 - 165	4	25	
Surrogate		LCS % Rec	LCSD %	Rec	Acceptance Limits	
Toluene-d8		106	111		77 - 121	
1,2-Dichloroethane-d4		108	106		73 - 130	

oratory Co oratory Co		ry Report - Batch: 720-3202	Method: 8260B Preparation: 5030B
•	ID: LCS 720-3202/2	Analysis Batch: 720-3202	Instrument ID: Varian 3900C
Matrix:	Water	Prep Batch: N/A	Lab File ID: c:\saturnws\data\200512\12
on:	1.0	Units: ug/L	Initial Weight/Volume:
Analyzed:	12/15/2005 0911		Final Weight/Volume: 10 mL
Prepared:	12/15/2005 0911		
Lab Sample	e ID: LCSD 720-3202/1	Analysis Batch: 720-3202	Instrument ID: Varian 3900C
Matrix:	Water	Prep Batch: N/A	Lab File ID: c:\saturnws\data\200512\121
on:	1.0	Units: ug/L	Initial Weight/Volume:
Analvzed:	12/15/2005 0938	-	Final Weight/Volume: 10 mL

Calculations are performed before rounding to avoid round-off errors in calculated results.

Calculations are performed before rounding to avoid round-off errors in calculated results.

Client: TCG (The Consulting Group)

Method Blank - Batch: 720-3458

Method: 8260B	
Preparation: 5030B	

Instrument ID: Varian 3900E Lab File ID: c:\varianws\data\200512\12 Initial Weight/Volume: 5 g Final Weight/Volume: 10 mL

Analyte	Result	Qual	RL
Benzene	ND		1000
Ethylbenzene	ND		1000
Toluene	ND		1000
MTBE	ND		1000
Xylenes, Total	ND		2000
Gasoline Range Organics (GRO)-C5-C12	ND		200000
Surrogate	% Rec	Acceptance Limits	
Toluene-d8	119	70 - 130	
1,2-Dichloroethane-d4	128	60 - 140	

Analysis Batch: 720-3275

Prep Batch: 720-3458

Units: ug/Kg

Lab Sample ID: MB 720-3458/3-A

Date Analyzed: 12/15/2005 1737 Date Prepared: 12/15/2005 1739

200

Client Matrix: Solid

Dilution:

Quality Control Results

Job Number: 720-869-1

Quality Control Results

Client: TCG (The Consulting Group)

Job Number: 720-869-1

Laboratory Control/Method: 8260BLaboratory Control Duplicate Recovery Report - Batch: 720-3458Preparation: 5030B

LCS Lab Sample I Client Matrix: Dilution: Date Analyzed: Date Prepared:	D: LCS 720-3458/1-A Solid 200 12/15/2005 1800 12/15/2005 1739	Analysis Batch: 720-3275 Prep Batch: 720-3458 Units: ug/Kg	Instrument ID: Varian 3900E Lab File ID: c:\varianws\data\200512\12 Initial Weight/Volume: 5 g Final Weight/Volume: 10 mL
LCSD Lab Sample Client Matrix: Dilution: Date Analyzed: Date Prepared:	e ID: LCSD 720-3458/2-A Solid 200 12/15/2005 1824 12/15/2005 1739	Analysis Batch: 720-3275 Prep Batch: 720-3458 Units:ug/Kg	Instrument ID: Varian 3900E Lab File ID: c:\varianws\data\200512\121 Initial Weight/Volume: 5 g Final Weight/Volume: 10 mL

	9	6 Rec.					
Analyte	LCS	LCSD	Limit	RPD	RPD Limit	LCS Qual	LCSD Qual
Benzene	129	128	69 - 129	1	20		
Toluene	127	125	70 - 130	2	20		
MTBE	135	130	65 - 165	4	20		
Surrogate	L	CS % Rec	LCSD %	Rec	Acce	otance Limits	6
Toluene-d8	1	27	125		7	0 - 130	
1,2-Dichloroethane-d4	1	36	129		6	0 - 140	

Calculations are performed before rounding to avoid round-off errors in calculated results.

LOGIN SAMPLE RECEIPT CHECK LIST

Client: TCG (The Consulting Group)

Login Number: 869

Question	T/F/NA	Comment
Radioactivity either was not measured or, if measured, is at or below background	NA	
The cooler's custody seal, if present.	NA	
The cooler or samples do not appear to have been compromised or tampered with.	True	
Samples were received on ice.	True	
Cooler Temperature is acceptable.	True	
Cooler Temperature is recorded.	True	
COC is present.	True	
COC is filled out in ink and legible.	True	
COC is filled out with all pertinent information.	True	
There are no discrepancies between the sample IDs on the containers and the COC.	True	
Samples are received within Holding Time.	True	
Sample containers have legible labels.	True	
Containers are not broken or leaking.	True	
Sample collection date/times are provided.	True	
Appropriate sample containers are used.	True	
Sample bottles are completely filled.	True	
There is sufficient vol. for all requested analyses, incl. any requested MS/MSDs	True	
VOA sample vials do not have headspace or bubble is <6mm (1/4") in diameter.	True	
If necessary, staff have been informed of any short hold time or quick TAT needs	True	
Multiphasic samples are not present	True	
Samples do not require splitting or compositing	True	



The Consulting Group Chain of Custody

394 Cecilia Way • Tiburon CA 94920-2105 Phone: 415.381.2560 • Fax: 415.981.1741 Email: tcg@tcg-international.com

Ref	fere	nce	#:	

Date: 6 December 2005

Page 1 of 2

TCG Per	sonnel		+1.									. /	Analys	sis Re	quest	t								
Project Manager: Jeanine Lovejoy										(s						A.								
Sampler: Wo	oody Lovej	оу			8260B TBE	8260B	ther	BTEX Ethanol		Noo		Ę	608	8310	(1)	D RCRA		0	inity	NOs		SG		
Client Info	ormation	۱		5777		0 82	Gel		S	MS 4		troler	81 0		7470			Hexavalent Chromium pH (24h hold time forH ₂ O)	Alkalinity			P-H	*	
Client: WE Lyons 50 Hegenberger, Oakland						atics 1021	Silice	ED	arbo 021	620	CMS 225	□ Pe	A 800	8270	3010	R	ŝ	hrom	D So	D SO4	268	TEP		liners
Tele:	Client: WE Lyons 50 Hegenberger, Oakland					mol -	Moto	60B: [Haloc PA 8(anics DB D	2 CO	BSe [A 80	8	als ((ead	(ST	nold	Cond	20	30/1	and		Conta
Fax:	ax: Cell:				EPA -	EPA.	8015I el X	ts 82	s) EF	826(latile 8270	Grei 664	A B P	δ	Met		W.E.T (STLC) TCLP	avale 24h I	Spec Cond. D TSS D TDS	D CI	or 12(DRO		roto
Sample ID				Pres.	TPH EPA - D 8015/8021 8 82608	Purgeable Aromatics BTEX EPA - D 8021	TEPH 8015M [전 Silica Gel	Fuel Tests 8260B: Cas Five Oxy CDCA, EDB	Purgeable Halocarbons (HVOCs) EPA 8021	Volatile Organics GC/MS (VOCs) X EPA 8260B	Semivolatiles GC/MS K EPA 8270 II 625	Oil and Grease D Petroleum (EPA 1664) X Total	Pesticides K EPA 8081 PCBs K EPA 8082 D 60	PNAs	CAM17 Metals (6010/7470/1)	Metals: D Lead X LUFT		D Hex DH (Anions : F [] Br	Arocior 1260 / 1268	TEPH-DRO and TEPH-ho, Strip		Number of Containers
13-1-5	12/6/05		S	X																			1	
B-1-13	12/6/05		S N												<u> </u>		5							1.
B-1-15-5	12/6/05		S N																					1
B-L-25	12/6/05		S	N	X																			1
13-2-8.5				N ⁴	\mathbf{x}																	-		1
13-2-12	12/6/05		S	N	X																			1
13-3-3.5	12/6/05		S	N	X																-			1
13-3-75	12/6/05		S	N	X												-							1
Projec	ct Info.	Sam	ple Rec	eipt		1)	Relinqu	ished b	YN	-		1	2) Relin	quished	by:	/	an		3) Relir	quishe	d by:			
Project Nam	e: WE Lyo	ns	#	of Containe	rs:		n	~	R				1	R	22	-1	9.0	0				4		
Project#: 05	5101		н	ead Space:	NA	Si	gnature				Time	` ª	Signate	re			Time		Signatu	ıre			Time	9
,						Woody Lovejoy 12/6/05						Marion 12/7/01					21				Y	_		
PO#:			Te	emp: 20	C	Pr	Printed Name Date						Printed Name Date						Printed	Name			Dat	e
Credit Card#	t:		c	onforms to	record:	- 10	G						STG-SF					- 1	0				1	
							ompany	/	_		\sum		Compa		\sim				Compa	iny			1	
	Day 72h			ther:		1)	Receiv	toy.	Te -	1			2) Rece	ived by	21	Δ	1.2.3		3) Rec	eived by	1:		14	
Report: X F Special Instruc	ctions / Comr		el 4 🔲 EDD	C State Tank	Fund EDF	1	0	10	0	/	41	7	4	Ull	YAN	M	191	00						
						Signature Time					/	Signatu	re H	9		Time		Signati	ure			Time	B	
] Global ID:] Log Code Knrser Liters on Hobd				2	-	D	k	4			_	Sh	awn	ap	OSTOL	12	1Ja					-	
Bill TCG	Bill TCG					Printed NameDate						Printed Name Date					Printed Name				Dat	te		
Email TCG	Email TCG					576-51				_	STLST				_	Company				-	_			
						0	ompany						Compa	ny					Compa	arty			-	Rev 01/02

Date: 6	December	2005	Page	2 of 2
---------	----------	------	------	--------

TCG Per			Pag	ez		and the set							/	Analys	sis Re	ques	t			a star															
Project Man	ager: Jea	anine Lov	ejoy								(s	4.					RA																		
Sampler: W	oody Lo	vejoy				81015/8021 20 82608 BTEX 20 MTBE	8260B	ther.	TEX		Noc		Ę	608	8310	(1)	D RCRA		Ô	tinity	103														
Client Inf	ormati	on	Ľ			MTB	0 82	Gel		sc.	MS (troler	81 D 608		7470	E		forH ₂	Alkalinity	I SO4 🗆 NO3	1													
Client: WE Ly	yons		enberger			×280	natics 8021	Silice or Oil	EDB	Halocarbons EPA 8021	GC 62	SMS 25	Total	A 806	8270	3010	R	ŝ	hrom	Spec Cond. D / TSS D TDS	Pool	268			iners										
Tele:		Project N	lanager:	Gary	Lyons	BTE	Aroma	Moto	DCA DCA	A 80	(HVOCs) EPA 8021 Volatile Organics GC/MS (VOCs) EPA 82608	Volume organics out EPA 82608 0 62 Semivolatiles GC/MS 8 EPA 8270 0 625	Be	A 80	806	als (6	ead	W.E.T (STLC) TCLP	nt Cl	Dood D	50	30/1			Conta										
Fax:		Cell:				N N	ble A	015J	s 826	s) EP			Gres 564)	OV GEP	es X	W EP	y EP	v EP	W EP	y CP/	SEP/	S EP	EP E	Meta	Met	Meta	BEP.		5	CLP	Ivale 24h h	SS		r 126	
Sample ID	Date	Tim	ne M	latrix	Pres.	TPH EPA	Purgeable A BTEX EPA	TEPH 8015M K Silica Gel Diesel K Motor Oil D Other:	Fuel Tests 82608: CI Gas CI BTEX CI Five Oxy CI DCA, EDB CI Ethanol	Purgeable Halocarb (HVOCs) EPA 8021	Volatile X EPA	Semivo X EPA	Oil and Grease D Petroleum (EPA 1664) D Total	Pesticides X EPA 8081 PCBs X EPA 8082 D 60	PNAs by	CAM17 Metals (6010/7470/1)	Metais: C Lead K LUFT C Other:		Hexavalent Chromium PH (24h hold time forH ₂ O)		Anions : F 🗆 Br	Aroclar 1260 / 1268			Number of Containers										
B-3-10	6/15/05	5	S		N	\times																			1										
13-3-13	6/15/05	5	S		N	×											1								1										
BI-W	6/15/0	5	L	6		X					-														5										
B2.W	6/15/0	5	U	J		×																			6										
63.4	6/15/0	5	1	1		X												-							2										
Sector and	6/15/05	5				1																			0										
	6/15/0	5								-						-		-																	
	6/15/0	5						-										-		-															
	6/15/0	5								-	-		-		-	-		-			-	-													
	6/15/0	5								-				1	<u> </u>			-		-															
	6/15/0	5			-					-	1			1		-	-	-		-	-	-													
	6/15/0	5							1		1			1	<u> </u>		-	-		-															
Project Nam			ample	#	eipt # of Contain Head Space		14	Relinqu Guature	ished b	N.		Гime		2) Relind	11	i by:		Time	2	3) Relir Signatu	unquished ure	d by:	3	Time											
								oody Lo			1	2/6/05		19	14	010	fort 2	17/	4-			_													
PO#:				1	remp: 2	0	Pr	inted Na	ame			Date		Printed I	Name	-		Dáte		Printed	Name			Date	e										
Credit Carda	#:			0	Conforms to	record:		CG Company			_			Compán	19	-51	P 12	17/0		Compa	iny														
	Day		8h 24		Other:		1)	Receive	ed by:	-	/			2) Recei	ived by	÷).				3) Rec	eived by	r:													
Special Instru Global I	Report: I Routine □ Level 3 □ Level 4 □ EDD □ State Tank Fund EDF Special Instructions / Comments: □ Global ID:			Si	gnature	19	-	14	Time /	-	Signatur	IL I		Als_	19:0 Time	0	Signat	ure			Time	,													
Bill TCG, E	I Log Code Liters on ill TCG, Email TCG. Hold omposite stockpile samples as shown.			Pr	Printed Name Date				3	Printed Name Date					740)	Printed Name Date				e															
- o o mpoorte	oreonph	o oumpio	5 43 541				Co	ompany					-	Compan	iy w	0	-01		-	Compa	any				tev 01/02										



THE CONSULTING GROUP 394 CECILIA WAY, TIBURON, CA 94920 TELE: 415.381.2560 / FAX: 415.381.1741 EMAIL: tcg@tcg-international.com

2:25 pm, Jul 17, 2007

Alameda County Environmental Health

2 February 2006

Mr. Amir Gholami ACPHA-EHS 1131 Harbor Way Parkway, Ste. 250 Alameda, CA 94502-6577 Project No.: 055101 Via Email/mail: <u>amir.gholami@acgov.org</u> Via Email/Mail: <u>ridgerat10@aol.com</u>

Re: Technical Report for Drive-Sampling¹ & Analysis at 50 Hegenberger Loop, Oakland, California.

INTRODUCTION

This document describes the tasks that were undertaken at the above-referenced site (Figures 1 and 2) for:

- Drive-sampling of three holes to a depth of 16 feet below grade (fbg);
- Soil sampling and analysis and, if present, grab water sampling and analysis;
- Analysis of selected soil samples and water samples, if collected; and
- Technical reporting that discusses:
 - a. tasks that were performed, and
 - b. makes observations and recommendations, as necessary.

For this next stage of work, three drive-sample holes, arranged in the footprint of the former Underground Storage Tank (UST), and just down-gradient of that tank location (Figures 3 and 4), were installed and sampled for analysis.

SITE BACKGROUND

The former USTs (tank #1 and tank #2) were removed in the fall of 1995 by DC Engineering. Below is an excerpt from their report:

"On, or about, October 15, 1995 Cottle Engineering was hired to perform the removal of two 2,000 gallon single walled steel underground gasoline storage tanks at W.E. Lyons Construction Co., 50 Hegenberger Loop, Oakland, California, 94621.

¹ Drive-sampling is a term used by TCG and others to describe a subsurface investigation of soil, and/or water using a rig that advances the drill rod, stem, and sampling tube by a driving action through the soil instead of drilling the soil out. It is used to investigate shallower depths that do not require the construction of monitor wells. It creates far less cuttings that need to be handled and disposed of.

 $iMac\text{-}HD: Users: Shared: TCG: A\text{-}PROJECTS: W.E.\ Lyons: 055101: Report: 055101(TR). doc$



On, or about, October 18, 1995, Cottle Engineering applied for an underground tank removal permit from the Alameda County Health Department, Hazardous Materials Division. And after receiving the County permit, applied to the City of Oakland Fire Department for a tank removal permit on November 2,1995. After issuance of the tank removal permits, we scheduled the tank removal with the inspectors for November 14, 1995 and began removal of the concrete over the tanks on the morning of November 13, 1995.

The excavation was barricaded to prevent entry by unauthorized personnel during the performance of the work. During excavation of the tanks, the excavated soil appeared to be clean and free from petroleum contamination, and was stockpiled on site for future use as backfill for the tank pit with the exception of a small amount of soil which displayed an odor of gasoline and was segregated from the other, clean spoil.

At approximately 11:15 a.m., November 14,1995 the tanks were prepared for removal by the introduction of dry ice at a ratio of 2.5 pounds per 100 gallons of tank volume. Approximately two hours after the introduction of dry ice, the tank's atmospheres were tested for %LEL and %Oxygen, in the presence of the inspectors.

At approximately 1:15 p.m., these readings had reached levels that were unacceptable to the inspectors, and additional dry ice was added to each tank. After the tanks reached acceptable readings of %LEL and %Oxygen the tanks were removed from their excavations and the outer walls inspected for signs of corrosion and/or leakage. Upon visual inspection, the tanks appeared to be in good condition with no visible signs of corrosion or perforations of the tank walls. However, tank no. 2 displayed signs of overfilling indicated by gasoline on the outer tank wall, which caused the tar wrap to disintegrate.

Immediately following visual inspection of the tanks, they were loaded on a truck operated by H & HEnvironmental Services and transported to their licensed disposal facility in San Francisco, California for further processing and destruction.

Immediately following the removal of the tank from the excavation, one soil sample was taken from each end of the tank excavations in an area just below the end of each tank at a depth of approximately 9-10 feet below ground surface. A four point composite sample was also taken from the spoil pile generated during excavation of the tank. The samples were properly collected, packaged, and transported to McCampbell Analytical in Pacheco, California for analyses. The samples were analyzed for Total petroleum Hydrocarbons as Gasoline (TPHg); and Benzene, Toluene, Xylenes, and Ethylbenzene (BTXE). The analytical reports indicated that in the two samples taken from the tank excavation no. 1 and from the spoil pile, the above named constituents were not detected. The sample WI-1 from the small contaminated spoil pile indicated gasoline at 2,800 parts per million (ppm); sample WL-5 indicated 7.1ppm of gasoline; and sample WL-4 indicated 2,000ppm of gasoline.

Based upon the findings of the analytical testing, we recommend aeration of the small contaminated spoil pile and excavation of additional soil from the no. 2 tank pit in the area where sample no. WL-4 was taken and aeration of that spoil as well. Confirmatory sampling from the bottom of the tank pit as well as from the aerated soil will be necessary to determine the effectiveness of the additional excavation and the aeration process.

Once it is confirmed that all contaminated materials have been aerated from the soil to levels of 10ppm or below, the aerated soil can be used for backfill material at the site and a site closure can be requested from the local oversite agency."



The excavation for UST #2 was closed approximately 100 days after UST removal, after the soil was aerated for 90 days. However, resampling was not performed as planned. According to Mr. Gary Lyons, this soil (~5 yards) was placed in the upper 4 feet of the excavation, at least 6 feet above groundwater.

In April 1996, the Alameda County Health Care Services – Environmental Health Services (EHS) wrote a letter to request that the small amount of contaminated soil from tank #1 be aerated and confirmation sampled prior to re-use as backfill material. They further requested that UST #2 tankpit be over-excavated and resampled for chemical analysis, including groundwater, if encountered. The letter is excerpted below:

"I last spoke with you on November 30, 1995 after the removal of the two underground tanks at the above site. After review of the analytical data from the removals a number of items were discussed and agreed upon. Among these were:

Most of the stockpiled soils from Tank 1 and Tank2 were not contaminated and could be reused to backfill the pit from Tank #1. Also, there was only minor petroleum contamination observed in soil samples from Tank pit 1 and no further work would be required in this area

A small amount of stockpiled soil from Tank 1 was contaminated with gasoline and would need to be aerated and resampled prior to reuse.

The north end of Tank 2 detected elevated levels of gasoline and BTEX (benzene, toluene, ethylbenzene, xylenes) which should be overexcavated and resampled. Also, based on the shallow groundwater at this site, should groundwater be encountered during overexcavation and water sample should be taken for chemical analysis.

Based on our conversation, I anticipated that this work was being scheduled. To date, our office has not received a work plan nor have we been informed of any further action at this site. Therefore, you are requested to send a work plan to address the above items (#2&3). Please submit your work plan to our office within 30 days or by May 28,1996.

This is a formal request for technical reports pursuant to the California Water Code and the Health and Safety Code. Failure to submit the requested reports may subject W. E. Lyons Construction to appropriate civil liability."

In August 2002, DC Engineering wrote a letter in response to a letter from EHS. An excerpt of the letter follows:

"My company was hired by Mr. Lyons to perform the tank removal at his site on Hegenberger Loop in Oakland in October of 1995. I was onsite during most of the construction tasks and remember some of the work we performed. We still have the project file and have forwarded copies to Me. Lyons at his request.

Mr. Lyons contacted me recently with regards to a letter he received from you concerning the clean up of this site and forwarded the letter to me. Subsequently I spoke to you on the phone and found the final sample results in the files. Please see the attached copy for your records. I extracted the water sample from the tank excavation on September 5,1996 at the request of Me. Lyons in an effort to complete the project. The water was not present during the original tank removal project and the origin of the water



could be from multiple reasons. (Rain, Tidal Action, Perched, etc.) As you can see, there was very low levels of gasoline present in the water.

Mr. Lyons did not use our company to perform the clean up of any contaminated soil or water and believe he performed those tasks with the help of someone else as he mentioned he had close ties with another environmental firm that would help him during the original removal project. However, we did place the soil in the back of this property for treatment prior to leaving the site. Cottle Engineering was hired to perform the removal and disposal of the tanks only and the later water sampling was performed additional to the original contract."

In December 2002, the EHS wrote a letter about closing the site. An excerpt of this letter follows:

"Alameda (County Environmental Health, Local Oversight Program (LOP), has begun our review of the referenced site for formal closure recommendation. Our recent concern regarding the analysis of MTBE was satisfied with the additional analytical results submitted,² however, it appears that there is still an outstanding issue. A pile(s) was generated during the tank removal (WL1) and during the over-excavation of tankpit pit #2, whose disposition is still unaccounted. You were given the option to dispose of this soil or resample after aeration for possible reuse. Which option did you choose? Please submit a copy of either the soil disposal receipt or a copy of the analysis of soil after re-sampling?"

In April 2005, the EHS wrote another letter about review of the site. The excerpted information is below:

"Alameda County Environmental Heallh has reviewed the files regarding the above referenced site. However, we need additional information from you in order to complete our evaluation. We request that you address the following technical comments and submit the technical report requested below.

TECHNICAL COMMENTS

- 1. **MTBE in soil and groundwater-** Please collect a soil and groundwater sample and analyze for MTBE. The sample must be taken downgradient and in the proximity of the former USTs. You may establish groundwater gradient by studying of the available neighboring sites.
- 2. *Site Map- Please provide a scaled site map with all samples and their historical and currant concentrations of the constituents.*
- 3. Summary Tables- Please provide separate cumulative data tables that include soil and groundwater analytical results for all compounds that were analyzed at this site. For clarity please tabulate your cumulative soil and groundwater data per monitoring point then sorted by date. Include these tables in the report requested below.
- 4. *Benzene concentration- Please collect and analyze an additional soil/groundwater sample In WL4 area where Benzene has been detected at up to 8.5 PPM in soil.*"

² In this letter, the concern about MTBE was alleviated with the submittal of additional lab results.



Gary Lyons contracted The Consulting Group (TCG) to address this letter and to expedite the closure of the site.

SITE GEOLOGY AND HYDROGEOLOGY

The site is located in the San Francisco Bay region approximately 0.5 miles east of the San Francisco Bay. The site sits at approximately 7 feet-above mean sea level (ft-amsl). The land slopes to the west towards the San Francisco Bay.

The site is located on Quaternary Alluvium. The upper 5 to 15 ft generally consist of unconsolidated gravel, sand, silt, and clay. Shallow groundwater in the area is brackish and cannot be used for drinking water. The direction of the shallow groundwater flow is usually to the west towards the San Francisco Bay.³

SCOPE-OF-WORK

The objective of this work was to obtain data upon which site closure will be completed. The data from the three drive samples will be used in conjunction with previous data and other information available from the site. Typically, those data can include:

- a) Source definition
- b) Quantity of materials released
- c) Initial soil and ground water levels of concern
- d) Mitigation actions taken, including natural attenuation
- e) Soil level now compared to initial levels obtained from excavation bottoms and stockpiled soil
- f) Field steps taken to isolate higher level soil from acceptable level soil
- g) Projected future releases or lack thereof
- h) Assessment and declaration of acceptable risk basis for approval

The drive-sampling and analysis were performed in accordance with the attached (Attachment 1) standard operating procedures (SOPs), the American Society of Testing Materials (ASTM), practice standards #E1903 and E2018, State of California Requirements, Alameda County Public Works Agency (ACPWA), and the Alameda County Health Care Agency, Environmental Health Services (EHS) guidelines. Continuous coring, that is afforded by drive-sampling will allow for

 $^{^{3}}$ There are no registered wells within 2 blocks of the site, including the one on-site well. Since there are no registered wells in the area, we are unable to determine or verify groundwater flow direction in the area. The regional flow is to the north-northwest on this side of route 880 according to the ACPWA. We will use their determination along with the fact that the holes will be either in the former tankpit footprint (2) or just down-gradient (1) of it.

iMac-HD:Users:Shared:TCG:A-PROJECTS:W.E. Lyons:055101:Report:055101(TR).doc



the viewing of the entire hole prior to choosing the sample locations. The rationale for choosing a sample depth was

- The presence of contamination as determined by the field geologist,
- Change in lithology as determined by the field geologist,
- Discoloration with no odor as determined by the field geologist,
- Amount of moisture, using dry, moist, and wet relative interpretations.

The rationale for the following investigation may be summarized as a study to obtain the minimum amount of information that must be gathered to offer observations and recommendations pertaining to the protection of health and environmental impairments due to soil or groundwater pollution involving fuels.

Workplan and Permit Preparation

A Workplan was prepared and submitted to EHS for review, comment, and approval. The Workplan was also sent to the ACPWA for their files.

As part of the permit application process⁴, TCG (Attachment 2) completed:

- an ACPWA Site Hazard Information Form
- an ACPWA soil boring permit application, and
- paid \$200 for the approved Boring permit.

The data quality objectives for this study supported the determination of lateral and vertical extent of migration of chemicals of concern. These data were not intended to serve alone as the clearance data that would defend a no further action recommendation. Specific objectives of these data include US EPA, State of California, or local requirements for:

- a. Standard sampling protocol
- b. Standard analytical methods
- c. Standard data reporting

Concrete Core-holes

Each drive-sampling location (Figures 2 and 3) required the installation of core-holes. The concrete core-holes were cut by Precision, of Richmond, California, under TCG supervision and guidance.

⁴ The permit application is referred to as a "Boring Permit Application" even though it is for the "Drive-Sampling" technology also.

iMac-HD:Users:Shared:TCG:A-PROJECTS:W.E. Lyons:055101:Report:055101(TR).doc



Drive-Sampling

The drive-sample holes were installed by Precision, of Richmond, California, under TCG supervision and guidance. TCG chose the locations and number of drive-sampling holes based on location of the area of concern, discussions with EHS, topography in the immediate vicinity and estimated groundwater flow direction.

LITHOLOGY

There was concrete at the top of all three holes that was 4 inches thick. Below this was a baserock layer that was about six inches in thickness. Below this to about 10 fbg was sandy silt that was dark grey to black and was dry to moist. A moderate (B-1 and B-3) to slight odor (B-2) was encountered below 3 fbg. In boring B-3, the color changed to a greenish grey at about 2 fbg and stayed that way until 10 fbg. At about 10 fbg, the soil changed to silty clay that was dark grey to black in color and was wet. First water was seen at between 9.75 fbg (B-2 and B-3) and 10.5 fbg (B-1). This silty clay extended down to 15 fbg in all holes. Slight odors (B-2 and B-3) to moderate (B-1) were evident down to 15 fbg. At 15 fbg, the soil changed in color (tan to light brown and lithology to sandy silt. No odors were evident in any of the three holes below 15 fbg. All three holes were terminated at 16 fbg to avoid the potential for cross contaminating a deeper layer.

CHEMICAL ANALYSIS SAMPLING

Once the core-holes were in place, Precision continuous-cored (4-ft butyrate liner runs) down to 16 fbg in the three holes.⁵ Soil samples were selected and collected for analysis after reviewing the entire core. The criterion for analyzing a sample was stated above. The soil samples and grab groundwater samples were analyzed for:

- Total petroleum hydrocarbons, as gasoline (TPH-gro),
- Benzene, toluene, ethyl-benzene, and total xylenes (BTEX), and
- Methyl tert-butyl ether (MTBE).

The samples were collected in butyrate sample tubing; the tube was cut so 6 inches of soil made a sample. The sample tube was sealed with Teflon®-lined plastic caps, labeled, and placed on ice until delivery to the state-certified laboratory.

After the soil samples were collected, the open holes were allowed to recharge so that a grab groundwater sample from each hole could be collected. For the grab groundwater samples, the sampling jars were two amber liters (extractables) and three 40-ml VOA vials (volatiles). Once collected from a disposable bailer in the appropriate jars, the grab groundwater samples were

⁵ This depth was chosen due to an impervious layer (clays) found at this depth and the decision not to potentially cross-contaminate water-bearing zones.

iMac-HD:Users:Shared:TCG:A-PROJECTS:W.E. Lyons:055101:Report:055101(TR).doc



sealed, labeled, and placed on ice until delivery to the state-certified laboratory. The soil and grab groundwater samples were delivered to the laboratory under strict chain-of-custody (COC) procedures. Groundwater was found in each hole at approximately 10 fbg.

Cuttings from the drive-sampling were handled as prescribed in SOP 2b (attached).

The drive-sample holes were grouted after the collection of the grab groundwater samples according to requirements and SOP 2b attached.

Chemical Analysis

The soil and grab groundwater samples were delivered to STL San Francisco (STL) of Pleasanton, California, a state-certified laboratory, under strict COC procedures. Ten soil samples were selected for analysis for TPH-gro, BTEX, and methyl tert-butyl ether (MTBE). TPH-gro, BTEX and MTBE were analyzed by EPA Method 8260. The analytical methods employed for soil were the same as those for the grab groundwater samples.

Soil Sample Analysis

Drive-Sample Hole B-1

Petroleum product analysis indicated that:

- Gasoline ranged from ND its RL of 1 mg/kg to 1.3 mg/kg (5 fbg),
- MTBE ranged from ND its RL of 0.005 mg/kg to 0.0081 mg/kg (13 fbg),
- Benzene was not found above its RL of 0.005 mg/kg,
- Toluene was not found above its RL of 0.005 mg/kg,
- Ethyl benzene was not found above its RL of 0.005 mg/kg, and
- Total xylenes ranged from ND its RL of 0.01 mg/kg to 0.017 mg/kg (5 fbg).

Drive-Sample Hole B-2

Petroleum product analysis indicated that:

- Gasoline ranged from ND its RL of 1 mg/kg to 2.6 mg/kg (12 fbg),
- MTBE was not found above its RL of 0.005 mg/kg,
- Benzene was not found above its RL of 0.005 mg/kg,
- Toluene was not found above its RL of 0.005 mg/kg,
- Ethyl benzene was not found above its RL of 0.005 mg/kg, and
- Total xylenes were not found above its RL of 0.01 mg/kg.



Drive-Sample Hole B-3

Petroleum product analysis⁶ indicated that:

- Gasoline ranged from 2.9 mg/kg (13 fbg) to 690 mg/kg (7.5 fbg, but the RL was raised to 180 mg/kg in the sample @ 7.5 fbg,
- MTBE was not found above its RL of 0.005 mg/kg, but the RL was raised to 0.890 mg/kg in the sample @ 7.5 fbg where the result was ND,
- Benzene was not found above its RL of 0.005 mg/kg, but the RL was raised to 0.890 mg/kg in the sample @ 7.5 fbg where the result was ND,
- Toluene was not found above its RL of 0.005 mg/kg, but the RL was raised to 0.890mg/kg in the sample @ 7.5 fbg where the result was ND,
- Ethyl benzene ranged from ND at its RL of 0.005 mg/kg to 8.3 mg/kg (7.5 fbg), and
- Total xylenes ranged from ND at its RL of 0.005 mg/kg to 0.0024 mg/kg (3.5 fbg).

Grab Groundwater Sample Analysis

Drive-Sample Hole B-1 Groundwater

Petroleum product analysis indicated that:

- Gasoline was detected at 95 ug/l at an RL of 50 ug/l,
- MTBE was detected at 2.7 ug/l at an RL of 0.5 ug/l,
- Benzene was not found above its RL of 0.5 ug/l,
- Toluene was not found above its RL of 0.5 ug/l,
- Ethyl benzene was not found above its RL of 0.5 ug/l, and
- Total xylenes were detected at 1.1 ug/l at an RL of 1 ug/l.

Drive-Sample Hole B-2 Groundwater

Petroleum product analysis indicated that:

- Gasoline was detected at 53 ug/l at an RL of 50 ug/l,
- MTBE was detected at 2.3 ug/l at an RL of 0.5 ug/l,
- Benzene was not found above its RL of 0.5 ug/l,
- Toluene was not found above its RL of 0.5 ug/l,
- Ethyl benzene was not found above its RL of 0.5 ug/l, and
- Total xylenes were not found above its RL of 1 ug/l.

⁶ The standard method detection limit is 5 ug/kg for this compound. Some laboratories are able to report lower reporting limits. Unless the reporting limit is significant, we will be reporting detection limits that are above the laboratory data (statically insignificant) and are consistent (do not vary by sample) in our reports and we will attach the laboratory sheets for reference.

iMac-HD:Users:Shared:TCG:A-PROJECTS:W.E. Lyons:055101:Report:055101(TR).doc



Drive-Sample Hole B-3 Groundwater

Petroleum product analysis indicated that:

- Gasoline was detected at 350 ug/l at an RL of 50 ug/l,
- MTBE was not found above its RL of 0.5 ug/l,
- Benzene was detected at 1.4 ug/l at an RL of 0.5 ug/l,
- Toluene was not found above its RL of 0.5 ug/l,
- Ethyl benzene was detected at 3.4 ug/l at an RL of 0.5 ug/l, and
- Total xylenes were detected at 1 ug/l at an RL of 1 ug/l.

Observations

SOIL ISSUES

The Environmental Screening Level (ESL) [Res, DW, <3 mbgs⁷] for TPH-gro is 100 mg/kg. The ESL [Res, DW, <3 mbgs] for Ethylbenzene is 3.3 mg/kg, the ESL [Res, DW, <3 mbgs] for total Xylenes is 1.5 mg/kg, and the ESL [Res, DW, <3 mbgs] for MTBE is 0.023 mg/kg.

- 1. TPH-gro ranged from ND to 690 mg/kg:
 - TPH-gro was detected in all drive-sample holes,
 - TPH-gro in B-1 and B-2 are below the Environmental Screening Level (ESL) of 100 mg/kg
 - TPH-gro in B-3 is below the ESL, except at 7.5 fbg.
- 2. Benzene and Toluene were not detected in any of the samples analyzed.
- 3. Ethyl-Benzene, total Xylenes, and MTBE were detected in soil samples:
 - Ethylbenzene was found in B-3 @ 7.5 fbg (8.3), 10 fbg (0.0038), and 13 fbg (0.014),
 - Xylenes were detected in B-1 @ 5 fbg (0.017) and B-3 @ 3.5 fbg (0.024), and
 - MTBE was detected in B-1 @ 13 fbg (0.0081).

Except for the sample at 7.5 fbg in B-3, all results for TPH-gro are below the ESL. For Ethylbenzene the 7.5 fbg sample is above the ESL, while the 10 fbg and 13 fbg are below in B-3. For Xylenes, both detectable samples are below the ESL. For MTBE, the detectable sample is below the ESL.

 $^{^{7}}$ mbgs = meters below grade surface. This is from the RWQCB – Region 2 (San Francisco), July 2003.



GROUNDWATER ISSUES

The ESL for TPH-g [GW \rightarrow DW] is 100 ug/l. The ESL for Benzene is 1 ug/l, while the ESL for Ethyl-Benzene is 30 ug/l, the ESL for total Xylenes is 13 ug/l, and the ESL for MTBE is 5 ug/l.

- 1. TPH-g was detected in all three-grab groundwater samples at 95 ug/l (B-1), 53 ug/l (B-2), and 350 ug/l (B-3).
- 2. Benzene was detected in one of the three-grab groundwater samples (B-3) at 7.5 ug/l.
- 3. Toluene was not detected in any of the three grab groundwater samples.
- 4. Ethyl-Benzene was detected in one of the three-grab groundwater sample (B-3) at 3.4 ug/l.
- 5. Total Xylenes were detected in two of the three-grab groundwater samples at 1.1 ug/l (B-1) and 1 ug/l (B-3).
- 6. MTBE was detected in two of the three-grab groundwater samples at 2.7 ug/l (B-1) and 2.3 ug/l (B-2).

The result for B-3 is above the ESL for TPH-g. B-1 and B-2 results are below the ESL for TPHgro. The result for Benzene in B-3 is above the ESL. The result for Ethyl-Benzene in B-3 is below the ESL. The results for total Xylenes in B-1 and B-3 are below the ESL, while MTBE in B-1 and B-2 are below the ESL.

RECOMMENDATIONS

Only the 7.5-fbg-soil sample from B-3 contains concentrations for TPH-gro and Benzene that exceed ESLs. All other compounds tested are below their ESLs for both soil and groundwater. With this in mind, the site should be closed due to:

- 1. Source has been removed,
- 2. Natural-degradation of these compounds has been shown to work at sites in the Bay Area and has been recommended for sites of low-risk⁸,
- 3. The area has been covered with a barrier (concrete) thereby retarding the percolation of surface water from rainfall, and
- 4. When you consider the use of this water as a drinking water, it is restricted by sanitary and treatment requirements.

Therefore, the application of beneficial uses or non-degradation to groundwater in this area would seem to be too restrictive, and has been stated so by others in Senate Bill 1764 Advisory Committee Recommendations Report.⁹

⁸ LLNL Reports, 1995.

⁹ Section 8 – Beneficial Use Designations and Water Quality Objectives, pp 12.

iMac-HD:Users:Shared:TCG:A-PROJECTS:W.E. Lyons:055101:Report:055101(TR).doc



REFERENCES

- California Code of Regulations; Title 8; Department of Industrial Relations California Occupational Safety and Health Regulations (Title 8).
- California Code of Regulations; Title 22: Social Security; Division 4: Environmental Health and Division 4.5: Chapter 11: Identification of Hazardous Waste; article 3: Characterization of Hazardous Waste (Title 22).
- Code of Federal Regulations; Title 29; part 1910: Occupational Safety and Health Standards (29 CFR).
- Code of Federal Regulations; Title 40; part 261; subpart B Criteria for identifying the Characteristics of Hazardous Waste and for Listing Hazardous Waste, and subpart C Characteristics of Hazardous Waste (40 CFR).
- Designated Level Methodology for Waste Classification and Cleanup Level Determination; California Regional Water Quality Control Board; Central Valley Region (Marshack Document).
- Dragun & Chiasson, 1991, Elements in North American Soils.
- Lawrence Livermore National Laboratory, 1995, Recommendations To improve the Cleanup Process for California's Leaking Underground Fuels Tanks (LUFTs), LLNL, 16 October, 1995.
- _____, 1995, California Leaking Underground Fuel Tank (LUFT) Historical Case Analyses LLNL, 16 November 1995.
- Scott, 1995, Background Metal Concentrations in Soil in Northern Santa Clara County, California.
- Senate Bill 1764 Advisory Committee Recommendations Report Regarding California's Underground Storage Tank Program, 31 May 1996.
- State Water Resources Control Board, 1995, Letter regarding Lawrence Livermore National Laboratory (LLNL) Report on Leaking Underground Storage Tank (UST) Cleanup, 8 December 1995.
- The Consulting Group, 2002, *Table: Background Levels for Metals*, State of California, September 2002.



_____, 2005, *Workplan for Drive-Sampling & Analysis* at 50 Hegenberger Loop, Oakland, California, 10 August 2005.

CERTIFICATION AND LIMITATION

This report has been prepared by the staff of The Consulting Group (TCG) under the supervision of our registered engineer whose stamp and signature appear below.

This report has been prepared by TCG for the exclusive use of TCG and W. E. Lyons (client) and not for use by any other party. Any use by a third party of any of the information contained in this report shall be at their own risk and shall constitute a release and an agreement to defend and indemnify TCG from and against any and all liability in connection therewith whether arising out of TCG's negligence or otherwise.

All interpretations, conclusions, and recommendations are based solely on information gathered during this investigative stage and on no other unspecified information. This report is prepared as a tool for the client to use in determining the condition of the site. This report makes no certification, either implied or otherwise, that the site is free from contamination; it simply reports the findings of the study. Soil sampling (contrary to water sampling), if performed, is so sample specific that if contaminants are not found in a sample it does not universally suggest that there are none of these contaminants present at the site.

The results and findings contained in this report are based on certain information from sources outside the control of TCG. While exercising all reasonable diligence in the acceptance and use of information provided, TCG does not warrant or guarantee the accuracy thereof. The report was developed specifically for this project (50 Hegenberger Loop, Oakland, California) and should not be used for any other site.

Copyright law covers this report. Any reproduction, either in total or in part, without the permission of TCG is prohibited.



TCG appreciates this opportunity to be of service to you and looks forward to working with you on this project. Please feel free to contact us at **415.381.2560** regarding any questions you may have concerning this proposal.

Sincerely, The Consulting Group

Manune C. Lauger

Jeanine C. Lovejoy Principal – Owner



Sherwood Lovejoy, Jr. Principal Environmental Assessor



C. Hugh Thompson Principal Engineer



Tables:	1 – Petroleum Hydrocarbon Analytical Results – Soil 2 - Petroleum Hydrocarbon Analytical Results – Water
Figures:	 Site Location Map Site Layout Map w/Proposed Drive-Sampling Locations Boring Locations w/Cross-section Line Idealized Cross-Section A - A' Lithology Cross-Section A - A' Color Guide & Analyzed Sample Locations Cross-Section A - A' Color Guide & Volatile Hydrocarbons Results (mg/kg) Idealized Cross-Section A - A' Lithology & Grab Groundwater Sample Results (ug/l)
Attachment	 Selected Standard Operating Procedures Boring Permit

2 – Boring Permit3 – Laboratory Results and COC Forms




TABLES


	TABLE 1 - PETROLEUM HYDROCARBONS ANALYTICAL RESULTS Site Closure Process Progran - Soil Sampling and Analysis W. E. Lyons, 50 Hegenberger Loop, Oakland, CA TCG Project #055101									
Sample #	B-1-5	B-1-13	B-1-15.5	B-2-2.5	B-2-8.5	B-2-12	B-3-3.5	B-3-7.5	B-3-10	B-3-13
Date	6-Dec-2005	6-Dec-2005	6-Dec-2005	6-Dec-2005	6-Dec-2005	6-Dec-2005	6-Dec-2005	6-Dec-2005	6-Dec-2005	6-Dec-2005
Depth (ft)	5.00	13.00	15.60	2.50	8.50	12.00	3.50	7.50	10.00	13.00
Matrix	Soil	Soil	Soil	Soil	Soil	Soil	Soil	Soil	Soil	Soil
TPH-g	Petroleum Hydrocarbons (mg/kg) IPH-g 1.3 ND(0.94) ND(1) ND(0.85) 1.2 2.6 5.3 690 3.1 2								2.9	
			ND(1)	ND(0.85)	Aromati	cs (mg/kg)				-
Benzene			ND(0.005)	ND(0.0043)	ND(0.0043)	ND(0.0045)		(/	1 /	ND(0.0043)
Toluene			ND(0.005)	ND(0.0043)	ND(0.0043)	ND(0.0045)		(2.2.2.)		ND(0.0043)
Ethyl-benzene			ND(0.005)	ND(0.0043)	ND(0.0043)	ND(0.0045)	ND(0.0044)	8.3		0.014
Total Xylenes			ND(0.01)	ND(0.0085)	ND(0.0086)	ND(0.0091)		1 -1	1	ND(0.0087)
Methyl tert-Butyl Ether (MTBE)	ND(0.0046)	0.0081	ND(0.005)	ND(0.0043)	ND(0.0043)	ND(0.0045)	ND(0.0044)	ND(0.890)	ND(0.0047)	ND(0.0043)
lotes: B-1-5 = sample desgignation ND = not detected (repoting limit) Results in milligrams per kilogram (mg/kg) Bold = results to be resolved										

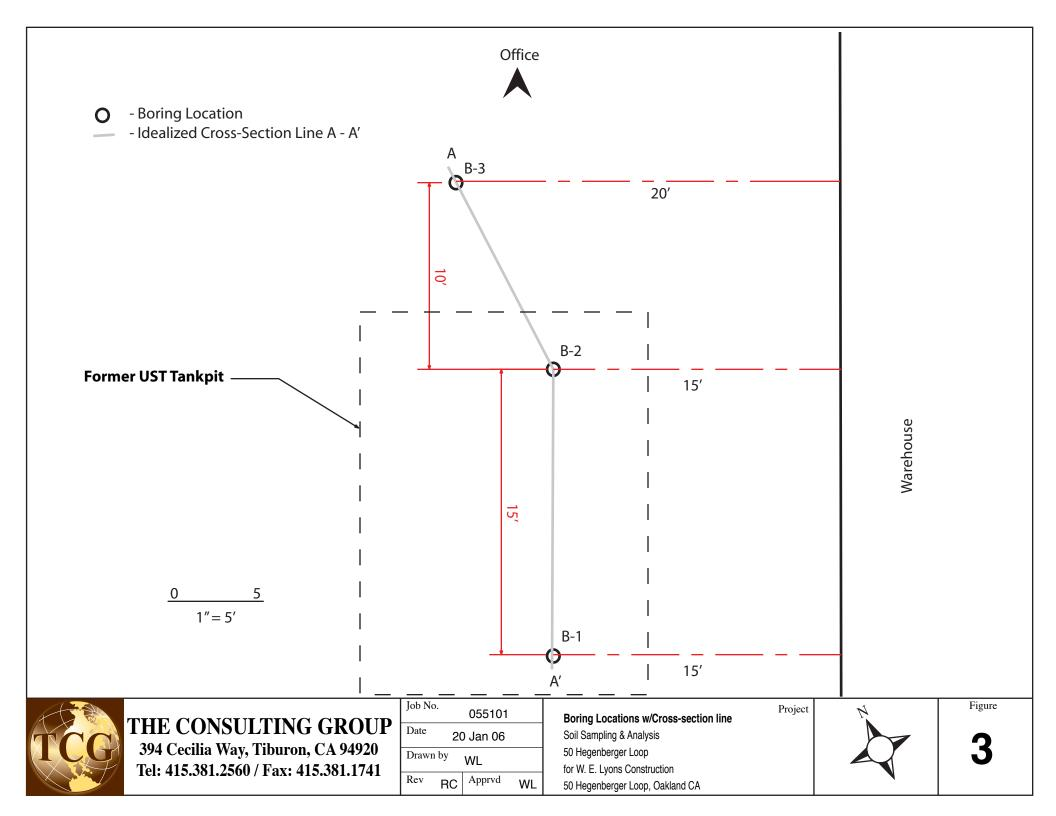
	Site Closure Process Progran - Grab (W. E. Lyons, 50 Hegenb	ARBONS ANALYTICAL RESULTS Groundwater Sampling and Analysis erger Loop, Oakland, CA ect #055101	
Sample #	B1-W	B2-W	B3-W
Date		6-Dec-2005	6-Dec-2005
Matrix	Water	Water	Water
Constituent		Petroleum Hydrocarbons (ug/l)	
TPH-g	95	5	3 350
		Aromatics (ug/l)	
Benzene	ND(0.5)	ND(0.5)	1.4
Toluene	ND(0.5)	ND(0.5)	ND(0.5)
Ethyl-benzene	ND(0.5)	ND(0.5)	3.4
Total Xylenes		ND(1)	1
Methyl tert-Butyl Ether (MTBE)	2.7	2.:	3 ND(0.5)
Notes:	B1-W = sample desgignation ND = not detected (repoting limit) Results in micrograms per liter (ug/l) Bold = results to be resolved		

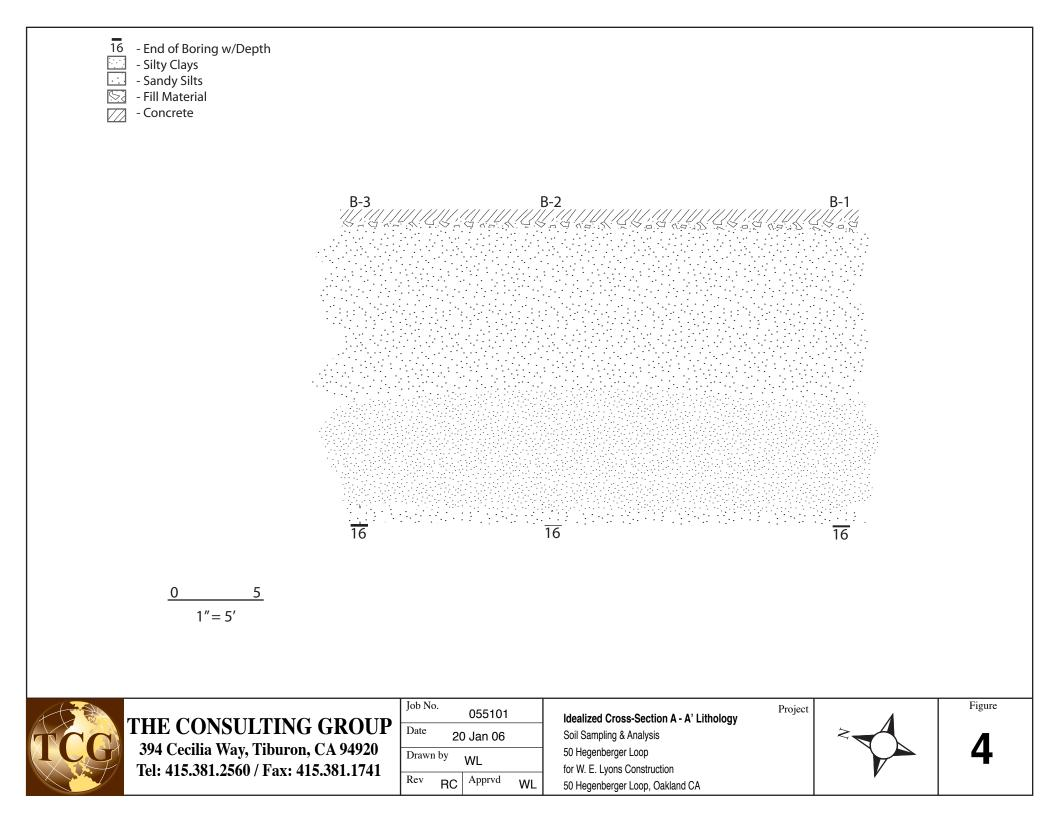


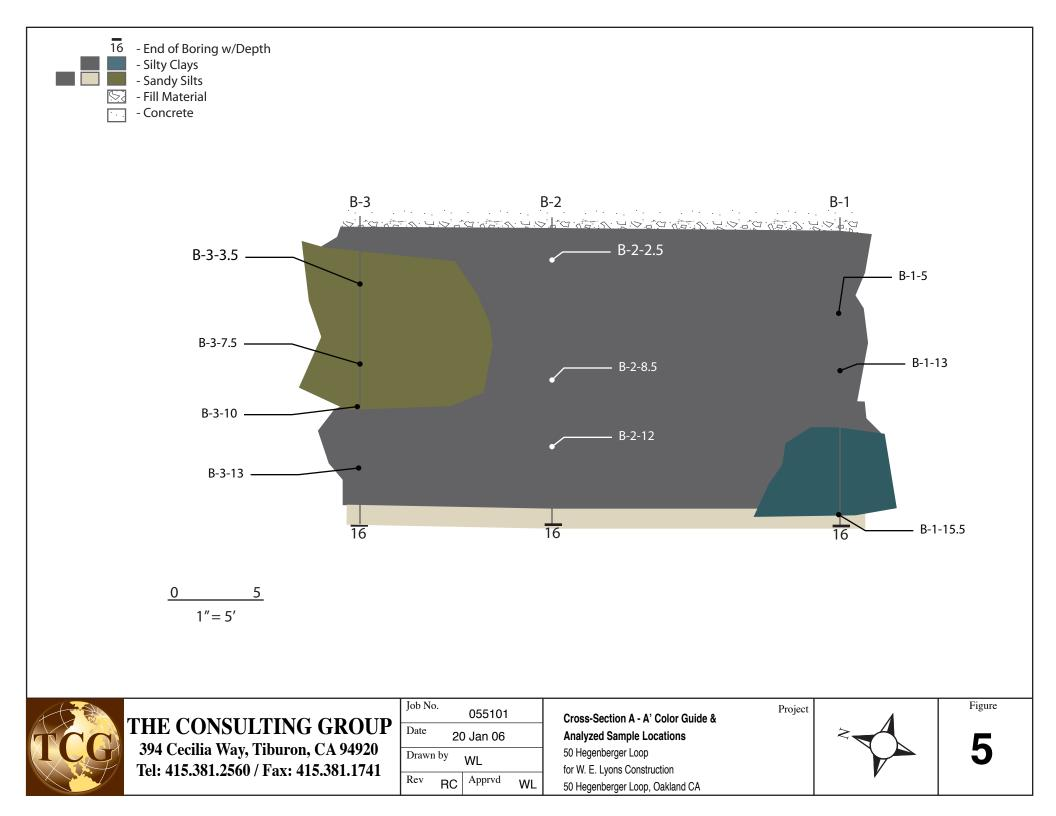
FIGURES

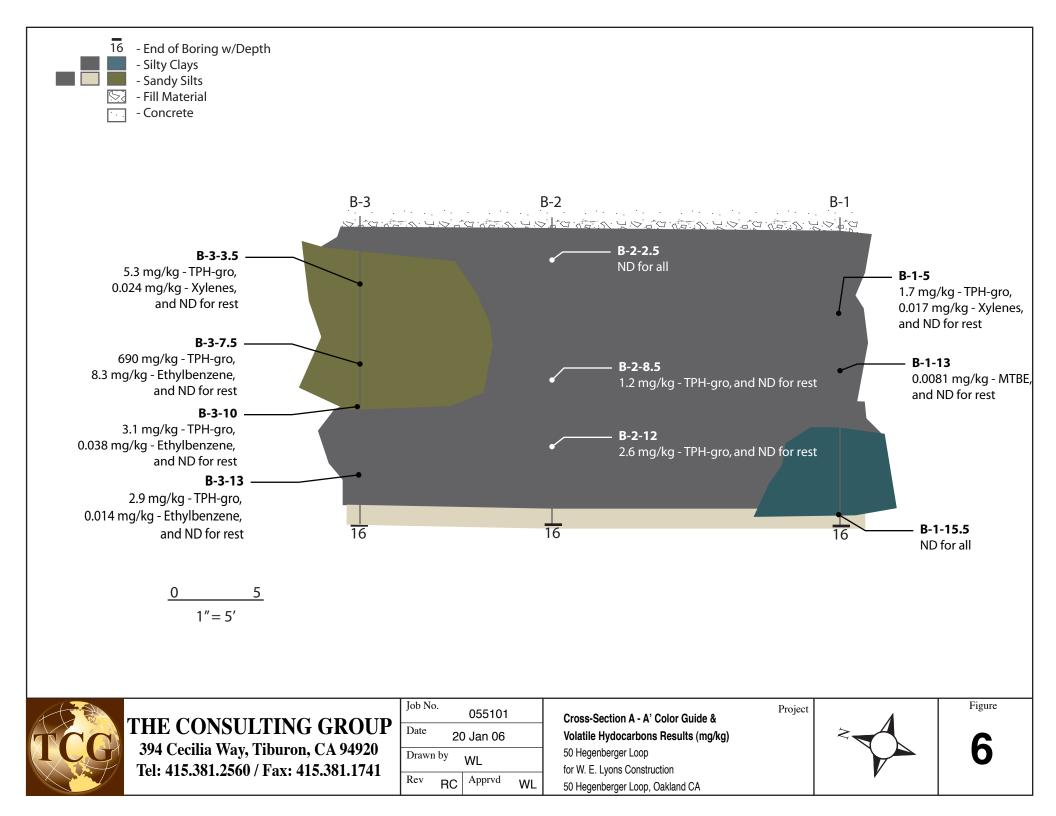


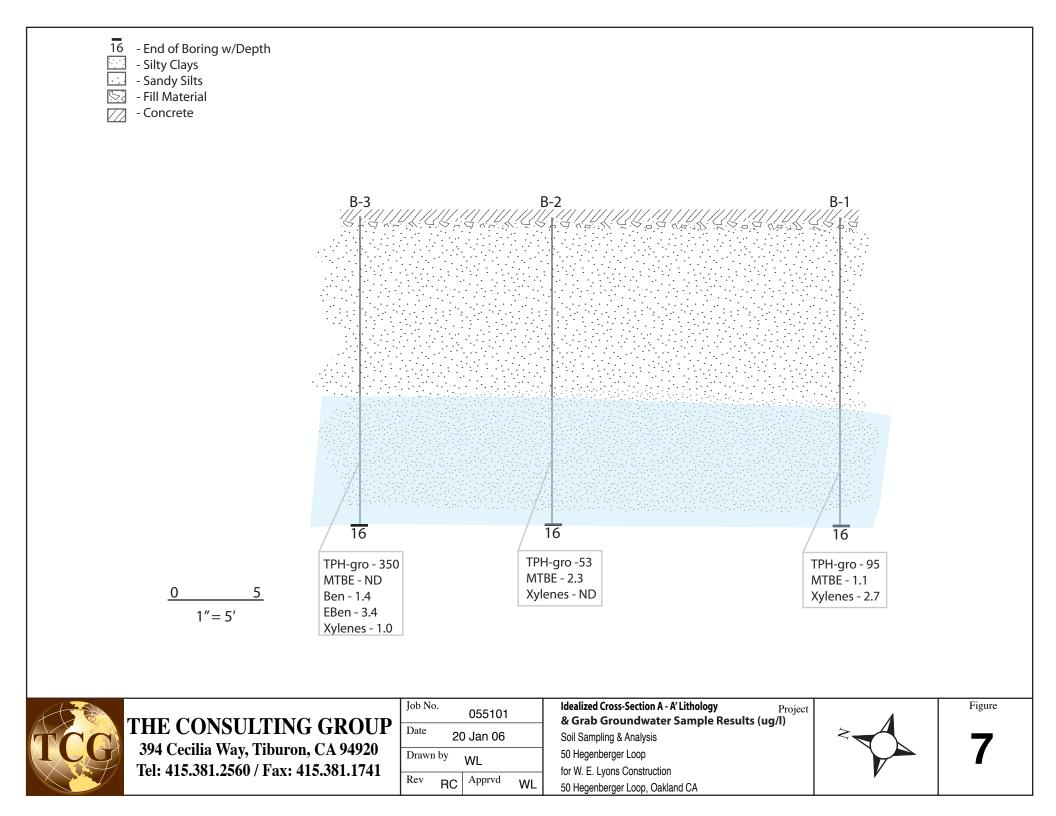














ATTACHMENT 1



SOP 2b – SOIL & GRAB GROUNDWATER SAMPLING WITH GEOPROBE®

Soil samples for chemical analysis are collected in thin-walled Butyrate tubes. The tubes are 4 feet long by 2-inch diameter. The 4-foot core is reviewed and the location of a soil sample is selected by visual observation and photo-ionization detection (PID).

One soil sample collected at each sampling interval is analyzed in the field using a photo ionization detector (PID), a flame ionization detector (FID), or an explosion meter. The purpose of this field analysis is to qualitatively determine the presence or absence of hydrocarbons or halocarbons and to help establish which soil samples will be analyzed at the laboratory. The soil sample is sealed in a zip-lock plastic bag and placed in the sun to enhance volatilization of any hydrocarbons in the sample. The data is recorded on drill logs at the depth corresponding to the sampling point.

Other soil samples are collected to document the lithology and stratigraphy and estimate the relative permeability of the subsurface materials. All drive-sampling equipment are steam-cleaned before use at each site and between holes on-site to minimize the potential for cross-contamination.

The sampling equipment consists of Teflon® or steam-cleaned PVC bailer. Forty-milliliter (ml) glass volatile-organic-analysis (VOA) vials, with Teflon septa, are used as sample containers for volatile organic compound (VOC) analysis. For other analyses, the appropriate EPA-approved sampling containers are used.

The groundwater sample is decanted into each preserved VOA vial in such a manner that there is a meniscus at the top of the vial. The cap is quickly placed over the top of the vial and securely tightened. The VOA vial is then inverted and tapped to see if air bubbles are present. If none are present, the sample is labeled and refrigerated for delivery under chain-of-custody to the laboratory. Label information should include a sample identification number, job identification number, date, time, type of analysis requested, and the sampler's name.

A trip blank is prepared at the laboratory and placed in the transport cooler. It remains with the cooler and is placed on hold pending any anomalous results. A field blank is prepared in the field when sampling equipment is not dedicated. The field blank is prepared after a pump or bailer used in a well is steam-cleaned, before use in a second well, and is analyzed along with the other samples. The field blank demonstrates the quality of in-field cleaning procedures to prevent cross-contamination.

To minimize the potential for cross-contamination between wells, all the well purging and water sampling equipment that is not dedicated to a well is triple-rinsed between each well. As a second precautionary measure, samples are collected in order of least to highest concentrations as established by previous analyses.



All the soil is put in DOT-approved drums (drilling cuttings) for storage pending analytical results. Once results are available, soil disposal is determined. The soil is disposed of at the appropriate landfill(s) or re-used according to State, regional and/or local requirements.

Drive-sample holes that will not be completed as monitoring wells are destroyed, following the guidelines of the State of California Department of Water Resources Bulletin 74-90, and any local guidelines or regulations.



SOP-8 - LIQUID LEVEL GAUGING USING WATER LEVEL METER OR INTERFACE PROBE

The complete list of field equipment for liquid level gauging is assembled in the Technical office prior to departure to the field. This includes the probe(s), light filter(s), and product bailer(s) to be used for liquid levels (tested in test well before departure). The field kit also includes cleaning supplies (buckets, TSP, spray bottles, and deionized water) to clean the equipment between gauging wells.

When using the water level probe to gauge liquid levels, the probe tip is lowered into the well until the unit sounds. The top-of-casing (TOC) point is determined. This point is marked with a dot or a groove, is an obvious high point on the casing, or is the north side of the casing. The place on the probe-cord that corresponds with this TOC point is marked and an engineer's tape is used to measure the distance between the probe end and marking on the cord. This measurement is then recorded on the liquid level data sheet as depth to water (DTW).

When using the interface probe to gauge liquid levels, clamping it to the metal stovepipe or another metal object nearby first grounds the probe. When no ground is available, reproducible measurements can be obtained by clipping the ground lead to the handle of the interface probe case. After grounding the probe, the top of the well casing is fitted with a light filter to insure that sunlight does not interfere with the operation of the probe's optical mechanisms. The probe tip is then lowered into the well and submerged in the groundwater. An oscillating (beeping) tone indicates that the probe is in water. The probe is slowly raised until either the oscillating tone ceases or becomes a solid tone. In either case, this is the depth-to-groundwater (DTW) measurement. The solid tone indicates that floating hydrocarbons are present on top of the groundwater. To determine the thickness of the floating hydrocarbons, the probe is slowly raised until the solid tone ceases. This is the depth-to-floating hydrocarbon (DTFH) measurement. The process of lowering and raising the probe must be repeated several times to insure accurate measurements. DTW and DTFH measurements are recorded in hundredths of feet on the liquid level data sheet. When floating hydrocarbons are found in a well, a bottom-loading product bailer must be lowered partially through the water/liquid hydrocarbon interface to confirm the thickness of floating hydrocarbons on the water surface. This measurement is recorded on the data sheet as liquid hydrocarbon thickness (PT).

In order to avoid cross contamination of wells during the liquid level gauging process, wells are gauged in a clean to dirty order (where this information is available). In addition, any gauging equipment is cleaned with TSP and water and thoroughly rinsed with deionized water before daily use, before gauging another well on a site, and at the completion of daily use.



SOP-10 - SAMPLE LABELING & CHAIN-OF-CUSTODY

To ensure correct analysis and integrity of any sample, correct sample labeling and the accompaniment of a chain-of-custody (COC) form with all samples from the field to the designated analytic laboratory is mandatory. The label of a sample must include, at a minimum, the following items:

- Sample identification number
- Location of sample collection
- Date and time of sample collection
- Name of sampler
- Analysis required

Once this data has been put on the sample container, it must be transferred to the COC. A COC accompanies every shipment of samples and establishes the documentation necessary to trace sample possession, as well as evidence of collection, shipment, laboratory receipt, analysis requested and laboratory custody until the time of disposal. The COC form must include, at a minimum, the following items:

- Sample identification number
- Location of sample collection
- Date and time of sample collection
- Analysis required
- Sample type
- Sample container type
- Preservative used, if any
- Names of all samplers
- Signatures of personnel relinquishing and receiving samples
- Laboratory name and address
- Laboratory sample number and log number (recorded by laboratory personnel)
- Company contact name and project number
- Sample condition and temperature (recorded by laboratory personnel)

Sample transfer and shipment is always accompanied by a COC. The initial preparation of the COC occurs in the office and completed in the field by the personnel collecting the samples. Each sample is assigned a unique identification number that represents the specific sampling location. The identification numbers are entered on the COC accompanied by the requested analysis, preservative used, if any, type of sample collected, and type of sample container. Any special instructions are included here.

If the field personnel deliver the samples to the laboratory, they will at that time sign the COC form and relinquish the samples. At this point, the Quality Control Coordinator, or the representative for the laboratory, will check to make sure all samples are present and note the



condition and integrity of each sample. After all samples have been documented as received by the laboratory personnel, they will sign the COC form and issue the delivering personnel a copy. The laboratory with the analytic data report should also return a copy of the signed COC form.

If the samples are delivered by courier, or other commercial carrier, the container of samples shall be sealed, and a custody tape will be applied to the container to seal it and to signal any tampering with the container. The courier will sign the COC taking ownership of the samples that the samplers have relinquished by also signing the COC. The receipt form the courier will be attached to the COC copy retained by the relinquishing personnel and serve as an extension of the COC.

Any changes to a COC must be initialed and copies of the revised COC must be distributed to all appropriate personnel.



ATTACHMENT 2

 $iMac\text{-}HD: Users: Shared: TCG: A\text{-}PROJECTS: W.E.\ Lyons: 055101: Report: 055101(TR). doc$

Alameda County Public Works Agency - Water Resources Well Permit

PUBLIC	399 Elmhurst Street Hayward, CA 94544-13 Telephone: (510)670-6633 Fax:(395		
Application Approved Permits Issued:	l on: 12/01/2005 By jamesy W2005-1149	Receipt Number: WR2005-2221 Permits Valid from 12/06/2005 to 12/06/2005		
Application Id: Site Location:	1133287258054	City of Project Site:Oakland		
Project Start Date:	50 Hegenberger Loop, Oakland, CA 94621 12/06/2005	Completion Date:12/06/2005		
Applicant:	The Consulting Group - Sherwood Lovejoy Jr.	Phone: 650-714-4200		
Property Owner:	394 Cecilia Wy, Tiburon, CA 94920 W. E. Lyons	Phone: 510-568-4827		
Client:	50 Hegenberger Lp., Oakland, CA 94612 ** same as Property Owner **			
	Paid By	Total Due: \$200.00 Total Amount Paid: \$200.00 Y: CHECK PAID IN FULL		

Works Requesting Permits:

Borehole(s) for Investigation-Contamination Study - 3 Boreholes Driller: Precision Sampling - Lic #: 636387 - Method: other

Specifications

Permit Number	Issued Dt	Expire Dt	# Boreholes	Hole Diam	Max Depth
W2005-	12/01/2005	03/06/2006		2.00 in.	25.00 ft
1149					

Specific Work Permit Conditions

1. Backfill bore hole by tremie with cement grout or cement grout/sand mixture. Upper two-three feet replaced in kind or with compacted cuttings. All cuttings remaining or unused shall be containerized and hauled off site.

2. Boreholes shall not be left open for a period of more than 24 hours. All boreholes left open more than 24 hours will need approval from Alameda County Public Works Agency, Water Resources Section. All boreholes shall be backfilled according to permit destruction requirements and all concrete material and asphalt material shall be to Caltrans Spec or County/City Codes. No borehole(s) shall be left in a manner to act as a conduit at any time.

3. Permittee shall assume entire responsibility for all activities and uses under this permit and shall indemnify, defend and save the Alameda County Public Works Agency, its officers, agents, and employees free and harmless from any and all expense, cost, liability in connection with or resulting from the exercise of this Permit including, but not limited to, properly damage, personal injury and wrongful death.

4. Applicant shall contact James Yoo for an inspection time at 510-670-6633 at least five (5) working days prior to starting, once the permit has been approved. Confirm the scheduled date(s) at least 24 hours prior to drilling.

5. Copy of approved drilling permit must be on site at all times. Failure to present or show proof of the approved permit application on site shall result in a fine of \$500.00.

6. Permit is valid only for the purpose specified herein. No changes in construction procedures, as described on this permit application. Boreholes shall not be converted to monitoring wells, without a permit application process.

Work Total: \$200.00



ATTACHMENT 3

 $iMac\text{-}HD: Users: Shared: TCG: A\text{-}PROJECTS: W.E.\ Lyons: 055101: Report: 055101(TR). doc$

ANALYTICAL REPORT

Job Number: 720-869-1

Job Description: WE LYONS

For:

TCG (The Consulting Group) 394 Cecilia Way Tiburon, CA 94920-2105

Attention: Mr. Woody Lovejoy

Servider Sidhe

Surinder Sidhu Project Manager I ssidhu@stl-inc.com 12/23/2005

METHOD SUMMARY

Client: TCG (The Consulting Group)

on	Lab Location	Method	Preparation Method
Solid			
ganic Compounds by GC/MS	STL-SF	SW846 8260	ЭВ
Purge and Trap for Solids	STL-SF		SW846 5030B
Purge-and-Trap for Aqueous Samples/High	STL-SF		SW846 5030B
Water			
ganic Compounds by GC/MS	STL-SF	SW846 8260)B
Purge-and-Trap	STL-SF		SW846 5030B
nated Organics using GC/FID -Modified (Diesel anics)	STL-SF	SW846 8015	5B
Separatory Funnel Liquid-Liquid Extraction	STL-SF		SW846 3510C
Silica Gel Cleanup	STL-SF		SW846 3630C
	Solid ganic Compounds by GC/MS Purge and Trap for Solids Purge-and-Trap for Aqueous Samples/High Water ganic Compounds by GC/MS Purge-and-Trap nated Organics using GC/FID -Modified (Diesel anics) Separatory Funnel Liquid-Liquid Extraction	Solid ganic Compounds by GC/MS STL-SF Purge and Trap for Solids STL-SF Purge-and-Trap for Aqueous Samples/High STL-SF Water Stl-SF ganic Compounds by GC/MS STL-SF purge-and-Trap STL-SF purge-and-Trap STL-SF nated Organics using GC/FID -Modified (Diesel STL-SF STL-SF anics) Separatory Funnel Liquid-Liquid Extraction STL-SF	Solid ganic Compounds by GC/MS STL-SF SW846 8260 Purge and Trap for Solids STL-SF SW846 8260 Purge-and-Trap for Aqueous Samples/High STL-SF STL-SF Water STL-SF SW846 8260 ganic Compounds by GC/MS STL-SF SW846 8260 Purge-and-Trap STL-SF SW846 8019 mated Organics using GC/FID -Modified (Diesel STL-SF SW846 8019 anics) Separatory Funnel Liquid-Liquid Extraction STL-SF SW846 8019

LAB REFERENCES:

STL-SF = STL-San Francisco

METHOD REFERENCES:

SW846 - "Test Methods For Evaluating Solid Waste, Physical/Chemical Methods", Third Edition, November 1986 And Its Updates.

SAMPLE SUMMARY

Client: TCG (The Consulting Group)

Lab Sample ID	Client Sample ID	Client Matrix	Date/Time Sampled	Date/Time Received
720-869-1	B-1-5	Solid	12/06/2005 0000	12/07/2005 1900
720-869-2	B-1-13	Solid	12/06/2005 0000	12/07/2005 1900
720-869-3	B-1-15.5	Solid	12/06/2005 0000	12/07/2005 1900
720-869-4	B-2-2.5	Solid	12/06/2005 0000	12/07/2005 1900
720-869-5	B-2-8.5	Solid	12/06/2005 0000	12/07/2005 1900
720-869-6	B-2-12	Solid	12/06/2005 0000	12/07/2005 1900
720-869-7	B-3-3.5	Solid	12/06/2005 0000	12/07/2005 1900
720-869-8	B-3-7.5	Solid	12/06/2005 0000	12/07/2005 1900
720-869-9	B-3-10	Solid	12/06/2005 0000	12/07/2005 1900
720-869-10	B-3-13	Solid	12/06/2005 0000	12/07/2005 1900
720-869-11	B1-W	Water	12/06/2005 0000	12/07/2005 1900
720-869-12	B2-W	Water	12/06/2005 0000	12/07/2005 1900
720-869-13	B3-W	Water	12/06/2005 0000	12/07/2005 1900

Job Number: 720-869-1

Client: TCG (The Consulting Group)

Client Sample ID:	B-1-5			
Lab Sample ID:	720-869-1			Date Sampled: 12/06/2005 0000
Client Matrix:	Solid			Date Received: 12/07/2005 1900
	8260E	Volatile Orga	anic Compounds by	GC/MS
Method: Preparation: Dilution: Date Analyzed: Date Prepared:	8260B 5030B 1.0 12/13/2005 2301 12/13/2005 2301	Analysi	s Batch: 720-3029	Instrument ID: Saturn 2100 Lab File ID: d:\data\200512\121305\720- Initial Weight/Volume: 5.39 g Final Weight/Volume: 10 mL
Analyte	DryWt	Corrected: N	Result (ug/Kg)	Qualifier RL
Benzene			ND	4.6
Ethylbenzene			ND	4.6
Toluene			ND	4.6
MTBE			ND	4.6
Xylenes, Total			17	9.3
Gasoline Range O	rganics (GRO)-C5-C12	2	1300	930
Surrogate			%Rec	Acceptance Limits
Toluene-d8			95	70 - 130
1,2-Dichloroethane	e-d4		99	60 - 140

Client: TCG (The Consulting Group)

Job Number: 720-869-1

Client Sample ID	: B-1-13			
Lab Sample ID:	720-869-2			Date Sampled: 12/06/2005 0000
Client Matrix:	Solid			Date Received: 12/07/2005 1900
	8260	B Volatile Orga	anic Compounds by	GC/MS
Method: Preparation: Dilution: Date Analyzed: Date Prepared:	8260B 5030B 1.0 12/13/2005 2328 12/13/2005 2328	Analysi	s Batch: 720-3029	Instrument ID: Saturn 2100 Lab File ID: d:\data\200512\121305\720- Initial Weight/Volume: 5.34 g Final Weight/Volume: 10 mL
Analyte	DryW	t Corrected: N	Result (ug/Kg)	Qualifier RL
Benzene			ND	4.7
Ethylbenzene			ND	4.7
Toluene			ND	4.7
MTBE			8.1	4.7
Xylenes, Total			ND	9.4
Gasoline Range O	rganics (GRO)-C5-C1	2	ND	940
Surrogate			%Rec	Acceptance Limits
Toluene-d8			96	70 - 130
1,2-Dichloroethan	e-d4		97	60 - 140

Client: TCG (The Consulting Group)

Job Number: 720-869-1

Client Sample ID:	B-1-15.5			
Lab Sample ID: Client Matrix:	720-869-3 Solid			Date Sampled:12/06/20050000Date Received:12/07/20051900
	8260E	Volatile Orga	nic Compounds by	GC/MS
Method: Preparation: Dilution: Date Analyzed: Date Prepared:	8260B 5030B 1.0 12/13/2005 0915 12/13/2005 0915	Analysi	s Batch: 720-3029	Instrument ID: Saturn 2100 Lab File ID: d:\data\200512\121305\` Initial Weight/Volume: 5.02 g Final Weight/Volume: 10 mL
Analyte	DryWt	Corrected: N	Result (ug/Kg)	Qualifier RL
Benzene			ND	5.0
Ethylbenzene			ND	5.0
Toluene			ND	5.0
MTBE			ND	5.0
Xylenes, Total			ND	10
Gasoline Range O	rganics (GRO)-C5-C12	2	ND	1000
Surrogate			%Rec	Acceptance Limits
Toluene-d8			94	70 - 130

Job Number: 720-869-1

Client: TCG (The Consulting Group)

Client Sample ID:	B-2-2.5			
Lab Sample ID:	720-869-4			Date Sampled: 12/06/2005 0000
Client Matrix:	Solid			Date Received: 12/07/2005 1900
	8260)B Volatile Orga	anic Compounds by	GC/MS
Method:	8260B	Analysi	s Batch: 720-3029	Instrument ID: Saturn 2100
Preparation:	5030B			Lab File ID: d:\data\200512\121305\720-
Dilution:	1.0			Initial Weight/Volume: 5.85 g
Date Analyzed:	12/13/2005 2354			Final Weight/Volume: 10 mL
Date Prepared:	12/13/2005 2354			
Analyte	Dpd	Vt Corrected: N	Result (ug/Kg)	Qualifier RL
Benzene	Diyv	VI Conecieu. N	ND	4.3
Ethylbenzene			ND	4.3
Toluene			ND	4.3
MTBE			ND	4.3
Xylenes, Total			ND	8.5
	rganics (GRO)-C5-C	12	ND	850
			%Rec	Acceptance Limits
Surrogate				
Surrogate Toluene-d8			80	70 - 130

Client: TCG (The Consulting Group)

Method:

Dilution:

Analyte

Benzene

Toluene

MTBE

Job Number: 720-869-1 **Client Sample ID:** B-2-8.5 Lab Sample ID: 720-869-5 Date Sampled: 12/06/2005 0000 Client Matrix: Solid Date Received: 12/07/2005 1900 8260B Volatile Organic Compounds by GC/MS Analysis Batch: 720-3029 8260B Instrument ID: Saturn 2100 5030B d:\data\200512\121305\720-Preparation: Lab File ID: 1.0 Initial Weight/Volume: 5.80 g Date Analyzed: 12/14/2005 0020 Final Weight/Volume: 10 mL Date Prepared: 12/14/2005 0020 DryWt Corrected: N Result (ug/Kg) Qualifier RL 4.3 ND Ethylbenzene ND 4.3 ND 4.3 ND 4.3 Xylenes, Total ND 8.6 860

Gasoline Range Organics (GRO)-C5-C12 1200 %Rec Surrogate Acceptance Limits Toluene-d8 83 70 - 130 1,2-Dichloroethane-d4 60 - 140 91

Job Number: 720-869-1

Client: TCG (The Consulting Group)

1.0

Client Sample ID:

Lab Sample ID:

Client Matrix:

Method:

Dilution:

Preparation:

Date Analyzed:

Date Prepared:

B-2-12 Date Sampled: 12/06/2005 0000 720-869-6 Solid Date Received: 12/07/2005 1900 8260B Volatile Organic Compounds by GC/MS 8260B Analysis Batch: 720-3029 Instrument ID: Saturn 2100 5030B Lab File ID: d:\data\200512\121305\720-Initial Weight/Volume: 5.50 g 12/14/2005 0046 Final Weight/Volume: 10 mL 12/14/2005 0046

Analyte D	ryWt Corrected: N	Result (ug/Kg)	Qualifier	RL
Benzene		ND		4.5
Ethylbenzene		ND		4.5
Toluene		ND		4.5
MTBE		ND		4.5
Xylenes, Total		ND		9.1
Gasoline Range Organics (GRO)-C5	-C12	2600		910
Surrogate		%Rec		Acceptance Limits
Toluene-d8		90		70 - 130
1,2-Dichloroethane-d4		88		60 - 140

Client: TCG (The Consulting Group)

Client Sample ID:	B-3-3.5					
Lab Sample ID: Client Matrix:	720-869-7 Solid				Date Sampled: Date Received:	12/06/2005 0000 12/07/2005 1900
	8260)B Volatile Orga	anic Compounds by	GC/MS		
Method: Preparation: Dilution: Date Analyzed: Date Prepared:	8260B 5030B 1.0 12/14/2005 0112 12/14/2005 0112	Analysi	s Batch: 720-3029			-
Analyte	DryV	Vt Corrected: N	Result (ug/Kg)	Qualifie	er	RL
Benzene			ND			4.4
Ethylbenzene			ND			4.4
Toluene			ND			4.4
MTBE			ND			4.4
Xylenes, Total			24			8.9
Gasoline Range Or	rganics (GRO)-C5-C	12	5300			890
Surrogate			%Rec		Accept	ance Limits
Toluene-d8			87		70 - 1	30
1,2-Dichloroethane	e-d4		90		60 - 1	40

Client: TCG (The Consulting Group)

Client Sample ID): B-3-7.5		
Lab Sample ID:	720-869-8		Date Sampled: 12/06/2005 0000
Client Matrix:	Solid		Date Received: 12/07/2005 1900
	8260B V	olatile Organic Compounds by G	GC/MS
Method:	8260B	Analysis Batch: 720-3275	Instrument ID: Varian 3900E
Preparation:	5030B-Medium	Prep Batch: 720-3458	Lab File ID: c:\varianws\data\200512\12
Dilution:	200		Initial Weight/Volume: 5.59 g
Date Analyzed:	12/17/2005 1622		Final Weight/Volume: 10 mL
Date Prepared:	12/15/2005 1739		
Analyte	DrvWt C	orrected: N Result (ug/Kg)	Qualifier RL
Benzene	,	ND	890
Ethylbenzene		8300	890
Toluene		ND	890
MTBE		ND	890
Xylenes, Total		ND	1800
Gasoline Range C	Organics (GRO)-C5-C12	690000	180000
Surrogate		%Rec	Acceptance Limits
Toluene-d8		99	70 - 130
1,2-Dichloroethar	no. d4	100	60 - 140

Job Number: 720-869-1

Client Sample ID:	B-3-10			
Lab Sample ID:	720-869-9			Date Sampled: 12/06/2005 0000
Client Matrix:	Solid			Date Received: 12/07/2005 1900
	8260E	Volatile Organ	ic Compounds by	GC/MS
Method:	8260B	Analysis	Batch: 720-3029	Instrument ID: Saturn 2100
Preparation:	5030B			Lab File ID: d:\data\200512\121305\720-
Dilution:	1.0			Initial Weight/Volume: 5.32 g
Date Analyzed:	12/14/2005 0139			Final Weight/Volume: 10 mL
Date Prepared:	12/14/2005 0139			
Analyte	DryWt	Corrected: N	Result (ug/Kg)	Qualifier RL
Benzene			ND	4.7
Ethylbenzene			38	4.7
Toluene			ND	4.7
MTBE			ND	4.7
Xylenes, Total			ND	9.4
Gasoline Range O	rganics (GRO)-C5-C12	2	3100	940
			%Rec	Acceptance Limits
Surrogate			/01/00	
Surrogate Toluene-d8			96	70 - 130

Client: TCG (The Consulting Group)

Client Sample ID	: B-3-13			
Lab Sample ID: Client Matrix:	720-869-10 Solid			Date Sampled:12/06/20050000Date Received:12/07/20051900
	8260B	Volatile Orga	nic Compounds by	GC/MS
Method: Preparation: Dilution: Date Analyzed: Date Prepared:	8260B 5030B 1.0 12/14/2005 0205 12/14/2005 0205	Analysi	s Batch: 720-3029	Instrument ID: Saturn 2100 Lab File ID: d:\data\200512\121305\720 Initial Weight/Volume: 5.75 g Final Weight/Volume: 10 mL
Analyte	DryWt	Corrected: N	Result (ug/Kg)	Qualifier RL
Benzene			ND	4.3
Ethylbenzene			14	4.3
Toluene			ND	4.3
MTBE			ND	4.3
Xylenes, Total			ND	8.7
Gasoline Range O	rganics (GRO)-C5-C12		2900	870
Surrogate			%Rec	Acceptance Limits
Toluene-d8			88	70 - 130
1,2-Dichloroethan			85	60 - 140

Job Number: 720-869-1

Client Sample ID	: B1-W		
Lab Sample ID:	720-869-11		Date Sampled: 12/06/2005 0000
Client Matrix:	Water		Date Received: 12/07/2005 1900
	8260B Vo	platile Organic Compounds by	GC/MS
Method:	8260B	Analysis Batch: 720-3202	Instrument ID: Varian 3900C
Preparation:	5030B		Lab File ID:c:\saturnws\data\200512\12
Dilution:	1.0		Initial Weight/Volume:
Date Analyzed:	12/15/2005 1116		Final Weight/Volume: 10 mL
Date Prepared:	12/15/2005 1116		
Analyte		Result (ug/L)	Qualifier RL
Benzene		ND	0.50
Ethylbenzene		ND	0.50
Toluene		ND	0.50
MTBE		2.7	0.50
Xylenes, Total		1.1	1.0
Gasoline Range O	organics (GRO)-C5-C12	95	50
Surrogate		%Rec	Acceptance Limits
Toluene-d8		105	77 - 121
1,2-Dichloroethan	e-d4	111	73 - 130

Job Number: 720-869-1

Client Sample ID	: B2-W		
Lab Sample ID:	720-869-12		Date Sampled: 12/06/2005 0000
Client Matrix:	Water		Date Received: 12/07/2005 1900
	8260B Vo	latile Organic Compounds by	GC/MS
Method: Preparation: Dilution: Date Analyzed: Date Prepared:	8260B 5030B 1.0 12/15/2005 1144 12/15/2005 1144	Analysis Batch: 720-3202	Instrument ID: Varian 3900C Lab File ID: c:\saturnws\data\200512\12 Initial Weight/Volume: Final Weight/Volume: 10 mL
Analyte		Result (ug/L)	Qualifier RL
Benzene		ND	0.50
Ethylbenzene		ND	0.50
Toluene		ND	0.50
MTBE		2.3	0.50
Xylenes, Total		ND	1.0
Gasoline Range C	Organics (GRO)-C5-C12	53	50
Surrogate		%Rec	Acceptance Limits
Toluene-d8		104	77 - 121
1,2-Dichloroethan	e-d4	118	73 - 130

Job Number: 720-869-1

Client Sample ID	: B3-W		
Lab Sample ID:	720-869-13		Date Sampled: 12/06/2005 0000
Client Matrix:	Water		Date Received: 12/07/2005 1900
	8260B Vo	platile Organic Compounds by	GC/MS
Method: Preparation: Dilution: Date Analyzed: Date Prepared:	8260B 5030B 1.0 12/15/2005 1212 12/15/2005 1212	Analysis Batch: 720-3202	Instrument ID: Varian 3900C Lab File ID: c:\saturnws\data\200512\12 Initial Weight/Volume: Final Weight/Volume: 10 mL
Analyte		Result (ug/L)	Qualifier RL
Benzene		1.4	0.50
Ethylbenzene		3.4	0.50
Toluene		ND	0.50
MTBE		ND	0.50
Xylenes, Total		1.0	1.0
Gasoline Range C	Organics (GRO)-C5-C12	350	50
Surrogate		%Rec	Acceptance Limits
Toluene-d8		106	77 - 121
1,2-Dichloroethan	ie-d4	113	73 - 130

DATA REPORTING QUALIFIERS

Lab Section

Qualifier

Description

Job Number: 720-869-1

Client: TCG (The Consulting Group)

QC Association Summary

Lab Sample ID	Client Sample ID	Client Matrix	Method	Prep Batch
GC/MS VOA				
Analysis Batch:720-3	3029			
LCS 720-3029/15	Lab Control Spike	Solid	8260B	
LCSD 720-3029/14	Lab Control Spike Duplicate	Solid	8260B	
MB 720-3029/16	Method Blank	Solid	8260B	
720-869-1	B-1-5	Solid	8260B	
720-869-2	B-1-13	Solid	8260B	
720-869-3	B-1-15.5	Solid	8260B	
720-869-3MS	Matrix Spike	Solid	8260B	
720-869-3MSD	Matrix Spike Duplicate	Solid	8260B	
720-869-4	B-2-2.5	Solid	8260B	
720-869-5	B-2-8.5	Solid	8260B	
720-869-6	B-2-12	Solid	8260B	
720-869-7	B-3-3.5	Solid	8260B	
720-869-9	B-3-10	Solid	8260B	
720-869-10	B-3-13	Solid	8260B	
Analysis Batch:720-3	3202			
LCS 720-3202/2	Lab Control Spike	Water	8260B	
LCSD 720-3202/1	Lab Control Spike Duplicate	Water	8260B	
MB 720-3202/3	Method Blank	Water	8260B	
720-869-11	B1-W	Water	8260B	
720-869-12	B2-W	Water	8260B	
720-869-13	B3-W	Water	8260B	
Prep Batch: 720-345	8			
LCS 720-3458/1-A	Lab Control Spike	Solid	5030B	
LCSD 720-3458/2-A	Lab Control Spike Duplicate	Solid	5030B	
MB 720-3458/3-A	Method Blank	Solid	5030B	
720-869-8	B-3-7.5	Solid	5030B	
Analysis Batch:720-3	3275			
LCS 720-3458/1-A	Lab Control Spike	Solid	8260B	720-3458
LCSD 720-3458/2-A	Lab Control Spike Duplicate	Solid	8260B	720-3458
MB 720-3458/3-A	Method Blank	Solid	8260B	720-3458
720-869-8	B-3-7.5	Solid	8260B	720-3458

Client: TCG (The Consulting Group)

Job Number: 720-869-1

QC Association Summary

Lab Sample ID	Client Sample ID	Client Matrix	Method	Prep Batch
GC Semi VOA				
Prep Batch: 720-3035				
LCS 720-3035/2-B	Lab Control Spike	Water	3510C	
LCSD 720-3035/3-B	Lab Control Spike Duplicate	Water	3510C	
MB 720-3035/1-B	Method Blank	Water	3510C	
720-869-11	B1-W	Water	3510C	
720-869-12	B2-W	Water	3510C	
720-869-13	B3-W	Water	3510C	
Analysis Batch:720-3	081			
LCS 720-3035/2-B	Lab Control Spike	Water	8015B	720-3035
LCSD 720-3035/3-B	Lab Control Spike Duplicate	Water	8015B	720-3035
MB 720-3035/1-B	Method Blank	Water	8015B	720-3035
720-869-11	B1-W	Water	8015B	720-3035
720-869-12	B2-W	Water	8015B	720-3035
720-869-13	B3-W	Water	8015B	720-3035

Page 23 of 32

Client: TCG (The Consulting Group)

Method Blank - Batch: 720-3029

Lab Sample ID: MB 720-3029/16

1.0

Date Analyzed: 12/13/2005 2018 Date Prepared: 12/13/2005 2018

Client Matrix: Solid

Dilution:

Method: 826	0B
Preparation:	5030B

Instrument ID: Saturn 2100 Lab File ID: d:\data\200512\121305\mb-Initial Weight/Volume: 5.34 g Final Weight/Volume: 10 mL

Analyte	Result	Qual	RL
Benzene	ND		4.7
Ethylbenzene	ND		4.7
Toluene	ND		4.7
MTBE	ND		4.7
Xylenes, Total	ND		9.4
Gasoline Range Organics (GRO)-C5-C12	ND		940
Surrogate	% Rec	Ace	ceptance Limits
Toluene-d8	92		70 - 130
1,2-Dichloroethane-d4	83		60 - 140

Analysis Batch: 720-3029

Prep Batch: N/A

Units: ug/Kg

Quality Control Results

Quality Control Results

Client: TCG (The Consulting Group)

Job Number: 720-869-1

Laboratory Co Laboratory Co	ntrol/ ntrol Duplicate Recover	Method: 8260B Preparation: 5030B	
Client Matrix: Dilution:	ID: LCS 720-3029/15 Solid 1.0 12/13/2005 1926 12/13/2005 1926	Analysis Batch: 720-3029 Prep Batch: N/A Units: ug/Kg	Instrument ID: Saturn 2100 Lab File ID: d:\data\200512\121305\ls-s Initial Weight/Volume: 5.23 g Final Weight/Volume: 10 mL
LCSD Lab Sample Client Matrix: Dilution: Date Analyzed: Date Prepared:	e ID: LCSD 720-3029/14 Solid 1.0 12/13/2005 1952 12/13/2005 1952	Analysis Batch: 720-3029 Prep Batch: N/A Units:ug/Kg	Instrument ID: Saturn 2100 Lab File ID: d:\data\200512\121305\ld-so Initial Weight/Volume: 5.39 g Final Weight/Volume: 10 mL
		% Rec.	

Analyte	LCS	LCSD	Limit	RPD	RPD Limit LCS Qual LCSD Qual
Benzene	93	93	69 - 129	3	20
Toluene	95	95	70 - 130	2	20
МТВЕ	106	93	65 - 165	16	20
Surrogate		LCS % Rec	LCSD %	Rec	Acceptance Limits
Toluene-d8		92	97		70 - 130
1,2-Dichloroethane-d4		88	79		60 - 140

Calculations are performed before rounding to avoid round-off errors in calculated results.

Client: TCG (The Consulting Group)

Matrix Spike/ Matrix Spike Duplicate Recovery Report - Batch: 720-3029

Quality Control Results

Job Number: 720-869-1

Method: 8260B Preparation: 5030B

MS Lab Sample ID: Client Matrix: Dilution: Date Analyzed: Date Prepared:	720-869-3 Solid 1.0 12/13/2005 0941 12/13/2005 0941	Analysis Batch: 720-3029 Prep Batch: N/A	Instrument ID: Saturn 2100 Lab File ID: d:\data\200512\121305\72 Initial Weight/Volume: 5.05 g Final Weight/Volume: 10 mL
MSD Lab Sample ID Client Matrix: Dilution: Date Analyzed: Date Prepared:	: 720-869-3 Solid 1.0 12/13/2005 1008 12/13/2005 1008	Analysis Batch: 720-3029 Prep Batch: N/A	Instrument ID: Saturn 2100 Lab File ID: d:\data\200512\121305\720 Initial Weight/Volume: 5.75 g Final Weight/Volume: 10 mL

	<u>%</u>	Rec.				
Analyte	MS	MSD	Limit	RPD	RPD Limit	MS Qual MSD Qual
Benzene	82	81	69 - 129	14	20	
Toluene	84	84	70 - 130	13	20	
MTBE	80	88	65 - 165	4	20	
Surrogate		MS % Rec	MSD %	% Rec	Acce	eptance Limits
Toluene-d8		95	91		70	0 - 130
1,2-Dichloroethane-d4		77	77		60	0 - 140

Page 25 of 32

Client: TCG (The Consulting Group)

Method Blank - Batch: 720-3202

Lab Sample ID:	MB 720-3202/3	Analysis Batch: 720-3202
Client Matrix:	Water	Prep Batch: N/A
Dilution:	1.0	Units: ug/L
Date Analyzed:	12/15/2005 1006	
Date Prepared:	12/15/2005 1006	

Quality Control Results

Job Number: 720-869-1

Method: 8260B Preparation: 5030B

Instrument ID: Varian 3900C Lab File ID: c:\saturnws\data\200512\12 Initial Weight/Volume: Final Weight/Volume: 10 mL

Analyte	Result	Qual	RL
Benzene	ND		0.50
Ethylbenzene	ND		0.50
Toluene	ND		0.50
MTBE	ND		0.50
Xylenes, Total	ND		1.0
Gasoline Range Organics (GRO)-C5-C12	ND		50
Surrogate	% Rec	Acceptance Lim	its
Toluene-d8	107	77 - 121	
1,2-Dichloroethane-d4	111	73 - 130	

Page 26 of 32

Client: TCG (The Consulting Group)

Quality Control Results

Job Number: 720-869-1

Laboratory Co Laboratory Co	ntrol/ ntrol Duplicate Recover	y Report - Batch: 72	20-3202	Method: 8260B Preparation: 5030B
LCS Lab Sample Client Matrix: Dilution: Date Analyzed: Date Prepared:	ID: LCS 720-3202/2 Water 1.0 12/15/2005 0911 12/15/2005 0911	Analysis Batch: 720 Prep Batch: N/A Units: ug/L	0-3202	Instrument ID: Varian 3900C Lab File ID: c:\saturnws\data\200512\12 Initial Weight/Volume: Final Weight/Volume: 10 mL
LCSD Lab Sample Client Matrix: Dilution: Date Analyzed: Date Prepared:	e ID: LCSD 720-3202/1 Water 1.0 12/15/2005 0938 12/15/2005 0938	Analysis Batch: 720 Prep Batch: N/A Units:ug/L	0-3202	Instrument ID: Varian 3900C Lab File ID: c:\saturnws\data\200512\121 Initial Weight/Volume: Final Weight/Volume: 10 mL
		% Rec.		

	<u> </u>	<u>6 Rec.</u>				
Analyte	LCS	LCSD	Limit	RPD	RPD Limit LCS Qu	al LCSD Qual
Benzene	108	113	69 - 129	4	25	
Toluene	103	112	70 - 130	8	25	
MTBE	104	108	65 - 165	4	25	
Surrogate	L	CS % Rec	LCSD %	Rec	Acceptance Lin	nits
Toluene-d8	1	06	111		77 - 121	
1,2-Dichloroethane-d4	1	08	106		73 - 130	

Method: 8260B

Calculations are performed before rounding to avoid round-off errors in calculated results.

Page 27 of 32

Client: TCG (The Consulting Group)

Method Blank - Batch: 720-3458

Method: 8260B	
Preparation: 5030B	

Instrument ID: Varian 3900E Lab File ID: c:\varianws\data\200512\12 Initial Weight/Volume: 5 g Final Weight/Volume: 10 mL

Analyte	Result	Qual	RL
Benzene	ND		1000
Ethylbenzene	ND		1000
Toluene	ND		1000
MTBE	ND		1000
Xylenes, Total	ND		2000
Gasoline Range Organics (GRO)-C5-C12	ND		200000
Surrogate	% Rec	Acceptance Limits	
Toluene-d8	119	70 - 130	
1,2-Dichloroethane-d4	128	60 - 140	

Analysis Batch: 720-3275

Prep Batch: 720-3458

Units: ug/Kg

Lab Sample ID: MB 720-3458/3-A

Date Analyzed: 12/15/2005 1737 Date Prepared: 12/15/2005 1739

200

Client Matrix: Solid

Dilution:

Quality Control Results

Quality Control Results

Client: TCG (The Consulting Group)

Job Number: 720-869-1

Laboratory Control/Method: 8260BLaboratory Control Duplicate Recovery Report - Batch: 720-3458Preparation: 5030B

LCS Lab Sample I Client Matrix: Dilution: Date Analyzed: Date Prepared:	D: LCS 720-3458/1-A Solid 200 12/15/2005 1800 12/15/2005 1739	Analysis Batch: 720-3275 Prep Batch: 720-3458 Units: ug/Kg	Instrument ID: Varian 3900E Lab File ID: c:\varianws\data\200512\12 Initial Weight/Volume: 5 g Final Weight/Volume: 10 mL
LCSD Lab Sample Client Matrix: Dilution: Date Analyzed: Date Prepared:	e ID: LCSD 720-3458/2-A Solid 200 12/15/2005 1824 12/15/2005 1739	Analysis Batch: 720-3275 Prep Batch: 720-3458 Units:ug/Kg	Instrument ID: Varian 3900E Lab File ID: c:\varianws\data\200512\121 Initial Weight/Volume: 5 g Final Weight/Volume: 10 mL

	9	6 Rec.					
Analyte	LCS	LCSD	Limit	RPD	RPD Limit	LCS Qual	LCSD Qual
Benzene	129	128	69 - 129	1	20		
Toluene	127	125	70 - 130	2	20		
MTBE	135	130	65 - 165	4	20		
Surrogate	L	CS % Rec	LCSD %	Rec	Acce	otance Limits	6
Toluene-d8	1	27	125		7	0 - 130	
1,2-Dichloroethane-d4	1	36	129		6	0 - 140	

Calculations are performed before rounding to avoid round-off errors in calculated results.

LOGIN SAMPLE RECEIPT CHECK LIST

Client: TCG (The Consulting Group)

Login Number: 869

Question	T/F/NA	Comment
Radioactivity either was not measured or, if measured, is at or below background	NA	
The cooler's custody seal, if present.	NA	
The cooler or samples do not appear to have been compromised or tampered with.	True	
Samples were received on ice.	True	
Cooler Temperature is acceptable.	True	
Cooler Temperature is recorded.	True	
COC is present.	True	
COC is filled out in ink and legible.	True	
COC is filled out with all pertinent information.	True	
There are no discrepancies between the sample IDs on the containers and the COC.	True	
Samples are received within Holding Time.	True	
Sample containers have legible labels.	True	
Containers are not broken or leaking.	True	
Sample collection date/times are provided.	True	
Appropriate sample containers are used.	True	
Sample bottles are completely filled.	True	
There is sufficient vol. for all requested analyses, incl. any requested MS/MSDs	True	
VOA sample vials do not have headspace or bubble is <6mm (1/4") in diameter.	True	
If necessary, staff have been informed of any short hold time or quick TAT needs	True	
Multiphasic samples are not present	True	
Samples do not require splitting or compositing	True	



The Consulting Group Chain of Custody

394 Cecilia Way • Tiburon CA 94920-2105 Phone: 415.381.2560 • Fax: 415.981.1741 Email: tcg@tcg-international.com

Det	En.		00	44.	
Ret	e	er	ice	#.	

Date: 6 December 2005 Page 1 of 2

TCG Personnel												Analysis Request													
Project Manager: Jeanine Lovejoy											8)						R								
Sampler: Woody Lovejoy					X 8260B	60B	ther	TEX		GC/MS (VOCs) 0 624		Ę	608	8310	(1)	I RCRA		0	inity	40° E		SG			
Client Information					021 🛛 82608	□ 8260B	a Gel	8 🗆 8	SU	MS (MS		etroler	81 []		17470	IFT D		Hexavalent Chromium pH (24h hold time forH ₂ O)	Alkalinity	D SO4 D NO5 I		H-ho		5	
Client: WE Lyons 50 Hegenberger, Oakland					8015/8021 BTEX	atics 021	Silic	SG.	arbo 021	2 CC	25 25	D Pe	A 80	8270	010	<u>d</u> r	0	ime	D S	1 SO	268	E .		iner	
fele:		Proje	ct Manag	ger: Gary L	yons	- 0 8015/8	Aromatics	Not N	DCA	A 80	B	000	Ser	EP/	8	lis (6	g pe	(STI	old t	Cond. D D TDS	50	0/1	pue	-	onta
ax:		Cell:					PA-	015M	s 826	() EP	Orge 3260	atile: 3270	Grea 64)	EP/	p, t	Meta	۳. C	W.E.T (STLC) TCLP	vale 4h h	Spec 0 TSS	D NO2	126	RO		of C
Sample ID	Date		Time	Matrix	Pres.	TPH EPA X Gas w/	Purgeable Arc BTEX EPA - [TEPH 8015M [전 Silica Gel [전 Diesel [전 Motor Oil [] Other	Fuel Tests 82608: Cas Cas Cas ETEX Five Oxy C DCA, EDB C Ethanol	Purgeable Halocarbons (HVOCs) EPA 8021	Volatile Organics (X EPA 8260B	Semivolatiles GC/MS X EPA 8270 II 625	Oil and Grease D Petroleum (EPA 1664) X Total	Pesticides X EPA 8081 [PCBs X EPA 8082 D 60	PNAs b	CAM17 Metals (6010/7470/1)	Metals: D Lead X LUFT D Other:	25 DD	D Hexa D PH (2	1SE 1	Anions : F 🗆 Br	Arocior 1260 / 1268	TEPH-DRO and TEPH-ho, Strip		Number of Containers
3-1-5	12/6/05			S	N	X																			1
3-1-13	12/6/05			S	N	X							-					5							1.
3-1-15-5	12/6/05			S	N	X																			1
3-2-25	12/6/05			S	N	X																			1
1-2-8.5	12/6/05			S	N '	X																			1
3-2-12	12/6/05			S	N	X																			1
3-3-3.5	12/6/05			S	N	X																			1
5-3-75	12/6/05			S	N	X												-							1
Projec			Samp	le Rece	ipt		1) Relinquished by 2) Relinquished by 3) Relinquished by:												10						
Project Nam	e: WE Ly	ons		# o	f Containe	rs:		n	~	R				12	Pr	22	-	9.0					1		
Project#: 05	5101			He	ad Space:	NA	Signature Time Woody Lovejoy 12/6/05							Signature Time						Signature				Time	
PO#:				Ter	mp: 00	C		Printed Name Date						Printed Name Date							Printed Name Da				
Credit Card#				Co	nforms to r	e e e e e e e e e e e e e e e e e e e	TCG							TG-SF											.
Credit Card#	22				nionns to i	lecola.	Co	ompany		/				Company							Company				
TAT 5 C				24h Oth			1)	1) Received by							ived by	21	0			3) Received by:					
Report: Special Instruct	toutine	mment	e.				19/10/14/17							4	Ully	AAA	M	191	OC						
Global I):	4	ola	e um	rsor		Si	Signature Time							Signature Time						Signature Time				
Log Cod	е	70	1.10	in on	Hebe	2	_	18 leg							Snawn alostor 12/7/0						r				
Bill TCG			FLI				Pr	Printed NameDate							Name	-	-	Date		Printed Name Dat					te
Email TCG							_	STC-ST						0	TK	18	t		_						_
						Co	Company							Company							Company				

Date: 6	December	2005	Page	2 of 2
---------	----------	------	------	--------

TCG Per			Pag	620		and the set							/	Analys	sis Re	ques	t			a star							
Project Man	ager: Jea	anine Love	ejoy								(s	4.					RA										
Sampler: Woody Lovejoy					81015/8021 K 82608 BTEX K MTBE	8260B	ther.	hanol		NOC		Ę	608	8310	(1)	C RCRA		Ô	tinity	103							
Client Inf	ormati	on	E		1.	MTB	0 82	Gel		SE .	MS (troler	81 0		7470	E		forH ₂	Alkalinity	I SO4 🗆 NO3	1					
Client: WE Lyons 50 Hegenberger, Oakland				×280	natics 8021	Silice or Oil	EDB	Halocarbons EPA 8021	GC 62	SMS 25	Total	A 806	8270	3010	R	ŝ	hrom	Spec Cond. D / TSS D TDS	Pool	268			iners				
Tele:		Project M	anager: (Gary I	Lyons	BTE	Aroma	Moto	DCA DCA	A 80	Volatile Organics GC/MS (VOCs)	Semivolatiles GC/MS X EPA 8270 D 625	Be	EPA 808	8	letals	ad K	W.E.T (STLC) TCLP	nt Cl	Dood D		0/1			Conta		
Fax:		Cell:		_		N N	ble A	015J	s 826	s) EP			Grea	es X			5	CLP	Ivale 24h h	SS		r 126			rofC		
Sample ID	Date	Tim	e Ma	atrix	Pres.	TPH EPA	Purgeable A BTEX EPA	TEPH 8015M K Silica Gel Diesel K Motor Oil D Other:	Fuel Tests 82608: CI Gas CI BTEX CI Five Oxy CI DCA, EDB CI Ethanol	Purgeable Halocarb (HVOCs) EPA 8021	Volatile X EPA	Semivo X EPA	Oil and Grease D Petroleum (EPA 1664) D Total	Pesticides X EPA 8081 PCBs X EPA 8082 D 60	PNAs by	CAM17	Metais: C Lead K LUFT C Other:		Hexavalent Chromium PH (24h hold time forH ₂ O)	00	Anions : F 🗆 Br	Aroclar 1260 / 1268			Number of Containers		
B-3-10	6/15/05	5	S		N	×																			1		
13-3-13	6/15/05	5	S		N	×											1								1		
BI-W	6/15/0	5	w	9		X					-														5		
B2.W	6/15/05	5	u	1		×												-							6		
63.4	6/15/0	5	6	1		X												-							2		
Sec) and	6/15/05	5				1																			0		
	6/15/0	5								-						-		-			-						
	6/15/0	5						-										-		-							
	6/15/0	5								-	-		-		-	-		-			-						
	6/15/0	5			1					-				1				-		-	-						
	6/15/0	5								-	1			1		-	-	-		-	-	-	-	_			
	6/15/0	5							1		1			1	<u> </u>		-	-		-			-				
Project Info. Sample Receipt Project Name: WE Lyons # of Containers: Project#: 055101 Head Space: NA			14	1) Relinquished by: Signature Time						2) Relinquished by: I 100 Signature Time						3) Relinquished by: Signature Time											
							Woody Lovejoy 12/6/05							Printed Name Date							Drinted Nome						
PO#:				T	emp: 3	0		Printed Name Date							Printed Name Date							Printed Name Date					
Credit Card	# :			C	Conforms to	record:		TCG Company							Company						Company						
	Day		8h 24		Other:		1)	1) Received by:							2) Received by:							3) Received by:					
Report: Special Instru Global I	ctions / Co D:	Level 3 🗆	plan	e	AmBe		Si	Signature Time							Signature Time							Signature Time					
□ Log Code Liters on Bill TCG, Email TCG. Hold Composite stockpile samples as shown.				Pr	Printed Name Date							Printed Name Date						Printed Name Date									
							Co	Company							Company							Company					