

July 21, 1999

Ms. Eva Chu Alameda County Health Care Services Department of Environmental Health 1131 Harbor Bay Parkway, Suite 250 Alameda, CA 94502-6577

## Re: Former Chevron Service Station #9-7127 Interstate 580 and Grantline Road near Tracy, California

Dear Ms. Chu:

As noted in the previously sent Semi-Annual (Second Quarter) Groundwater Monitoring report for 1999, dated July 7, 1999, bio-parameters were taken at each well and this information was to be evaluated to determine the presence of intrinsic bioremediation within the hydrocarbon plume at the above noted site.

The evaluation of indicator parameters across a dissolved contaminant plume can be used in the demonstration of intrinsic bioremediation. One or more trends observed across a dissolved plume with increasing contaminant concentration would suggest the potential occurrence of intrinsic bioremediation.

With increasing BTEX concentrations, the expected trend in indicator parameter concentrations would be:

<u>Relative Decrease In:</u> Dissolved Oxygen Oxidation-Reduction Potential (ORP) Nitrate Sulfate <u>Relative Increase In:</u> Dissolved Iron (Ferrous) Alkalinity

In the attached charts, the sampled wells are presented on the X-axis from the up-gradient wells to the down-gradient wells through the contaminant plume. The resulting order of the wells is MW-4, MW-3 and MW-6 through the plume. Well MW-1 was eliminated as a indicator well in this sampling event, since the bio-parameter results were incomplete and due to separate phase hydrocarbons detected, no BBBX2deentations ever available. The

ENVERONMENTAL PROTECTION

Chevron Products Company 6001 Bollinger Canyon Road Building L, Room 1080 PO Box 6004 San Ramon, CA 94583-0904

Philip R. BriggsProject ManagerSite Assessment & RemediationPhone925 842-9136Fax925 842-8370

July 21, 1999 Ms. Eva Chu Former Chevron Service Station #9-7127 Page 2

sum of the BTEX results for each well and the indicator bio-parameter analytical results for each well are plotted on the Y-axis to create the plots on the attached charts. The plots are than evaluated by observation for apparent trends in the data.

The dissolved oxygen vs. BTEX plot shows that with high BTEX concentrations, dissolved concentrations are lower, going from well MW4 to MW-3, but there appears to be no biological activity is occurring from well MW-3 to MW-6. This indicates that **partial** intrinsic bioremediation is occurring at this site.

The QRP vs. BTEX plot indicates that ORP is decreasing with increasing BTEX values. Therefore, this trend would be a **good** indicator of the presence of intrinsic bioremediation at this site.

The nitrate vs. BTEX plot indicates that nitrate is present where BTEX concentrations are low and reduced when BTEX concentrations are elevated. This is an expected trend for nitrate in the presence of BTEX and intrinsic bioremediation. The observed nitrate trend through the BTEX plume suggests the intrinsic bioremediation is occurring in the groundwater at this site. Nitrate is a good indicator of this process.

The sulfate vs. BTEX plot indicates that sulfate is present where BTEX concentrations are low and reduced when BTEX concentrations are elevated. This is an expected trend for sulfate in the presence of BTEX and intrinsic bioremediation. The observed sulfate trend through the BTEX plume suggests that intrinsic bioremediation is occurring in the groundwater at this site. Sulfate is a **good** indicator of this process.

The alkalinity vs. BTEX plot indicates that alkalinity is increasing with decreasing BTEX values. An increase in alkalinity across a contaminant plume is a potential indicator of biologic activity. Therefore, the observed trend for alkalinity is **not** consistent with the occurrence of intrinsic bioremediation in the groundwater at this site.

The dissolved iron (ferrous) vs. BTEX plot indicates that dissolved iron increases with increasing BTEX values. This is an expected trend for dissolved iron in the presence of BTEX and intrinsic bioremediation. This trend would be a **good** indicator of the presence of intrinsic bioremediation at this site.

The plots of the indicator parameters for DO (partial), ORP, nitrate, sulfate and dissolved iron vs. total BTEX for site wells upgradient, within and downgradient of the plume indicates the presence of intrinsic bioremediation occurring in the groundwater plume associated with this site. A trend in four of the six indicator parameters is acceptable to indicate that intrinsic bioremediation is occurring at a site.

July 21, 1999 Ms. Eva Chu Former Chevron Service Station #9-7127 Page 3

The effect of the intrinsic bioremediation process will be to stabilize the contaminant plume and reduce the size of the plume as the source area concentrations are reduced.

If you have any questions or comments, call me at (925) 842-9136 or Brett Hunter at (925) 842-8695.

Sincerely, CHEVRON PRODUCTS COMPANY

Philip R. Briggs Site Assessment and Remediation Project Manager

## Enclosure

CC. Mr. John Moody RWQCB-Central Valley Region 34443 Routier Road Sacramento, CA 95827-3098

> Mr. Ardavan Onsori 29310 Union City Blvd. Union City, CA 94587

Mr. & Mrs. Joe Jess Jess Ranch Route 5, Box 704-A Tracy, CA 95376

Mr. Dave Reinsma RRM Engineering Contracting 3912 Portola Drive, Suite 8 Santa Cruz, CA 95062-5267

Ms. Bette Owen, Chevron

## #9-7127 - 5/11/99 IB Parameter Plots

Sec. .

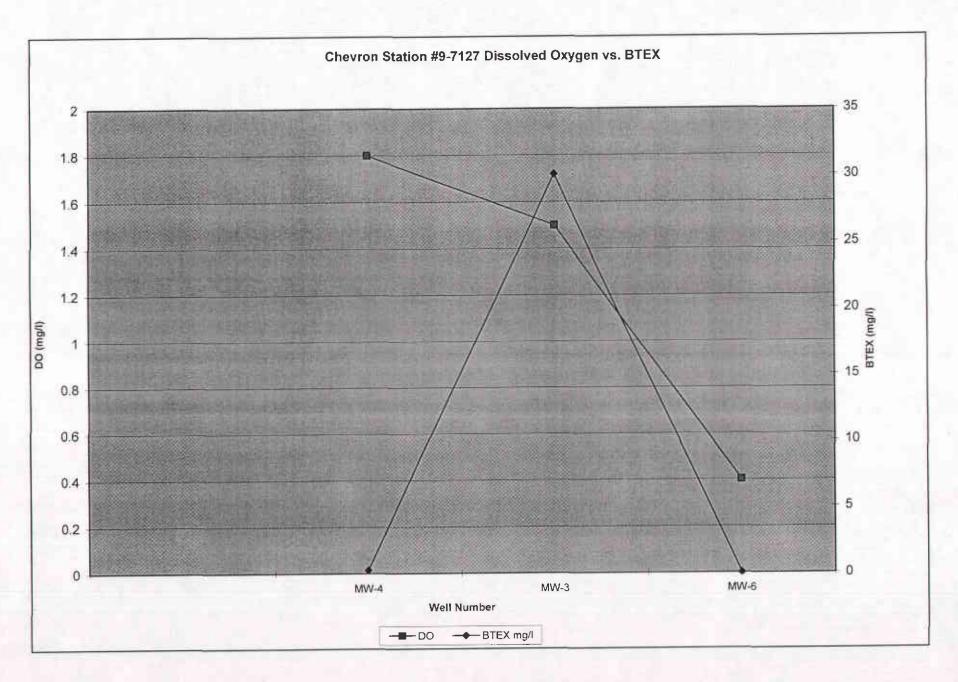
Well	Alkalinity mg/L	Ferrous Iron mg/L	Nitrate mg/L	Sulfate mg/L	B mg/L	T mg/L	E mg/L	X mg/L	BTEX mg/L	DO 1.5	ORP 26
MW-1		1.5	1.7						0.000	• • •	
MW-2	290	0.043	62	59	0.0005	0.0005	0.0005	0.0005	0.002	2.3	91
MW-3	480	1.5	1	8.8	18	7.8	0.67	3.6	30.07	1.5	-19
MW-4	430	0.027	86	64	0.26	0.0026	0.0005	0.0043	0.2674	1.8	124
MW-5	330	0.01	62	100	0.0005	0.0005	0.0005	0.0005	0.002	4.6	140
MW-6	370	0.064	52	39	0.0019	0.0005	0.0005	0.0005	0.0034	0.4	214
MW-7	300	0.14	75	86	0.0005	0.0005	0.0005	0.0005	0.002	5.2	96
MW-8	110	0.028	42	19	0.0005	0.0005	0.0005	0.0005	0.002	5.44	92

-

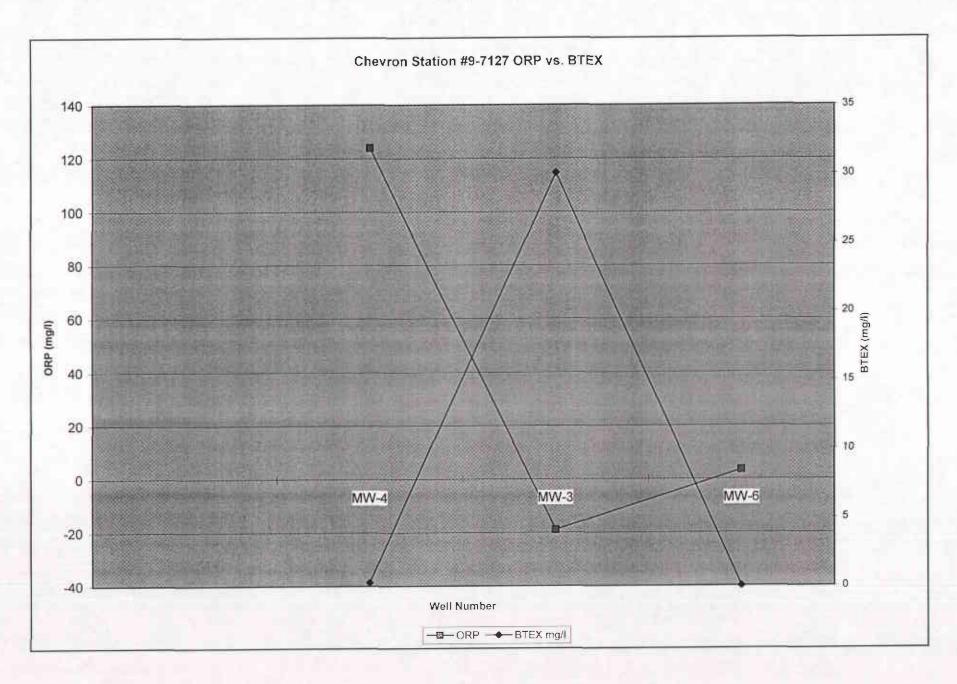
· •

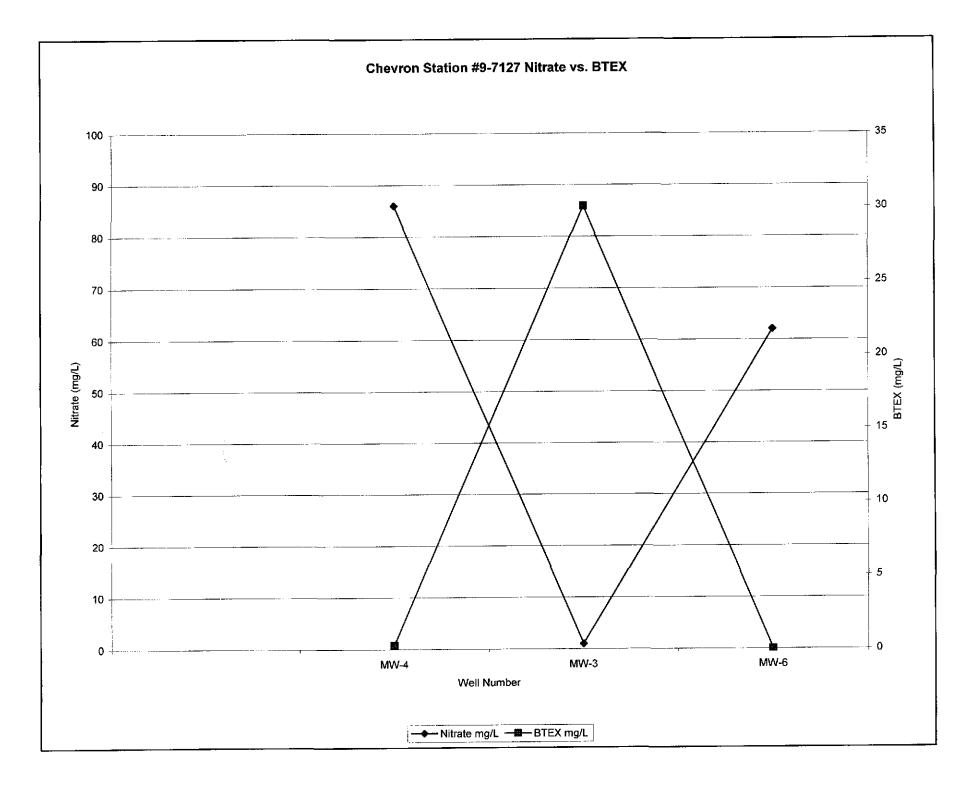
٠

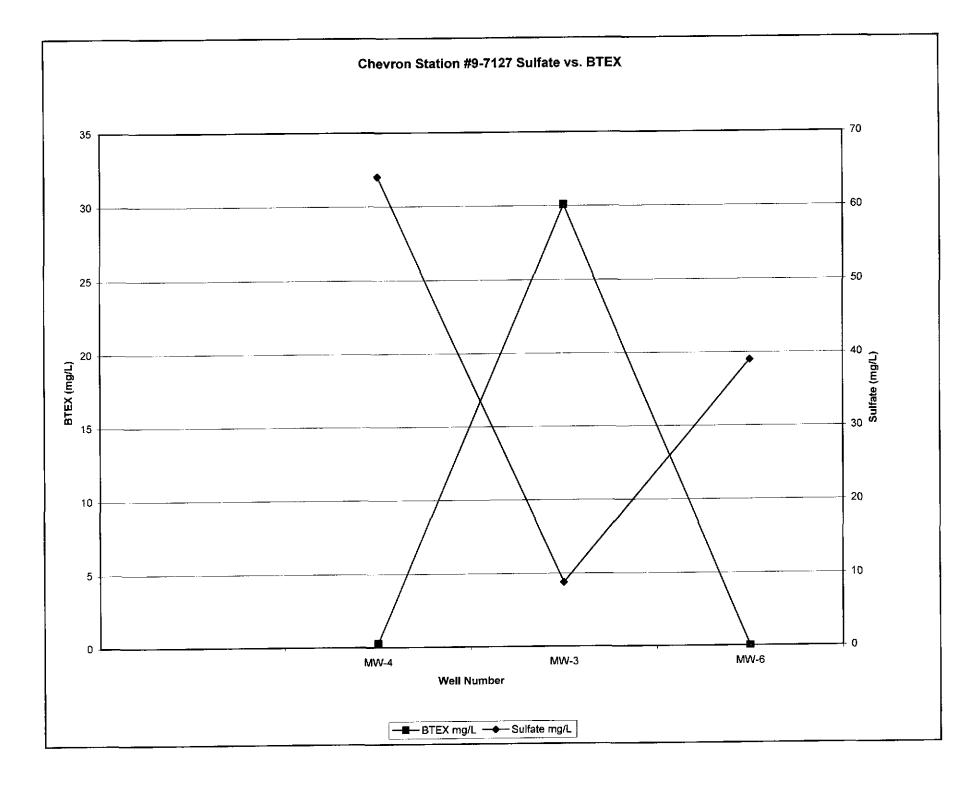
Sheet1 Chart 5



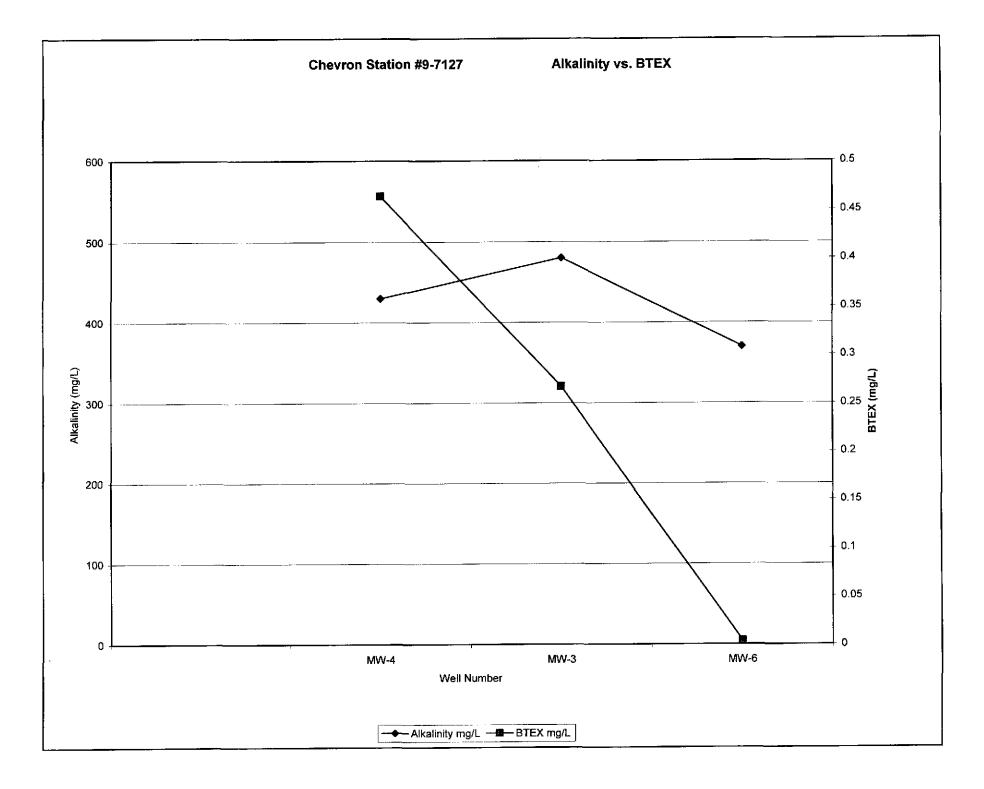
Sheet1 Chart 6

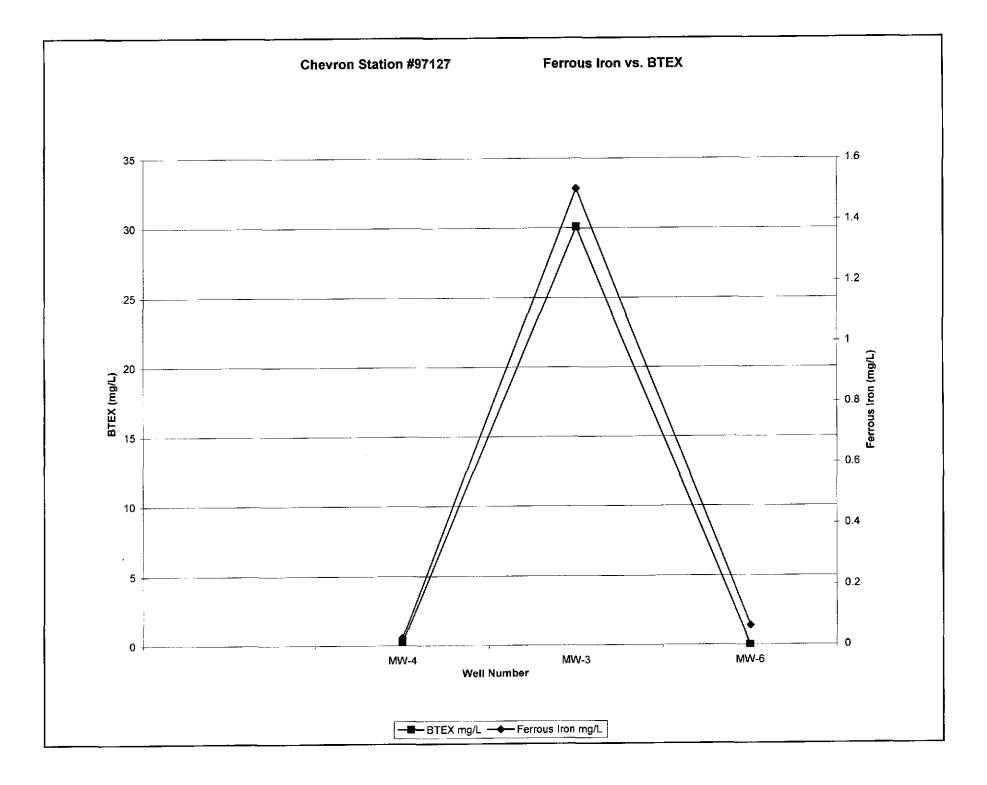






------





\_\_\_\_